GLOBAL LAND OUTLOOK WORKING PAPER

ENERGY AND LAND USE

Prepared by:

Uwe R. Fritsche (coordinating author), International Institute for Sustainability Analysis and Strategy (Darmstadt, Germany);

Göran Berndes, Chalmers University (Gothenburg, Sweden);

Annette L. Cowie, New South Wales Department of Primary Industries/University of New England (Armidale, Australia);

Virginia H. Dale and Keith L. Kline, Oak Ridge National Laboratory (Oak Ridge, Tennessee); *Francis X. Johnson*, Stockholm Environment Institute (Stockholm, Sweden & Nairobi, Keny); *Hans Langeveld*, Biomass Research (Wageningen, the Netherlands);

Navin Sharma, International Centre for Research in Agroforestry (Nairobi, Kenya); *Helen Watson*, KwaZulu-Natal University (Durban, South Africa); *Jeremy Woods*, Imperial College London (United Kingdom).

Copy editing by Margie Peters-Fawcett.

September 2017

DISCLAIMER

The designations employed and the presentation of material in this information product do not imply the expression of any opinion whatsoever on the part of the United Nations Convention to Combat Desertification (UNCCD) or the International Renewable Energy Agency (IRENA) concerning the legal or development status of any country, territory, city or area or of its authorities, or concerning the delimitation of its frontiers or boundaries. The mention of specific companies or products of manufacturers, whether or not these have been patented, does not imply that these have been endorsed or recommended by UNCCD or IRENA in preference to others of a similar nature that are not mentioned. The views expressed in this information product are those of the authors or contributors and do not necessarily reflect the views or policies of UNCCD or IRENA or their members.



United Nations Convention to Combat Desertification



© UNCCD and IRENA 2017

Unless otherwise stated, material in this publication may be freely used, shared, copied, reproduced, printed and/or stored, provided that appropriate acknowledgement is given of UNCCD and IRENA as the source and copyright holder. Material in this publication that is attributed to third parties may be subject to separate terms of use and restrictions, and appropriate permissions from these third parties may need to be secured before any use of such material.

CONTENTS

1. Introduction	05
2. Energy Technologies and Land Use	05
2.1 Brief assessment of emerging RE technologies	10
2.1.1 Bioenergy and biofuels	10
2.1.2 Hydropower	13
2.1.3 Solar energy	14
2.1.4 Wind energy	15
2.1.4.1 Onshore wind	15
2.1.4.2 Offshore wind	15
2.2 Brief assessment of non-renewable energy technologies	16
2.2.1 Coal	16
2.2.2 Gas and oil	16
2.3 Broader perspective: energy and industrial systems	17
2.3.1 The interplay of energy technologies on the systems level	17
2.3.2 Integration of RE technologies in electricity systems	19
3. Renewable Energy for Food and Water Security	19
3.1 Bioenergy, land use and food security	19
3.1.1 Traditional biomass and land use	19
3.1.2 Traditional biomass and food security	20
3.1.3 The "food versus fuel" controversy	20
3.1.4 Joint measures of sustainability: land versus nutrients	21
3.1.5 Land for bioenergy: the crucial role of yields	22
3.2 Integrating bioenergy into food and water systems	22
3.2.1 Agroforestry and land rehabilitation	25
3.2.2 Bioenergy as an opportunity to mitigate encroachment	25
3.3 Marginal and degraded land for bioenergy	25
3.4 Land-sparing approaches: substantial bioenergy potential	27
3.5 Non-biomass renewable energy and the food-land-water nexus	28
4. Land Use Planning and Management for Renewable Energy Scale-Up	29
4.1 Land use conflict and renewable energy development	29
4.2 Land use planning and renewable energy development	31
5. Land Degradation Neutrality and Sustainable Energy for All	33
6. Policies and Governance Addressing Land-Energy Links	35
6.1 Measuring success: land-energy policy indicators	35
6.2 Standards and certification for sustainable land use	35
6.3 Policy coherence as a prerequisite	38
6.4 Examples of government policy	38
6.5 Private sector initiatives	39
6.6 The role of civil society	40
7. Summary and Conclusions	40
8. References	42

LIST OF ABBREVIATIONS

AEZ	Agro-Ecological Zoning
BECCS	bioenergy with carbon capture and storage
CCS	carbon capture and storage
CO2	carbon dioxide
CSP	concentrating solar power
eq	equivalent
EU	European Union
FAO	Food and Agriculture Organization of the United Nations
GGWSSI	Great Green Wall for the Sahara and the Sahel Initiative
GHG	greenhouse gas
GLO	Global Land Outlook
GMO	genetically modified organism
ILUC	indirect land use change
IRENA	The International Renewable Energy Agency
ISO	International Organization for Standardization
LDN	land degradation neutrality
LUC	land use change
NGO	non-governmental organization
PV	photovoltaic
RE	renewable energy
RED	Renewable Energy Directive
SDG	Sustainable Development Goal(s)
SPaRC	Solar Power as a Remunerative Crop
SRC	short rotation coppice
UN	United Nations
UNCCD	United Nations Convention to Combat Desertification
U.S.	United States
W	watt
WF	water footprint

UNCCD | Global Land Outlook Working Paper | ENERGY AND LAND USE 4

MEASUREMENTS

°C degree Celsius EJ ExaJoule gram g GigaJoule GJ ha hectare square kilometer km2 kWhel kiloWatt-hour of electricity m2 square meter million hectares Mha MW MegaWatt MWel MegaWatt of electricity MWh MegaWatt-hour TWhel TeraWatt-hour of electricity W Watt

1. INTRODUCTION

This Global Land Outlook working paper is one of a series that aims to synthesize and compile knowledge, focus on the **land-energy nexus** (i.e., taking into account food and water) and provide data, contexts, and recommendations on the interaction between energy and land.¹ The **normative framework** for analysis will be the Sustainable Development Goals (SDGs).

Since the mandate of the United Nations Convention to Combat Desertification (UNCCD) is to combat global desertification and land degradation, the land "footprint" of energy supply and use, referred to in SDG 15, is of particular interest. Currently, approximately 90 percent of global energy demand is met from non-renewable energy (mainly fossil), which leaves its footprint on land through resource extraction (e.g., coal mining), conversion (e.g., refineries, power plants) and their respective infrastructure (e.g., pipelines, fuel storage, transmission lines). Similarly, the development of **renewable** energy, such as biomass, geothermal, hydro, solar and wind, has land consequences, although these differ in scope and form.

This paper identifies and compares the land impact of all terrestrial energy forms. It also focuses on the reduction of greenhouse gas (GHG) emissions from the use and supply of energy, as well as the maintenance and enhancement of terrestrial carbon sinks that are essential to mitigating climate change, as set forth in SDG 13 and the Paris Agreement of 12 December 2015. Meeting these goals will require a rapid scale up of lowcarbon, sustainable energy sources and their efficient distribution. Many of these activities have significant implications for land use, management and planning. Energy and land use are further linked to issues addressed by other SDGs, such as those that relate to biodiversity, employment, rural development, soil degradation and water, among others. These linkages are briefly discussed in this publication.

2. ENERGY TECHNOLOGIES AND LAND USE

Historically, humankind has transformed the land for herding and hunting, and cleared its forests and grasslands for agriculture, resource extraction (including fossil fuels), settlements and respective infrastructures (Ellis et al., 2013; FAO and ITPS, 2015). **A key driving force for land use is energy (Smil, 2008).** Fire has been used since prehistoric times to clear the land and prepare food, as well as used for heating and lighting. Today, gaseous, liquid and solid fuels, including electricity and heat, are key commodities in every economic sector, including domestic and commercial buildings, agriculture, industry and transport. Compared to agriculture, forestry, mining (for metals and minerals), and urban settlements, direct land use for capturing energy resources is relatively negligible, at approximately 2 percent of global land.²

With growing global energy demand (IEA, 2016), leading towards lower-quality and open-pit (surface) coal mining and gas and oil extraction, using secondary and tertiary recovery technologies (e.g., shale gas and tight oil), the land footprint of non-renewable energy sources will increase over time. In parallel, fossil fuel resources located in fragile environments (e.g., the Arctic) and highly biodiverse remote areas (e.g., rainforests) will be exploited to greater extent (Jones, Pejchar and Kiesecker, 2015; Leach, Brooks and Blyth, 2016). This will increase impacts on land, some of which may be irreversible.

As a direct consequence of the Paris Climate Agreement, which requires global **decarbonization**, renewable energy (RE) sources will continue to expand. Their direct land use effects will become more relevant, and additional infrastructure (e.g., access roads for wind farms, transmission lines for electricity) will require more land than today (Section 2.3.2). To what extent the overall land use balance will be more favorable than for non-renewable sources depends on the mix of renewables, their siting and centralized or decentralized mode of deployment (UNEP, 2016). Innovative deployment of renewables (e.g., solar roof tiles, wind integration with agriculture) can reduce land use pressures, as well as avoid landscape disturbances caused by fossil fuels and nuclear energy (Lovins, 2011).

2 Furthermore, energy prices significantly determine future land use patterns (Steinbuks and Hertel, 2013).

¹ This report applies the term "land" to represent its area (spatial) dimension, while **functional** aspects of land, such as "soil", are mentioned explicitly.

Furthermore, non-renewable energy extraction and conversion require large amounts of water, resulting in an increase in water stress (Section 2.2) that may contribute to land degradation.

The use of fossil fuels is limited by the size of the resource (including future cost and the carbon dioxide (CO₂) budget), while renewable energy is mostly restricted by land use allocation. In addition, the timeframe for land use is of fundamental importance. Renewable energy sources that are managed sustainably are able use the same land for repeated energy extraction (and/or harvesting, in the case of biomass), whereas non-renewable sources require expansion as resources are depleted (Parish et al., 2013; Trainor et al., 2016).

Prior to addressing the quantitative land footprints of energy systems, it is essential to consider the broader sustainability context of energy. The supply and use of energy is closely linked to **almost all** human activities and has implications for the majority of SDGs, as indicated in **Table 1**. Many SDGs are important drivers of land use, and as such, they have the potential to safeguard the sustainable use of land.

Table 1: Role of Sustainable Development Goals for energy supply/use as drivers for land use and safeguarding the sustainability of land use

SDG	Key wording	Driver	Safe-guard	Land relevance
1 50000079 Ax#### #	End poverty in all its forms everywhere	(✔)	(✔)	moderate
2 THEORER STATES	End hunger, achieve food security and improved nutrition and promote sustainable agriculture	✓	✓	high
3 EDECHEALTH AND INFLIGENCE	Ensure healthy lives and promote well-being for all at all ages	(✔)	(✓)	low
4 militr Falcanes	Ensure inclusive and equitable quality education and promote lifelong learning opportunities for all			
5 friatre	Achieve gender equality and empower all women and girls			moderate
6 CLEAN MEETER ANT SAMTAGE (SA	Ensure availability and sustainable management of water and sanitation for all	(✔)	(✓)	low
7 artestate san asaa iwaan	Ensure access to affordable, reliable, sustainable and modern energy for all	✓	(✓)	high
8 PEDITATIKAN FORMAL ALIVITA	Promote sustained, inclusive and sustainable economic growth, full and productive employment and decent work for all	(~)	(~)	moderate
	Build resilient infrastructure, promote inclusive and sustainable industrialization and foster innovation	(✓)		moderate
10 sequences	Reduce inequality within and among countries			

	Make cities and human settlements inclusive, safe, resilient and sustainable	✓	(∕∕)	high
12 EDMINISELE CINISIMPIDIN MORECULTION	Ensure sustainable consumption and production patterns	✓	(*)	high
13 LUMATE	Take urgent action to combat climate change and its impacts	✓	✓	high
14 UFE RECOMMATER THE SECOND	Conserve and sustainably use the oceans, seas and marine resources for sustainable development	(✔)	(✓)	low
15 LIFE (001445)	Protect, restore and promote sustainable use of terrestrial ecosystems, sustainably manage forests, combat desertification, and halt and reverse land degradation and halt biodiversity loss	✓	✓	high
16 Marce Justice Additional Institutions	Promote peaceful and inclusive societies for sustainable development, provide access to justice for all and build effective, accountable and inclusive institutions at all levels		(∕)	low
17 PRETINESHIPS FOR THE DISALS	Strengthen the means of implementation and revitalise the global partnership for sustainable development	(✓)	(✓)	moderate

Source: Based on United Nations SDG web page at www.un.org/sustainabledevelopment/news/communicationsmaterial/

Notes: **Bold text** = SDG directly related to energy, high land relevance; (\checkmark) = partially relevant.

The most relevant drivers and key safeguards identified in Table 1 should be read as follows:

- SDG 1 (end poverty) is not only a partial driver of land use (e.g., through increased investments in RE to foster rural employment and respective income); it also is a partial safeguard for sustainable land use (e.g., by actions to reduce land grabbing).
- SDG 2 (end hunger) will not only increase biomass for food, feed and RE (e.g., irrigation); it also will act as a safeguard to promote sustainable agriculture and improve the integration of renewables into agriculture (e.g., intercropping for biomass).
- SDG 3 (health) has the potential to increase (renewable) energy use and may safeguard respiratory diseases by reducing the health impact from the pollution that is associated with the combustion of fossil fuels and traditional biomass use.
- SDG 6 (water) is a partial driver in terms of wastewater treatment improvement, based on the implication that an increase in the supply of biogas will partially offset land use from other energy sources.
- SDG 7 (sustainable energy for all) and particularly Target 7.2, "by 2030, increase substantially the share of RE in the global energy mix" – is a key driver to increase the demand for renewables. Since this SDG explicitly calls for sustainable energy, it also can be considered a safeguard.

- SDG 11 (sustainable cities) is a partial driver, based on the implication to sustainable housing (using biomaterials for construction). It is also a potential safeguard if cities require sustainable biomass provision, based on procurement procedures, or in the event that there are more land-efficient city structures.
- SDG 12 (consumption and production) is a driver in terms of increasing the use of biomaterials and potentially safeguarding biomass sourcing.
- SDG 13 (on climate change) is a driver, given that biomass under certain conditions is a low GHG option for energy and materials, and is a safeguard in avoiding high-carbon options (e.g., biomass from conversion of grasslands or deforestation).
- SDG 14 (oceans and marine resources) has the potential to become a partial driver, as well as a partial safeguard, if aquatic biomass is developed for biomaterials and bioenergy supplies (e.g., macro-algae). Furthermore, it may act as a safeguard for offshore wind and ocean/ tidal energy development.
- SDG 15 (life on land) has the potential to become a partial driver (restoration of degraded land through biomass cultivation) and a safeguard (biodiversity protection, land degradation reduction).
- SDG 16 (peaceful and inclusive societies) has the potential to become a partial safeguard if institutions are accountable and take into consideration energy sustainability.

 SDG 17 (global partnerships) has the potential to become a driver in terms of the increased use of renewables (especially biomass) and sustainability safeguards (e.g., if the Global Bioenergy Partnership's sustainability indicators for biomass gain further attention).

This brief overview indicates that energy and land are deeply imbedded in the SDGs and will be affected by their implementation, suggesting that their achievement could create opportunities to address, simultaneously, the energy-land nexus by **fostering** sustainable energy **and** sustainable land use. Prior to addressing such options (Section 3 and Section 4), however, the following subsections briefly discuss the **quantitative and qualitative** relationship between energy and land. Many studies and research projects have addressed the landrelated impacts on energy systems which, increasingly, are focusing on renewable energy systems.³ Drawing from this body of knowledge, Table 2 provides a brief synthesis of the land footprint relating to these systems.⁴

			Land use intensity [m²/MWh]				
Product	Primary energ	y source	U.S. dataª)	U.S. data ^b)	EU data ^c)	UNEP ^d)	Typical®)
	Nuclear		0.1	0.1	1.0		0.1
	Natural gas		1.0	0.3	0.1	0.2	0.2
	Coal	Underground	0.6	0.2	0.2		0.2
		Surface ("open-cast")	8.2	0.2	0.4	15.0	5.0
	Renewables	Wind	1.3	1.0	0.7	0.3	1.0
Electricity		Geothermal	5.1		2.5	0.3	2.5
		Hydropower (large dams)	16.9	4.1	3.5	3.3	10
		Solar photovoltaic	15.0	0.3	8.7	13.0	10
		Solar – concentrated solar power	19.3		7.8	14.0	15
		Biomass (from crops)	810	13	450		500
	Fossil oil		0.6		0.1		0.4
	Biofuels	Corn (maize)	237		220		230
Liquid Fuel		Sugarcane (from juice)	274		239		250
		Sugarcane (residue)					0.1
		Soybean	296		479		400
		Cellulose, short rotation coppice	565		410		500
		Cellulose, residue			0.10		0.1

Table 2: Overview of land use intensity relating to a range of energy systems or electricity generation and transport fuels

Source: Own compilation. Note that data include land use for spacing and from upstream life cycles (e.g., mining). a) Trainor et al. (2016); b) Fthenakis and Kim (2009); c) IINAS (2017); d) UNEP (2016); e) own estimate for unspecified region (i.e., generic).

> 3 Note that most of the work concerns the Americas, Australia and Europe, with little coverage of Africa (mostly traditional biomass and biofuel impacts), and Asia (with increasing data being obtained for China and India).

> 4 Note that Table 2 does not cover heat, given the few studies that exist on this topic. Most of today's renewable heat is produced from combustion of wood, which has a low land footprint if it comes from forest residues or wood industry by-products (e.g., pellets). Solar heat typically comes from rooftop collectors (no land use), and geothermal is highly site-specific.

This compilation indicates that the land footprint⁵ of energy systems varies between different sources, from 0.1 to 500 square meters (m²)/Megawatt-hours (MWh) (i.e., by a factor of 5,000). Furthermore, there is variation between energy systems that use the same resource, due to local circumstances (e.g., depth of coal seams, spacing of gas and oil wells, biomass yields, dam height, solar insolation level, wind regime) and options for using co-products, especially for biomass. In general terms, **non**renewable energy types imply land footprints of 0.1-1 m²/ MWh at the exclusion of open-pit coal mining, while land use from non-biomass renewables is in the order of 1-10 m²/MWh and 100-1,000 m²/MWh for biomass (except residues and waste).

These quantitative footprints, however, should be taken into context as follows: $^{\rm 6}$

- Land use from non-renewable energy has significant soil and water implications that directly disrupt landscapes in addition to the indirect effects from infrastructure, such as pipelines.
- Non-biomass renewables typically have small direct footprints, although required spacing suggests a dispersion over large areas (e.g., wind parks) with little soil impediment. Non-intensive direct land use often allows other simultaneous uses, with grazing and even arable cropping possible under or within wind or photovoltaic (PV) farms. While severe, land use from dams is localized as flooding excludes land from other uses (except recreation/fishing) and, for instance, creates barriers to fish migration.
- Biomass systems that use dedicated feedstock generate the largest footprints, although depending on the type of biomass, cultivation and harvesting, its ultimate impact on land may be less disruptive or actually positive (Section 3.3). In the case of biomass from residues and waste, land footprints are close to zero as they are by-products. A further difference from other energy sources is that other renewable products or materials (i.e., co-products) can be obtained

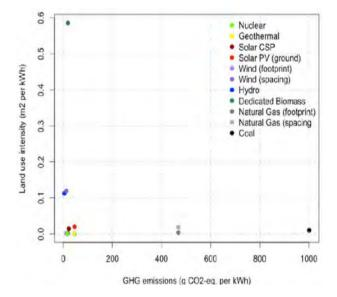
5 Land use is not only characterized by "occupied area", but also by type of impact (e.g., removal of topsoil versus land sealing); type of land (e.g., pristine natural areas, brownfields, degraded land or forests) and duration and reversibility of "occupation". Land footprints do not capture these aspects, so they are an **indicative metric**.

6 Another way to compare energy use in relation to land is power density (watt (W)/m²). Solar PV could capture 10-20 percent of incident solar energy, approximately 10-40 W/m² for European conditions and when placed on south-facing surfaces. This might be compared with energy systems such as wind (2 W/m²), again based on conditions common in Europe (MacKay, 2009). The calculation of power density, however, is more location-specific than land use intensity because it is based on the energy that can be instantaneously extracted. Thus, land use intensity is more generalized and comprehensive in a way that various land impacts can be included.

simultaneously **from the same land** when bioenergy or biofuels are produced (Corré et al., 2016). Furthermore, the effects from biomass are not long term, whereas the impact from non-renewable energy production may last for centuries to millennia (Parish et al., 2013).

Tradeoffs (and synergies) exist between land use and GHG emission reduction (Figure 1).

Figure 1: Land use versus greenhouse gas emissions of electricity systems



Source: Hernandez et al. (2016). Note that GHG emissions of biomass do not include possible indirect land use change effects (Box 1).

Section 2.1 discusses energy systems with a **low** GHG tradeoff in more detail. It also considers impacts on biodiversity where necessary.

2.1 Brief assessment of emerging RE technologies

RE provided electricity (e.g., communications, cooling, lighting), and modern cooking systems contribute to better health.⁷ Bioenergy (Souza et al., 2015) in general, and biofuels in particular (STAP, 2015), improve energy security and rural employment, as well as reduce GHG emissions. Environmental and social impacts of bioenergy and biofuels, however, are quite significant and more site-and context-specific compared to those of other energy sources.

Today, distributed RE systems (e.g., micro-hydropower, solar photovoltaics) are reliable means for rural electrification (UNCTAD, 2014), helping to achieve SDG 7 (Table 1) and the targets of UN Sustainable Energy for All.⁸ Due to technological improvements and cost reductions over the last decades - made possible by research and development efforts and policy support - RE is increasingly cost competitive and rapidly expanding, being especially attractive in remote, sparsely inhabited areas where linkages to power grids have not been established and where competing fossil fuels are costly and polluting (ACE, 2016; IRENA, 2015a).

The following subsections discuss relevant emerging RE systems⁹ with regard to land impacts.

2.1.1 Bioenergy and biofuels

Bioenergy is the oldest form of RE, with fire from wood being a key tool for survival, sustenance and cultural services since the dawn of civilization. This traditional use of biomass for cooking and heating remains a dominant energy source for more than 2.4 billion people (van Dam, 2017). Today, bioenergy supplies over half of all the renewable energy used worldwide (REN21, 2016). Modern bioenergy for electricity generation (heating with wood chips or pellets, and as liquid fuels or biogas) is increasing and will grow further (IEA, 2016).

Biomass other than from residues has the largest land footprint among energy sources (Table 2) and thus, landrelated aspects need particularly critical evaluation when taking into account the use of bioenergy in the future.¹⁰ In 1980, a U.S. study points out that:

7 Traditional biomass, using wood, charcoal and agricultural residues for cooking and heating, is inefficient and poses health risks (Lacey et al., 2017). For a discussion of land-related issues, see Section 3.1.

8 See http://www.se4all.org/

9 Geothermal energy is excluded from this paper with the exception of Table 2, due to high site specificity. Marine energy from ocean thermal, tidal range or wave systems (Uihlein, 2016), aquatic and land-based algae (Langholtz et al., 2016; Lauren et al., 2017; Walsh et al., 2016) and non-biomass renewable fuels (Tuller, 2017) are excluded due to early development.

10 Different methods of life cycle allocation result in different land use estimates (Corré et al., 2016). For wood, cascading of different uses improves overall efficiency and reduces land use (Olsson et al., 2016; Thonemann and Schumann, 2017). Note also that aside from land, water use is an important issue for biomass (Box 6). Biomass has the potential to be an energy source that has few significant environmental problems and some important environmental benefits. However, a vigorous expansion of bioenergy may still cause serious environmental damage because of poorly managed feedstock supplies. (OTA, 1980:10-11).

At that time, bioenergy and biofuels were mainly viewed as a means to increase energy security by reducing reliance on oil imports and as a tool for supporting rural development. More recently, especially following ratification of the Paris Climate Agreement and SDG 13, bioenergy is being considered more in terms of reducing GHG emissions and for fostering decarbonization. As FAO has argued, however:

Some efforts aimed at reducing GHG emissions have led to further intensification of competition for land and water resources. This is the case where countries have moved towards the production of resource-intensive bioenergy instead of choosing other available, and more sustainable, energy sources (FAO, 2017:32).

Bioenergy and biofuel, under certain conditions however, **can** significantly contribute to GHG reduction,¹¹ land rehabilitation (Section 3.3) and infrastructure and sustainable rural development (Best et al., 2008; Souza, 2015; GEF and STAP, 2015), in addition to supporting food security goals (Kline et al., 2017). However, when improperly planned and implemented, rapid large-scale expansion of bioenergy or biofuels could exacerbate emissions from land-use change (Box 1) and pose food security risks (Section 3.1). In that regard:

Recent work by FAO and other organizations has shown that there are a number of good practices that can accommodate the sustainable production of food, biobased products and bioenergy, including biofuels. They include agro-ecological zoning and complementing the production of food with bioenergy generation through sustainable agriculture intensification (FAO, 2017:36).

Agroforestry approaches (Section 3.2.1) are being implemented in several regions, particularly Africa and South Asia to grow food crops, side by side, with trees to produce liquid biofuels from oil-bearing nuts and to generate heat and electricity from wood. These approaches are sustainable, accessible and economically viable (Sharma, 2016).

11 See Creutzig (201**5**); El Takriti, Pavlenko and Searle (2017); Forsell et al. (2016); IEA Bio (2015); JRC (2015a); Strengers et al. (2016); and Valin et al. (2015). Aside from solid bioenergy and liquid biofuels, there is increasing interest in **biogas** from the anaerobic digestion of organic residues and waste. This has a high potential for reducing land use and GHG emissions as a substitute for fossil energy. Biogas may well see further global increases when SDGs 2, 6 and 12 are implemented, as these goals may encourage biogas production from manure, sewage water treatment and landfills. Biogas from residues and landfills has particular advantages in terms of land use and climate change.

Furthermore, grass production feedstocks for biogas digesters (Björnsson, Prade and Lanz, 2016) may help to **preserve grassland** that is under threat (Donnison and Fraser, 2016), as well as maintain its biodiversity. The introduction of grasses in rotation with annual crops provides benefits such as improved soil structure, enhanced carbon sequestration, higher soil fertility through nitrogen fixation and suppression of pests and weeds (Tidåker et al., 2014). Suitable grasses can be used as feedstock for biorefineries that provide protein animal feed, along with bioenergy, biomaterials and fertilizers. Grass-derived protein feed can reduce the amount of land required for feed cultivation, thereby mitigating impacts on aquatic ecosystems by reducing nutrient losses from croplands (Bentsen and Møller, 2017).

Box 1: Direct and indirect land use change

The global landscape has seen human-induced land use change (LUC) over millennia – from formerly grass and forest land into settlements, infrastructure, and cropland for food, feed and fiber (Ellis, 2013) – with significant biodiversity, GHG emissions and soil and water implications. LUC is defined as the change from one land use type to another, where land use is generally classified as forest, cropland, grazing land and human settlement.¹²

Direct LUC refers to land use conversion occurring at the site of the crop being studied; in the case of biofuels, it may be deforestation undertaken prior to establishing an energy crop or conversion of cultivated land to an energy plantation.¹³ Direct LUC is observable and measurable, for example, by using satellite imagery or spatially explicit databases to detect land clearings and subsequent land use (Gibbs et al., 2010).

Indirect LUC (ILUC) refers to LUC that occurs elsewhere as a flow-on effect if bioenergy crops displace the production of food or feed. As demand for these products remains, production may "move" somewhere else, which can result in deforestation or grassland conversion of other land (and respective GHG emissions). In theory, these ILUC-related emissions, caused by the displacement of biofuel crops, can reduce or even negate their positive effect of replacing fossil fuels. ILUC effects are primarily market-mediated; that is, driven by price effects.

The quantification of ILUC is **possible only by modeling**, which compares a "counterfactual" (baseline) scenario with no bioenergy to a scenario with bioenergy, attributing the differences in LUC to bioenergy. As such modeling is complex - subject to many uncertainties and data variation (especially in the current globalized food market) - the scale of ILUC remains highly contested (IPCC, 2011, 2014).¹ Less uncertainty, however, is associated with strategies to minimize ILUC (Wicke et al., 2012, 2015) in ways such as using feedstock from residues and waste, from sustainable intensification and as feedstock from marginal or degraded land (Section 3.3) - valid options with low negative (adverse) ILUC risks, particularly if biodiversity and social safeguards are in place (GEF and STAP, 2015).

¹² These are the categories used by the Intergovernmental Panel on Climate Change (IPCC), which represent a combination of land use and land cover.

¹³ Note that LUC, per se, is not necessarily negative (Berndes and Fritsche, 2016). For example, integration of energy crops could improve the sustainability of large-scale monocultures of annual crops.

Land-constraining approaches for low-ILUC bioenergy, nevertheless, may prevent optimal land use allocation across larger regions. While bioenergy feedstock can be integrated into food and feed production, expanded biomass production need not be based on the premise that current levels of food production in an area be maintained or increased. Reduced food production in one location can be compensated by increased production elsewhere, without implying deforestation is needed to make room for agriculture.

The implementation of policies to reduce deforestation and the inclusion of all LUC-related GHG emissions in a **global** accounting regime or a cross-sectoral certification system would reduce potential GHG emissions from ILUC to zero. This remains a **long-term** prospect at best.

¹It is beyond the scope of this paper to fully address the ILUC issue, as the associated literature is extensive (e.g. Delzeit, Klepper and Söder, 2016; De Rosa, Knudsen and Hermansen, 2016; Ecofys 2016a-c; El Takriti et al., 2016; Gerssen-Gondelach et al., 2017; IEA Bio, 2015; Rajagopal 2016; Schebek et al., 2016; Valin et al., 2015; Verstegen, et al., 2016; Wicke et al., 2015).

Biofuel feedstock from **annual** crops (e.g., corn, rapeseed, soybean, sugarcane and wheat) include starch, sugar and oil that might otherwise be consumed as food or feed. This may imply food security risks (Section 3.1) and generally would require significant agrochemical, energy and fertilizer inputs with their associated GHG emissions. Industrial monocultures typically have low biodiversity and carbon stocking values, and cultivating annual crops can negatively impact biodiversity through runoff, spray drift, genetically modified organism (GMO) contamination, and spread of weeds.

Perennial bioenergy crops, such as grasses and shortrotation coppice (SRC), integrated into agricultural landscapes (e.g., agroforestry, intercropping, see Section 3.2), provide biodiversity benefits compared to annual crops, and they help manage degraded land (Section 3.3).

Box 2: Bioenergy with carbon capture and storage

If bioenergy is combined with carbon capture and storage (CCS) (Box 5), it becomes bioenergy with CCS (BECCS), which could result in **negative** GHG emissions, where cultivation of energy crops removes carbon dioxide (CO₂) from the atmosphere. The biomass is then converted to energy (e.g., biofuels, electricity, heat), and the CO₂ released during biomass combustion is captured and stored.

With BECCS, bioenergy **would** have a unique advantage over other renewable energy types in terms of GHG reduction if feedstock supply could be managed with low GHG emissions. BECCS is central to virtually every strategy for a world below 2 degrees Celsius, requiring substantive negative carbon emissions by the end of the 21st century (Fujimori et al., 2016; Kartha and Dooley, 2016; UNEP, 2016).

Developing sustainable low-carbon scenarios, nonetheless, requires careful consideration of the land-use implications of deploying large-scale BECCS, as they may implicitly induce large-scale land-use changes that could cancel approximately half of the assumed CO₂ sequestration by BECCS (Kato and Yamagata, 2014) and have significant requirements for water and nutrients (Smith et al., 2016). Furthermore, feasibility and efficiency of large-scale low-GHG biomass supply is questioned (Boysen et al., 2016; Creutzig, 2016; Kartha and Dooley 2016; Muratori, 2016; Vaughan and Gough, 2016) and impacts on biodiversity may arise (Midgley, 2017).

The issues reported for a BECCS pilot plant in China (Pang, 2017) indicate that overall performance remains a challenge, and BECCS may never become a significant and practical reality.

Apart from the technical BECCS, there are **biological** means of sequestering atmospheric carbon (Heck, 2016; Midgley, 2017), e.g., by afforestation and reforestation (Kreidenweis, 2016; Ni, 2016), climate-smart agriculture (FAO, 2016a; Minang, 2015), restoring degraded land (Section 3.3), and biochar (Cowie et al., 2015).

2.1.2 Hydropower

Hydropower is an important RE source, although it inundates land when it involves storing water behind dams, and the changes in the river flow can have impacts on up- and down-stream ecosystems.¹⁴ The direct¹⁵ land use intensity of an individual hydropower system varies from case to case (Table 3).

Table 3: Overview of area of land flooded after dam construction and land use intensities for examples of individual hydroelectric systems in selected countries

Name	Country	Annual generation [TWhel]	Inundated area [km²]	Land use intensity [m²/MWhel]
Itaipu	Brazil, Paraguay	91.7	1157	12.6
Three Gorges	China	79.9	853	10.7
Churchill Falls	Canada	30.8	4816	156.4
Cahora Bassa	Mozambique, Zimbabwe	15.8	2048	129.6
Nurek	Tajikistan	11.4	62	5.4
Sysenvatnet	Norway	4.8	11	2.3
Manapouri	New Zealand	3.3	133	40.3
Davis Bor	United States	1.1	99	90.0

Source: based on Scherer and Pfister (2016). TWh_{el} = Terawatt-hour electricity; km^2 = square kilometre; m^2 = square meter; MWh_{el} = Megawatt-hour electricity.

14 Hydropower from dams consumes water due to evaporation from the reservoir surface, potentially contributing to water scarcity, although this can vary significantly depending on the surface and climate (Scherer and Pfister, 2016). Nevertheless, reservoirs provide benefits, such as freshwater storage, flood control and recreation which, in the absence of reservoirs, would require other land.

15 Note that global hydropower development has resulted in the relocation of up to 100 million people due to dam constructions. Resettlement suggests further land use impacts, which are not taken into account in the data given in Table 3. Resettlements also lead to social disruption, especially if indigenous people with traditional social structures are affected, whose livelihoods can rarely be restored (Scherer and Pfister, 2016).

Additional calculations for other dams in Argentina, Brazil and Venezuela give land use intensities of 100-300 m²/ MegaWatt-hour of electricity (MWh_{el}) for generation capacities in the range of 1,000-10,000 MegaWatt of electricity (MW_{el}), with figures of 750-1750 m²/MWh_{el} for smaller plants (Berndes, 2011). The land footprint of hydropower can cause significant biodiversity impacts (Gracey and Verones, 2016), since destruction of habitats is a key driver of biodiversity loss. Dams can also impact on water quality, obstruct fish migration, and produce some GHG emissions (Box 3).

Many of these impacts are less relevant for run-ofriver plants and for mini (< 10 MW) or micro (< 1 MW) hydropower systems that can be better integrated into water flows, do not require large reservoirs and may serve as backbones for rural mini-grids (IRENA, 2016c), thus facilitating the development of RE systems with low land use, such as PV and wind. Furthermore, hydropower can be an important component of future power systems with high shares of variable RE (solar, wind), due to its storage capacity (Section 2.3.1).

Box 3: Methane from hydropower – impact on greenhouse gas emissions

Methane is a greenhouse gas (GHG) with a relatively high global warming potential. For a 20-year time horizon, this potential is 85 times that of carbon dioxide, and around 30 times for a 100 year time horizon (IPCC, 2013).

While GHG emissions from hydropower in northern and temperate regions are typically minor compared to electricity from coal (Hertwich et al., 2016), for example, reservoirs in tropical countries may be a significant source of methane rom anaerobic digestion of submerged vegetation, depending on factors such as biomass inflow from upstream vegetation, inundated biomass type and ambient temperature (Deemer, 2016).

In the case of the Amazon, studies have identified hydropower sites with specific GHG emissions at similar levels to electricity from natural gas (Fearnside, 2016), although the data remains disputed (Sanches-Pereira, Tudeschini and Coelho, 2016).

2.1.3 Solar energy

There are three main options for using solar energy (MIT, 2015):

- solar thermal collectors for water or space heating, typically roof-mounted on individual buildings and thus avoiding any direct land use;
- concentrating solar power systems (CSP) by using mirrors or Fresnel lenses, typically at large scale with generating capacities of 10 to 500 MW, and varying land use impacts depending on specific design and location; and
- solar photovoltaic (PV) systems, which can be very small (e.g., a 50 W panel), although up to more than 100 MW for large-scale utility systems (depending on configuration), with marginal land use from 0 to 1.5 m²/ MWh_{el}(Ong et al., 2013; Hartmann et al., 2016).

Land use for solar systems depends strongly on the level of insolation. The footprint of a given site decreases with higher insolation so that the same system may require up to $1.5 \text{ m}^2/\text{MWh}_{el}$ for high latitudes, $1 \text{ m}^2/\text{MWh}_{el}$ for moderately sunny sites and $0.5 \text{ m}^2/\text{MWh}_{el}$ for sites close to the equator (Lo Piano and Mayumi, 2017; Martín-Chivelet, 2016).

There are numerous strategies for avoiding or minimizing land impacts from solar systems, such as building integration,¹⁶ co-locating solar systems with agriculture and other RE systems (e.g., wind (Ravi et al., 2016), and utilizing degraded land.¹⁷ In the 1980s, research suggested that solar power can co-exist with agricultural production (Goetzberger and Zastrow, 1981), implying little additional land use. The potential of so-called agrivoltaic systems is increasingly recognized (Dinesh and Pearce, 2016) and such systems are being installed in a range of locations (ISE, 2017).

The comparatively small land footprint of solar power fits well with its positive GHG balance (Box 4). In addition, conflicts with water use (e.g., for CSP) and biodiversity (e.g., in arid landscapes and deserts) can be minimized with appropriate land use planning and siting (Section 4). Nevertheless, the system impacts of PV and CSP need to be taken into account, as these fluctuating and variable generation sources suggest infrastructure effects that will influence land use (Section 2.3.2).

16 PV and solar-thermal (hot water) systems can be roof-mounted or integrated into the outer building shell (façade). Furthermore, PV has been integrated into highway noise barriers and, more recently, into the surface layer of streets so that there is no net land take. 17 Niblick and Landis (2016) identified nearly 2 million hectares (Mha) of degraded lands in the United States, which are brownfields, closed landfills and abandoned mines. Solar and wind power on these lands could generate 114 terawatt-hours of electricity without any net land take, representing some 3 percent of current U.S. electricity supply.

Box 4: GHG emissions from photovoltaics and concentrating solar power

Many discussions concern the life cycle of greenhouse gas (GHG) emissions from solar power (i.e., GHG balances including manufacturing of photovoltaic (PV) and concentrating solar power (CSP) systems). These depend largely on the mix of sources used to generate the electricity that powers the manufacturing processes. For silicon-based PV, recent analyses indicates typical values of 30-40 g CO₂eq/ kWh_{el} (Louwen et al., 2016, 2017; Frischknecht, 2015; IINAS, 2017).

For CSP, there is a similar range of GHG emissions from 29 g CO_2eq/kWh_{el} for Chile (with a high share of hydro in the electricity mix) to 37 g CO_2eq/kWh_{el} for South Africa (with a high share of coal electricity), 45 g CO_2eq/kWh_{el} for Mexico and 46 g CO_2eq/kWh_{el} for Spain (Corona, Ruiz and San Miguel, 2016).

Compared to typical GHG emissions (IINAS, 2017) from electricity generated in new coal-fired power plants (around 800 g CO₂eq/kWh_{el}) and in gas-combined-cycle plants (around 400 g CO₂eq/kWh_{el}), solar CSP and PV can achieve 90-95 percent GHG emission reduction. Furthermore, as the dominant source for life-cycle GHG emissions of solar power comes from electricity used in manufacturing the components of solar power devices (e.g., silicon, steel), the GHG emissions of solar electricity are decreasing with growing shares of RE generation.

2.1.4 Wind energy

The land footprint of wind farms¹⁸ varies considerably, based on wind conditions, topography and other factors, although is in the order of 1 m²/MWh_{el} (Table 2). Thus, wind power, similar to solar, has a comparatively small land footprint and similarly low GHG intensity compared to fossil electricity. Life-cycle GHG emissions (in CO₂eq) from smallscale wind power are up to 50 g/kilowatt-hour of electricity (kWh_{el}), while for large on- and off-shore farms, 10-20 g/ kWh_{el} were determined (Dolan and Heath 2015; IINAS, 2017; Kadiyala, Kommalapati and Huque 2016a+b). Large wind farms achieve 95 percent GHG reduction compared to fossil electricity, and less than half of the GHG emissions of PV systems (Box 4).

18 Note that this paper does not cover single turbines used for water pumping or off-grid electricity of farms or rural houses. The direct land use from these installations is typically higher than for larger wind farms, as the rotor diameter is smaller and respective energy yield per turbine is lower. Yet, roof-mounting and less need for road access to deliver large components and cranes for construction may reduce the difference.

2.1.4.1 Onshore wind

Direct land use measures the **area occupied** by wind turbines and other infrastructure, excluding the land between infrastructure elements. This takes into account that overall land use of wind farms does not prevent this land from fulfilling other functions such as agriculture and the provision of other ecosystem services (Denholm, 2009; Hertwich et al., 2015; Ong et al., 2013). Within the wind farm boundaries, approximately 90 percent of the land is **not** occupied by wind power equipment so that this land is available for grazing or cultivation (Ledec, Kennan and Aiello, 2011; McDonald et al., 2009). Wind turbines, nevertheless, can cause noise up to 100 decibels, depending on the type of turbine, power capacity, and wind speed (Kaza and Curtis, 2014). This can restrict land use, especially if human settlements are nearby.

Wind development may also be in conflict with **biodiversity**, since bats, birds and insects can be affected (Gasparatos et al., 2017; Wang and Wang, 2015). Analyses for California found that areas with the highest quality wind resources tend to be those with high biodiversity values (Wu and Williams, 2015). Planning and respective siting can avoid negative biodiversity impacts (Kaza and Curtis, 2014; Kreitler et al., 2015; Obermeyer et al., 2011; World Bank, 2015). Development of land with lower conservation value could lead to lower capacity factors and, hence, increase the specific land footprint, although this also provides opportunity for the co-location of different generation technologies to improve land use efficiency and reduce permitting, leasing and transmission costs.

2.1.4.2 Offshore wind

Expansion of offshore wind development is quite rapid in Europe, with many projects in the Baltic Sea and North Sea. Accordingly, land use and biodiversity impacts have been intensively researched in countries such as Denmark, Germany, Ireland, Sweden, the Netherlands and the United Kingdom, as well as in Europe (EEA, 2009) as a whole in terms of respective guidance for planning (EC, 2011). Key findings are that offshore wind farms have negative impacts on seabirds, although they may be effective in creating refuges for benthic habitats for fish and marine mammals, as has been shown for the North Sea (Hammar, Perry and Gullström, 2016).

2.2 Brief assessment of non-renewable energy technologies

The current dominant global primary energy sources are coal, natural gas and oil – and although the Paris Climate Agreement calls for decarbonization, fossil fuels will have significant shares in the global energy system by 2050 and beyond (IEA, 2016). To reduce the impact of fossil fuels, GHG reduction options are considered relevant (Box 5). The following subsections briefly discuss the land use associated with fossil and nuclear energy.

Box 5: Fossil energy systems with carbon capture and storage

As fossil fuels have a comparatively low direct land use intensity (Table 2) and high greenhouse gas emissions, the combination of coal and natural gas power plants with carbon capture storage (CCS) is considered in many global energy scenarios as an **option** to achieve the 2° Celsius climate target (IPCC, 2014).

So far, little practical experience with CCS exists, although there is significant opposition from many stakeholders. There are many open questions (Arranz, 2015) and critical views are becoming stronger (Ramirez et al., 2014; Williamson, 2016). CCS also has its own life-cycle GHG emissions, which decrease the effective CO₂ reduction (Singh, 2015). Large-scale CCS deployment needs pipelines for CO₂ transport, which implies land use and poses risks (Duncan and Wang, 2014). In a broader sense, seismic risks from CCS (NRC, 2012) also need to be considered, as they restrict land use.

Furthermore, deep underground storage of captured CO₂ may conflict with other subsurface land uses (e.g., groundwater for drinking, fracking for oil and gas development, and drilling for geothermal resources) and are not necessarily compatible with each other (Ferguson, 2013).

2.2.1 Coal

Among fossil fuels, coal is the most polluting and landintensive electricity technology. Due to timber requirements in coal mines, however, as well as the dumping and extraction at the mining site, underground coal has a higher land footprint (Berrill et al., 2016) than coal from open-pit mines (Ditsele and Awuah-Offei, 2012). Lignite mining is also quite land intensive, as not only excavation must be considered but also the water use and water table impacts that result from accessing lignite seams.

Coal mines have especially large impacts on existing water resources and surrounding land use systems (Wang and Mu, 2014). The impacts are more severe in regions already short of fresh water (Biesheuvel et al., 2016). Post-mining land reclamation is a common practice to restore some of the previous land values in the United States (Skousen and Zipper, 2014), as well as in Europe, India, South Africa – and lately in China (Xiao, Hu and Fu, 2014). Reclaimed mining land, however, often has significantly lower levels of biodiversity and ecosystem services than land that has not been mined.

2.2.2 Gas and oil

On-shore and offshore gas and oil extraction, including fracking, have smaller direct land use footprints per unit of energy supply than coal-based systems. They also have smaller footprints than many RE systems (excluding biomass residues and waste) and rooftop or buildingintegrated PV (Tables 2 and 4).

Table 4: Land footprints of oil and gas extraction in various countries

Land use from extraction of	Land use intensity [m²/MWh]
Natural gas, China	0.01
Natural gas, Germany	0.15
Natural gas, India	0.02
Natural gas, Netherlands	0.02
Natural gas, Norway	0.03
Natural gas, Russian Federation	0.02
Natural gas, United States	0.13
LNG from Algeria	0.02
Crude oil, Germany	0.02
Crude oil, OPEC	0.02
Crude oil, Russian Federation	0.03
Crude oil, United States	0.01
Oil-heavy from refinery	0.07
Oil-light from refinery	0.15
LPG from refinery	0.11

Source: IINAS (2017). m2 = square meter; MWh = Megawatt-hour; LNG = liquefied natural gas, LPG = liquefied petroleum gas. In addition, the absolute effects need consideration. For North America alone, approximately 3 Mha of land was devoted to oil and gas development from 2000-2012 (Allred et al., 2015). Land impacts from leaking oil storage and pipelines can be locally severe and infiltrate water bodies, rendering groundwater unusable at larger scales. Building and maintaining the pipeline system to support oil and gas transport can endanger sensitive habitats. Impacts are especially severe when oil spills occur in highly sensitive mangrove areas that are extremely high in carbon stocks (Donato et al., 2011) and play a crucial role in food potential for local populations. In regions with a long history of oil spills, such as the south of Nigeria, continuing dispersion of oil from tidal water movements may have affected large parts of mangrove vegetation (UNEP, 2011).

Land use from fracking has been researched in recent years. Besides potential health and water impacts (USEPA, 2016), cumulative land effects from fragmentation can be relevant for biodiversity (Dannwolf et al., 2014; Ewen et al., 2012).

Due to reservoir depletion, gas and oil extraction increasingly make use of enhanced recovery technologies (e.g., shale gas and tight oil) that increase the land footprint. New gas and oil extraction moves into more remote and fragile environments (e.g., the Arctic), increase the risk of incidents in highly biodiverse areas such as rainforests (Jones, Pejchar and Kiesecker, 2015; Leach, Brooks and Blyth, 2016) and mangroves (UNEP, 2011).

2.2.3 Nuclear

The direct land use from nuclear power plants is very low (Table 2), although the upstream nuclear life cycle (i.e., mining, tailings) can cause local biodiversity impact. Some argue, nevertheless, that nuclear is a favorable option with regard to land use and biodiversity conservation, considering its relatively low life-cycle GHG emissions (Brook and Bradshaw, 2015).¹⁹ Others have been highly critical of this argument and have demonstrated some significant weaknesses and omissions (Henle et al., 2016).

19 Life cycle GHG emissions of nuclear depend mostly on mining technology, enrichment pathway (diffusion versus centrifuge) and plant efficiency, as well as the lifetime of the nuclear plant. As electricity is used along life cycles, the carbon intensity of this background system also has a strong influence. Current GHG emission analyses for nuclear electricity give results in the range of 10–100 g $CO_2eq/kWh_{el'}$ with typical figures of 20–40 g CO_2eq/kWh_{el} (IINAS, 2017; Kadiyala, Kommalapati and Huque, 2016a+b).

Calculated land footprints generally do not include areas affected by nuclear accidents (e.g., Chernobyl, Fukushima) which result in severely restricted land use due to radioactive contamination, lasting up to tens of thousands of years depending on the severity of the accident. Inclusion of just one of these areas roughly doubles the land footprint. If less dangerous radioactive contamination is also included, however, the land footprint increases by an order of magnitude (Andrews, 2011).

2.3 Broader perspective: energy and industrial systems

The previous section discussed the land use effects of energy systems "in isolation", e.g., based on the individual production of **one unit** of electricity, heat and transport fuel. There are also system effects to be considered, however, especially for electricity²⁰; that is, the interaction of energy systems to deliver outputs over time, as well as space.

2.3.1 The interplay of energy technologies on the systems level

Supply of energy typically follows demand, and demand is affected by energy prices that are derived from the costs of generation, transmission and distribution, as well as storage. Thus, there is an **interdependency** of demand and supply, and regional aspects such as climate, structure of economic activity, availability of energy resources and distance between demand centers and supply sources call for different infrastructures.

Furthermore, systems can lock in the impacts of existing equipment, the latter of which often has a long lifetime with related operating costs below the combined capital and operating cost of new equipment. For example, existing coal-fired power plants with high carbon emissions may discourage the installation of new wind or solar plants on power grids, despite the fact that carbon emissions are taxed and – especially – if they are not. Thus, while new renewable power plants are increasingly cost-competitive with new fossil fuel plants, renewable plants may remain locked out once long-lived fossil fuel power plants come online.

The dynamics of renewable energy sources in the electricity sector of many countries demonstrate the transformation of preference for new power plants. The declining cost of many renewable power options is displacing many new investments in fossil fuel or nuclear power generation. Smaller-scale decentralized RE systems are also gaining ground, altering the architecture of transmission and distribution networks.

20 Combined heat and power (CHP) production is also an option requiring a "system view", as it serves two markets (electricity and heat). For CHP, land use in terms of spatial distribution of heat demand density is a key issue. At the same time, expansion of variable and seasonal wind and solar resources requires complementary power, such as fossil, hydro or biomass (Section 2.3.2).

In natural gas systems, renewable energy carriers, such as biogenic syngas and biomethane, are slow in uptake. There is substantial unexploited potential to utilize methane from urban waste streams in natural gas networks, for example. Existing pipelines and storage facilities can be used almost without restriction when fossil and biogenic fuels are chemically equivalent, in which case renewable gas has few infrastructure bottlenecks while natural gas networks already exist.²¹

With respect to oil, refineries and storage facilities are able to utilize liquid biofuels through blending or dropin strategies, so that higher RE shares will not lead to increased land footprints from infrastructure. Furthermore, energy demand sectors (cooling, electronics/lighting, heating, transport) increasingly use electricity, becoming more integrated with decarbonized generation systems, possibly resulting in higher levels of electricity generation.

With regard to the supply (or mobilization) of **biomass** resources for energy, especially from forests, system effects are also relevant. Forest biomass for bioenergy is commonly obtained from forests that are managed for multiple purposes, such as the simultaneous production of pulp, paper and other wood products (Thiffault et al., 2016). Woody bioenergy feedstock mainly consists of byproducts from sawnwood and pulp production, small diameter trees and residues from silvicultural treatments (e.g., thinning, fire prevention, salvage logging) and wood supplies that are economically stranded following the decline of pulp and paper operations (Dale et al., 2017). A large fraction of this biomass is used to supply energy to the forest industry itself. For example, sawmill residues are used to dry sawn wood, and pulp mills use black liquor - a by-product from the pulping process – as an energy source. The electricity and fuels that are produced in the forest industry are also exported to other sectors.

Bioenergy prices are currently far below the level needed to drive shifts in forest management, favouring biomass harvesting for energy over the production of industrial roundwood. The extra income derived from supplying wood for bioenergy can motivate forest owners and forest industries to invest in forest management and technology development. The mobilization of forest bioenergy, however, is not necessarily associated with large additional land claims for wood production. In many places, biomass mobilization for energy will rather be a matter of efficiency improvement and adjustment in the management of existing production forests. Similarly, the use of agricultural residues and food processing by-flows for bioenergy presents an opportunity to make economic use of materials that were previously considered waste and which required alternative management (IEA Bio, 2016+2017). As described in Section 2.1.1 and Section 3.2, the integration of bioenergy systems into agricultural landscapes offers opportunities to improve resource use efficiency and mitigate pressures on current land use.

As land use and bioenergy production systems diversify and technologies become developed so as to allow biorefineries to produce a diverse mix of food, energy and biomaterial products, it becomes less relevant and increasingly difficult to single out the land footprint associated with specific products. Given these developments, it is essential to evaluate the performance of individual technologies and energy options in the context of aggregated "pathways" of energy and industrial systems as a whole. This would account for system effects and feedbacks, which interact in complex ways, affecting their costs and land use impacts.

The complexities and interdependencies among different energy supply options and technologies also prevent the ranking of options based on simple metrics, such as GHG reduction per hectare or per unit cost. For example, studies that evaluate the climate effects of substituting fossil fuels with biomass in different specific applications often discover that the use of biomass in heat and electricity generation is less costly and provides larger GHG emissions reduction per unit of biomass or land than substituting biomass for gasoline or diesel used for transport.

Integrated modelling studies have identified the use of biofuels for transport as a long-term, cost-effective strategy from a systems point of view, including when decarbonization needs for all energy sectors are explicitly considered (IEA, 2017). The outcome depends critically on how climate policy instruments are implemented and whether options other than biofuels are able to offer farreaching fossil fuel substitution in the transport sector.²²

22 While electric vehicles, powered in large part by renewable sources, can in principle take over a large share of freight and passenger road transport, biofuels appear to have a clear advantage for marine transport and aviation, which require high-energy density fuels. To what extent and at what cost nonbiomass renewable liquid fuels are able to contribute in the longer term remains an open issue (Footnote 11).

²¹ For biogas in developing countries, see Section 3.1.

2.3.2 Integration of RE technologies in electricity systems

Increasing shares of RE generation require electricity systems and a corresponding logic that allows for higher shares of variable generation. Renewable electricity from PV, wave and wind, requires frequency and power flow control, storage (which may partially be served by hydropower, Section 2.1.2) and – depending on the spatial distribution of RE supply and load centers - capacity for the transmission and distribution of electricity (Sims et al., 2011). Typically, more infrastructure (e.g., energy storage, transmission capacity) is necessary in systems with higher shares of variable wind and solar systems, leading to greater land use impact than in systems based on natural gas (Berrill et al., 2016).

There are, however, interesting opportunities to align RE expansion with land-sparing infrastructure development. Research for the southwestern United States has identified benefits to co-locating wind and solar CSP plants (Sioshansi and Denholm, 2012; 2013). There also may be transmission benefits from improved capacity factors in combined wind/solar operations, including associated reductions in transmission investments. The potential complementarity of generation patterns should reduce curtailment, grid bottlenecks and transmission grid extensions with generally smaller land footprints.

With a distributed power system, the spatial dimension of these mechanisms becomes increasingly relevant (Rauner, Eichhorn and Thrän, 2016), and options such as biomethane (upgraded biogas) for flexible generation allow higher shares of PV and wind with comparatively low GHG emissions,²³ thus avoiding conflict between land use from bioenergy and GHG reduction from PV and wind. In the longer term, dedicated battery systems and integration with electric vehicle fleets may reduce the need to balance generation.

This clearly shows that the assessment of land use impact from individual RE options may be misleading from a systems perspective. This is the case where integration of comparatively land-intense bioenergy will lead to a lower total land footprint of the energy system by allowing less land-intensive, although variable, RE to play a larger role.

23 Bioenergy enables high shares of variable RE systems by providing balance to the electricity grid and storage options (Arasto et al., 2017).

3. RENEWABLE ENERGY FOR FOOD AND WATER SECURITY

3.1 Bioenergy, land use and food security 3.1.1 Traditional biomass and land use

More than 2.4 billion people – approximately one third of the global population - rely on fuelwood and charcoal (including agricultural residues and animal dung) for cooking, and many businesses use traditional biomass as the main energy carriers for such activities as baking, tea processing and brickmaking (van Dam, 2017). While it is unknown how many trees are cut for these purposes, their impact on land use is highly relevant.²⁴ Unsustainable wood harvesting and charcoal production, especially in South America, South Asia and Sub-Saharan Africa, contribute to forest degradation and deforestation, as well as to GHG emissions along the charcoal value chain, especially when charcoal is produced using inefficient technologies (van Dam, 2017). Warming climates and increasing population may further exacerbate the challenges of overharvesting and biomass scarcity in these regions.

In Sub-Saharan Africa, charcoal provides 82 percent of urban and 34 percent of rural domestic energy, with consequences such as environmental degradation in drylands, caused by using indigenous trees for charcoal and thus reducing valuable sources of forage (Mganga, Musimba and Nyariki, 2015). Charcoal production is a main driver of forest degradation in the country (Mohammed, Bashir and Mustafa, 2015; Sedano et al., 2016), and fuelwood use causes many problems beyond land, such as health (Lacey et al, 2017) and the time required for its collection, especially for women (Sola et al., 2017). Charcoal produced from sustainably managed forests using improved technologies, however will help mitigate climate change while increasing access to energy and food and providing income-generating opportunities (van Dam, 2017). Several countries now implement such green charcoal strategies (Ackermann et al., 2014), especially in Africa (EFA, 2017; ICRAF and SEI, 2014).

Besides woody biomass, farmers in arid and semi-arid areas often use dried manure for cooking, which reduces soil fertility. In countries such as Ethiopia, this has depleted soil nutrients, reduced food crop yields and increased poverty (Duguma et al., 2014). Policies to subsidize more efficient stoves (GIZ, 2014; Putti et al., 2015) would ensure that more manure remains on the field, thereby improving farm productivity in water-scarce locations (Baumgartner and Cherlet, 2016).

24 Traditional biomass use is much more land intensive than modern bioenergy, due to overharvesting and low end-use efficiency, as it provides only low quality energy services and causes health impacts for women and children (Lacey et al., 2017). Approximately 30 percent of the wood fuel used globally is harvested unsustainably (Bailis et al., 2015).

3.1.2 Traditional biomass and food security

The lack of access to modern energy services in developing countries results in high levels of dependency on traditional biomass. This creates cycles of dependency in which unsustainable land management leads to further degradation, as poor households are unable to finance land improvements to increase their yields of food and fuel crops. The cycle is perpetuated by the expansion of agricultural land through slash-and-burn practices and the extension into wooded areas for charcoal production as a source of off-farm income.

Rural residents in many developing countries are generally more vulnerable to seasonal and climatic changes, while the direct reliance on primary biomass for food and shelter results in low adaptive capacity when compared to their urban counterparts. Consequently, these communities are much less resilient to climate shocks and other stressors, as well as changes in the price of inputs needed at the farm level. One approach that addresses unsustainable land use and adaptive capacity is agroforestry (Section 3.2.1), whereby woody biomass can be sustainably harvested while agricultural yields improve (Mbow et al., 2014a+b). Another linkage to food security arises from biomass scarcity. As biomass becomes scant, one coping mechanism is to cook more efficiently or to select foods that require less cooking time and/or less heat or no cooking at all. Such cases of biomass scarcity tend to lead to lower nutrition for children as the substituted foods are less healthy (Sola et al., 2016).

3.1.3 The "food versus fuel" controversy

The so-called food versus fuel issue has been discussed for quite some time, although the debate among scientists, policymakers and non-governmental organizations (NGO) has intensified following the food and oil price spikes in 2008 (Rosillo-Calle and Johnson, 2010). Food security, according to the definition of the Food and Agriculture Organization of the United Nations (FAO), has four dimensions: availability, accessibility, stability and utilization (FAO, 2008). The relationship between biofuel and food security cannot be understood by relying primarily on price impact or the quantity produced. The other three dimensions are significant, especially with respect to the rural poor who grow their own food and may benefit from higher prices for their crops (Kline et al., 2017).

The discussion on how increased demand for bioenergy affects agricultural systems and food security is not a new topic. It was discussed intensively during the oil crisis of the 1970s and at the start of ethanol programs designed to decrease reliance on oil imports (Brown, 1980; Meekhof, Tyner and Holland, 1980). In 1980, the Office of Technology Assessment of the U.S. Congress raised concerns that: using agricultural land for energy crops can compete with feed and food production and thus lead to increased food prices (OTA, 1980, p. x),

and that:

increased food prices caused by bioenergy production would fall disproportionately on the poor because the purchase of food takes a greater share of their disposable income. Increased food prices also would raise farmland prices, which could increase economic pressures on small farmers and further concentrate ownership of agricultural land (OTA, 1980, p. 13). Interactions between energy and food systems have continuously been studied since then,²⁵ and the muchquoted "Feeding Cars, Not People" slogan (Monbiot, 2004), as well as many other publications, brought the issue into broader public discourse (Tomei and Helliwell 2016).

Suddenly, the common wisdom that high levels of food exports from developed countries at **low** prices were an important cause of poverty and food insecurity in developing countries changed course. Today, **high** food prices and lower export levels are considered the **cause** of hunger and poverty (JRC, 2015b). In fact, many NGOs have changed their discourse from "U.S. and EU export dumping of food surpluses that are damaging local food production systems" to "harmful biofuel policies which are depriving the poor of food, land and water".²⁶

While food dumping and large-scale use of food crops for bioenergy can impact on local food supplies in developing countries, it is unlikely that both will occur simultaneously. FAO argues that:

the greater competition between food and non-food uses of biomass has increased the interdependence between food, feed and energy markets. There are risks that this competition may also have harmful impacts on local food security and access to land resources (FAO, 2017:35).

Since the food price crisis of 2007/08, many studies have covered the link between bioenergy (especially biofuels), food prices and food security. Results from this work demonstrate that the effects differ between rural and urban populations, and between net food producer and consumer countries (HLPE, 2013). There is considerable uncertainty around the impact of biofuel demand on agricultural commodity markets and the magnitude of the food price response (Persson, 2015; IFPRI, 2015), mainly due to uncertainties regarding price, elasticity of agricultural commodities and limited empirical evidence.

25 See, for example, Azar and Berndes (1999); Gielen et al. (2001);
McCarl and Schneider (2001); and Sands and Leimbach (2003).
26 Oxfam Briefing Paper 31 (October 2002) and Oxfam Briefing
Paper 161 (September 2012), respectively.

Poverty is a key reason for food insecurity, and it depends upon production patterns (i.e., large-scale centralized versus small-scale and outgrower schemes), labour demand and wages, and therefore household income.²⁷ While there should be care in helping to ensure that the poor and vulnerable are not excluded from the resources they depend on for daily survival, the poverty-reducing effects of bioenergy and biofuel development, especially in developing countries, are relevant to food insecurity and are worthy of further research and implementation activity. Furthermore, issues of crop selection and national price policies must be considered (Koizumi, 2015) alongside land tenure impacts and socioeconomic consequences.²⁸ Taking these effects into account, analysis indicates that bioenergy and biofuel development can improve food security,²⁹ and that analytical approaches, guidelines and tools will assist in aligning bioenergy policy with food security (IEA and FAO, 2017; Maltsoglou et al., 2015; Kline et al., 2017).

A common response to concerns about food-fuel competition is to refer to the many synergies that exist between food and fuel production.³⁰ Not least, the use of agricultural and forestry residues as bioenergy feedstock and the application of marginal or degraded lands for bioenergy feedstock production are long-standing strategies to minimize food-bioenergy competition (Hall, Rosillo-Calle and Woods, 1993). A multitude of studies explores approaches that integrate bioenergy into the agricultural and forestry landscapes (Section 3.2) and use marginal lands for bioenergy crops (Section 3.3). Such approaches contribute to food **and** energy security (Kline et al., 2017) and encourage further sustainable management of land and water (Berndes and Fritsche, 2016).

27 See results of FAO's Bioenergy and Food Security studies for Cambodia, Peru, Tanzania and Thailand (FAO, 2010a-f), and more recent work (FAO and OECD, 2011; FAO, 2012; HLPE, 2013; Maltsoglou et al., 2015; Osseweijer et al., 2015; IFPRI, 2015). 28 Note that the issue of land grabbing and related aspects of land tenure, land rights and respective social impacts, while beyond the scope of this paper, are highly relevant. This paper does not address the issue of gender (SDG 5), which is significantly relevant in the overall discussion on agriculture, land and livelihoods. 29 For details, see IFPRI (2015); Lynd et al. (2015); Mirzabaev et al. (2016); Osseweijer et al. (2015); and Sharma et al. (2016) 30 Ironically, opportunities for farmers to produce biofuels from food crops in developing countries are often viewed positively there, in the same way as the use of food crops for biofuels is viewed in the North as contributing to food insecurity. Crops such as cassava are often produced in large surpluses in African countries and might otherwise go to waste, which has led to growing interest in cassava-to-biofuel programs in African countries such as Uganda (Daily Monitor, 2016).

In the case of biofuels derived from agroforestry, treeborne non-edible oilseeds benefit smallholder farmers if they are planted on the borders of agricultural fields, including those considered marginal and degraded (Bohra et al., 2016). Agroforestry systems are currently used (e.g. in India) to provide local energy to smallholder farmers with co-benefits such as oilcake as fertilizer (Hegde et al., 2016) or for biogas production (Section 3.2.1). The World Agroforestry Centre has applied these technologies to convert five villages in Karnataka, India, into smoke-free villages, leading to an increased interest of neighboring farmers to adopt oilseed-bearing crops. This underlines the importance of peer-to-peer information dissemination, extension services and incentives to facilitate complementarities between different land uses.

In summary, the food security issue is not about tradeoffs between food crops and non-edible feedstocks (e.g., lignocellulosic crops such SRC or perennial grasses, agricultural residues and other biogenic wastes); rather, it relates to the **issue of land use complementarity**. In that regard, much of the food versus fuel narrative misses out on the many opportunities to be exploited through climatesmart agricultural approaches (HLPE, 2013; Tomei and Helliwell, 2016).

3.1.4 Joint measures of sustainability: land versus nutrients

In addition to the land use and food issue, the crop-nutrient requirements for bioenergy production are of interest, especially nitrogen. A combined ranking for two criteria was analyzed, with equal weight given to land use and nitrogen use intensity (Table 5). Table 5: Land use and nitrogen addition intensity for some energy crops used for liquid biofuel production

	Land use intensity		Nitrogen intensity		Combined
	[m²/GJ]	Rank	[g N/GJ]	Rank	weighted ranking
Sugarcane	23	9	110	2	0.02
Willow	53	5	90	1	0.03
Miscanthus	42	7	210	5	0.03
Sugar beet	19	11	460	8	0.03
Oil palm	30	8	440	8	0.04
Birch	68	2	160	3	0.04
Poplar	72	1	160	3	0.04
Switchgrass	65	3	300	6	0.05
Corn	49	5	490	8	0.05
Sweet sorghum	61	4	390	7	0.05
Grain sorghum	16	13	1000	11	0.13
Rapeseed	16.5	12	1400	12	0.15
Soybean	20	10	3900	13	0.30

Source: Adjusted from Miller (2010). m² = square meter; GJ = Gigajoule; g = gram; N = nitrogen.

An obvious conclusion from this comparison is that soybean, rapeseed and grain sorghum are highly inefficient crops for biofuel production compared to almost any other option.³¹ Sugarcane scores highest in the initial ranking, and this held true when a sensitivity analysis was conducted for key parameters, such as higher heating value, nitrogen and harvestable yield (Miller, 2010). Lignocellulosic feedstocks, such as woody and grassy perennials, have the highest rankings among non-food crops.

3.1.5 Land for bioenergy: the crucial role of yields

In response to the rising demand for agricultural produce, there is an increasing focus on **sustainable intensification** to improve yields while reducing the environmental impacts.³² Many examples from around the world indicate that food production in Sub-Saharan Africa and South Asia can be tripled by the widespread adoption of sitespecific best management practices resulting from sustainable intensification (Gerssen-Gondelach, 2016; Gerssen-Gondelach et al., 2017; Lal, 2016). In Brazil, there are good prospects for increasing bioethanol and sugar production on existing cane land (Martin et al., 2016), and a more aggregated analysis has shown that there is ample potential for similar bioenergy yield increases (Skeer and Nakada, 2016) that do not compromise sustainability

31 Such crops, however, are considered as biofuel feedstock, where the co-production of biofuels with conventional products results in enhanced productivity, raised agricultural efficiency and resilience.

32 For a discussion of sustainable intensification, see Buckwell et al. (2014); Cook et al. (2015); FAO (2014a+c); Garnett et al. (2013); Garnett and Godfray (2012); Godfray and Garnett (2014); Gadanakis et al. (2015); Loos et al. (2014); Smith et al. (2017). criteria (Rockström et al., 2017). Furthermore, intercropping and better rotation allows for improved yields and crop resilience (Mao et al., 2015), and intercropped biomass could be a low land use intensity option that minimizes competition with food production (Langeveld et al., 2014). Global food demand by 2050 can be met without increasing overall cropland area (Lal, 2016; Rockström et al., 2017), including the use of marginal and degraded land for bioenergy cultivation (Section 3.3). There are many tools and practices now available for improved agricultural land use that integrate bioenergy feedstock production (Herrick et al., 2016).

3.2 Integrating bioenergy into food and water systems

Biomass conversion to biofuel and other products requires substantial volumes of water (Figure 3).³³ Most of this water, however, is returned to rivers and other water bodies and is, therefore, available for further use (Mathioudakis et al., 2017; Rulli et al., 2016). Water use in feedstock supply, though, is different; much of the water is moved from the plant to the atmosphere through evapotranspiration and thus, it is unavailable until it returns as precipitation. Rain-fed feedstock production does not require water extraction from groundwater, lakes or rivers; however, it reduces downstream water availability by redirecting precipitation.

33 There is extensive literature on the water footprint (Box 6) of bioenergy, starting a decade ago (de Fraiture, 2008a+b) with much work following (Berndes, 2008; Gerbens-Leenes, 2008a+b, 2009, 2012; JRC, 2013), and the formulation of the bioenergy-water-nexus (Fingerman et al., 2011; IRENA, 2015b; Otto, Berndes and Fritsche, 2011; UNEP, 2011, 2014).

At the same time, feedstock production may help to increase water infiltration where previous land uses did not. Species (e.g., perennials) that have long crop cycles and large amounts of above- and below-ground biomass are especially effective. Good examples include tree crops and permanent grasslands. Due to the high water demand of certain biofuel crops, it is essential to address challenges from the perspective of water quantity and quality (Bonsch et al., 2016; Cibin et al., 2016; Rulli et al., 2016; Watkins et al., 2015). Bioenergy systems can provide opportunities to mitigate water pollution impacts, improve water productivity and increase access to water by providing water treatment solutions that simultaneously produce bioenergy and by supplying a wider range of land-use options to optimize the use of land and water (IRENA, 2015b); JRC, 2013; UNEP, 2014). For example, plants, such as willow or giant reed, can be cultivated as vegetation filters, capturing nutrients in runoff from farmlands (Ferrarini et al., 2017; Fortier et al., 2016; Golkowska et al., 2016) and pretreated wastewater from households. Soil-covering plants and vegetation strips can also be located to limit water and wind-driven soil erosion, reduce evaporating surface runoff, trap sediment, enhance infiltration and reduce the risk of soil erosion (Figure 2).

Short or Long-rotation Woody Timber 1. Woody Residues/Thinnings (fire control, regulation of seasonal water flows) Rainwater Rainfall Evapotranspiration 2. Forest Expansion erosion control) evaporation 4. Perennial Grass/SRC Annual Food Crop (runoff, leaching, erosion and flooding 3. Agricultural Residues evaporation Irrigation/Recycle control) Productive Water and Nutrient Use Nutrient Recycle surface runoff recycle Soil evaporation **Bioenergy Facility** washing, hydrolysis fermentation, cooling, (Fertilizer Inputs) Greywater Nutrient/salt Nutrient Surface runoff (Irrigation) mobilization storage Municipal wwt ← Nutrient Leaching (carbon accumulation Use 5. Biogas nitrogen fixation) (nutrient recycle) seepage Soil moisture Surface Water Mineral Nutrients (Rivers, Lakes...) To other basin (phosphate recharge or to ocean potassium) Groundwater Ecosystem Services

Figure 2: Opportunities for water-bioenergy synergies

Source: Berndes et al. (2015). Note: WWT = waste water treatment.

Figure 2 illustrates the many opportunities to implement or improve bioenergy production to address the sustainable use of water and soil resources in the long term:

- in lands already under productive forest (1), agricultural
 (3) or urban use (5), the use of harvest residues may be appropriate; and
- in cases where erosion and water/nutrient flows are excessive, such as sloping land (2) and riparian zones (4), woody and perennial bioenergy crops may provide relief.

As in every land use, inputs such as fertilizers and irrigation should be applied judiciously. The inter-related impact of bioenergy systems on land, soil and water require integrated assessments, taking into account other human activities and ecosystem service requirements (IRENA, 2015b; IEA Bio and GBEP, 2016). With regard to forests and trees outside forests (e.g., in agroforestry and dryland woodlands), recent research has identified interesting links between evapotranspiration, cloud formation and overall cooling (Ellison et al., 2017).

The Global Bioenergy Partnership invited scientists and other experts in 2015 to share results and experiences of how the delivery of food, materials and bioenergy is achieved with good management, as well as the improvement in the state of water. The Activity Group included presentations on a variety of positive bioenergy and water relationships in terms of feedstock and geographical distribution (IEA Bio and GBEP, 2016).³⁴

34 For workshop presentations and videos, see www. globalbioenergy.org/programmeofwork/working-group-oncapacity-building-for-sustainable-bioenergy/activity-group-6/pt/

Box 6: The water footprint

Calculating the water used in a product life cycle provides the water footprint (WF) of a product, consisting of three components (Gerbens-Leenes, 2009):

- **Green** WF refers to rainwater that has evaporated during production, mainly during crop growth.
- Blue WF refers to surface and groundwater for irrigation, evaporated during crop growth.
- **Grey** WF is the amount of water needed to dilute pollutants discharged during production into the natural water system to the extent that the quality of the ambient water remains above agreed water quality standards. The grey WF is meant as a proxy for water quality impact.

The bioenergy WF varies by order of magnitude (Figure 3). The methodology for quantifying a WF is neither standardized nor validated by measurement. Some methods take into account the scarcity of water in the location of production. Water use is not consistently allocated to multiple products from a particular feedstock. The recently completed water footprint standard by the International Organization for Standardization (ISO) (ISO, 2014) aims to improve consistency in quantifying water footprints. While water footprint estimates are not sufficient to guide decision-making, they must be complemented with other metrics and evaluation frameworks.

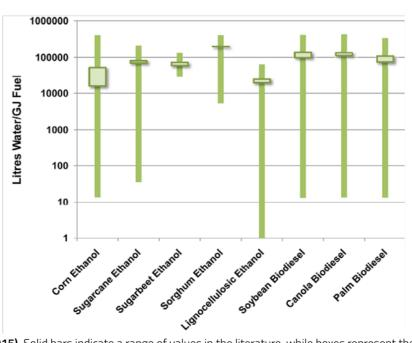


Figure 3: Range of water footprints of selected biofuel pathways

Source: Berndes (2015). Solid bars indicate a range of values in the literature, while boxes represent the difference in median and mean values. Lignocellulosic ethanol includes thermochemical and biological pathways.

3.2.1 Agroforestry and land rehabilitation

The integration of woody perennials (e.g., trees, shrubs, palms, bamboo) with food crops and/or livestock is referred to as **agroforestry**. It can contribute to climate change adaptation and mitigation, improve soil, increase yield and income, and thus strengthen food security (Mbow et al., 2014a). Furthermore, agroforestry allows for producing food, feed and several types of bioenergy while being well suited to smallholder plots in developing countries.

Agroforestry also helps rehabilitate degraded and marginal land (Section 3.3), as recent reviews have shown (Borchard et al., 2017; Mehmood et al., 2017). Research in India (Chavan et al., 2015; Dhyani, 2016), Indonesia (Baral and Lee, 2016) and Sub-Saharan Africa (Mbow et al, 2014b; Sharma et al., 2016), for instance, indicates that agroforestry addresses most of the risks posed by conventional biomass crops and thus plays an important role in sustainable bioenergy production.

In Indonesia, farmers practicing agroforestry are less involved in forest clearing and forest product collection than slash-and-burn farmers, indicating that agroforestry can contribute positively to the conservation of local forests (Rahman et al., 2017). India launched its National Agroforestry Policy in 2014 to mainstream tree growing on farms, helping to meet increasing demands for agroforestry products (e.g., timber, food, fuel) and protect the environment (Gol, 2014). Since the adoption of the policy in 2014, grants have been provided to six states, covering approximately 70,000 hectares in agroforestry.³⁵

Agroforestry implementation, nevertheless, faces issues of intersectoral planning, outreach to small-scale farmers and guidelines for integration with existing traditional silvopastoral community systems (Chavan et al., 2015). Broader adoption of agroforestry is often a matter of an appropriate inclusion of local stakeholders and institutions (Binam, 2017).

3.2.2 Bioenergy as an opportunity to mitigate encroachment

In Sub-Saharan Africa, open rangeland for livestock is increasingly threatened by bush encroachment, which is difficult and costly to control. Here, the use of harvested brushwood for bioenergy can improve land condition while providing energy (EEP, 2017).³⁶ It has been demonstrated that the cost of restoring land degraded by bush encroachment and woody invasive alien plants in Namibia and South Africa can be substantially offset by using cleared biomass for bioenergy, including fuelwood, charcoal and pellets (Stafford et al., 2017). Much land in South East Asia, especially Indonesia, is invaded by *Imperata*, a perennial grass and common weed in the tropics, resulting in fire susceptibility, soil degradation and compaction, low biodiversity and reduced carbon sequestration. Such grasslands are difficult to reforest or use for agricultural purposes unless laborintensive land preparation and management practices are employed. Short-rotation forestry (e.g., with fast growing *Acacia* adapted to the humid tropics) and agroforestry can be used to reclaim such land, as these strategies provide shade which diminishes *Imperata* growth and can outcompete the grass, especially on marginal and degraded soils, resulting in significant soil carbon sequestration (Syahrinudin, 2005).

3.3 Marginal and degraded land for bioenergy

Land degradation is an issue of global concern, although there is uncertainty as to its extent. Estimates of total degraded area varies between 1,000 and 6,000 Mha (Gibbs and Salmon, 2015), with a more recent estimate of 2,000 Mha (GEF, 2016). Estimates for marginal land amount to 2,700 Mha by FAO, of which 1,000 Mha is under forest or built-up, with another 222 Mha in use for arable crops (Alexandratos and Bruinsma, 2012). These global estimates indicate an opportunity to fulfill country pledges in connection with the Bonn Challenge to restore 150 Mha of land by 2020, the New York Declaration on Forests to restore an additional 200 Mha of land by 2030 and the AFR100 effort, the last of which falls within the envelope of these initiatives to restore 100 Mha of land in Africa.

Producing bioenergy feedstock on marginal and degraded land (Box 7) contributes to rural and social development (Wicke, 2011) and improves food security in the long term by creating higher productivity land for future use. This, however, will require biodiversity and social safeguards.³⁷

37 There is a large variety of work on this, so only a few references are provided (Bringezu et al., 2009; FAO, 2014a; Fritsche, Hünecke and Wiegmann, 2005; Fritsche et al., 2014; German et al., 2016; Hennenberg, Fritsche and Herrera, 2010; Lund et al., 2016; GEF and STAP, 2015; Strapasson, 2015; USDOE, 2017; WBGU, 2009; Wiegmann, Hennenberg and Fritsche, 2008).

³⁵ See https://csa.guide/csa/national-agroforestry-policy-of-india 36 Interestingly, there is also potential for brushwood in Sweden; see Ebenhard et al. (2017).

Box 7: What is marginal and what is degraded land?

Marginal land is an area not worth cultivating with food crops because of biophysical or economic constraint (e.g., low soil quality, remoteness from markets, water and salinity stress). The term "marginal" is often used interchangeably with other terms, such as abandoned, unproductive, under-utilized, degraded lands or wastelands (Kang, 2013; Hennenberg, Fritsche and Herrera, 2010). The term "degraded" is a relative term for a temporal dynamic; that is, land that has been more fertile or productive in earlier times, now having lost all or some of its capacity for biomass production due to human (e.g., overgrazing, salinization) or natural (e.g., drought, wind erosion) disturbances.

When considering the use of marginal/degraded land for bioenergy production, careful consideration must be given to existing - often traditional - uses by pastoralists and rural communities, as well as potential biodiversity values. Thus, the mere identification of marginal or degraded land by remote sensing (e.g., satellites) does not suffice.

Studies in China have identified a potential of 59 Mha of marginal land³⁸ suitable for cultivating perennial crops, such as switchgrass and miscanthus (Zhang et al., 2017), representing a bioenergy potential of nearly 20 ExaJoules (EJ) (Li et al., 2017). Approximately 8 Mha of marginal land, mainly in Northeast China and the Loess Plateau, are suitable for miscanthus with a bioenergy potential of more than 1 EJ (Xue et al., 2016). The potential bioenergy from cassava on marginal land under rain-fed conditions in GuangXi Province, Chinam is approximately 2 EJ (Jiang et al., 2015).

Similar analyses were carried out for degraded lands in India, where approximately 14 Mha of marginal and degraded lands have been identified for potential plantation with perennials (Wani, 2012). More recent work suggests 39 Mha of wastelands (Edrisi and Abhilash, 2016) to 46.5 Mha (Patel, Gami and Patel, 2017), corresponding to the findings of India's "Wastelands Atlas" (Gol, 2011). There are regional hotspots in four states (Natarajan et al., 2015+2016), and up to 1 EJ of bioenergy could come from these lands if cultivated with perennials.

Producing bioenergy feedstock on marginal and degraded land contributes to rural, social and economic development by using land with no or little previous productivity (Wicke, 2011) and it improves food security in the long term

38 This figure corresponds to the maximum of 58 Mha of degraded land identified for China (Schweers et al., 2011), and is in good accordance with the range of 20-64 Mha identified in a recent analysis that represents 5 percent of the total land area of China as marginal (i.e., 48 Mha) and 17-18 percent of China's land as rest land (Li et al., 2017). by increasing land productivity for future use. In these circumstances, biodiversity and social safeguards need to be carefully taken into account.³⁹

In Africa, based on the pledges made so far under the AFR100 initiative, a potential of up to 6 EJ has been identified from the planting of SRC on 73 Mha of degraded lands (van Loon, 2017). This is roughly consistent with estimates that 33 EJ of bioenergy may be extracted from degraded land on a sustainable basis if SRC wood or grasses were planted on all 350 Mha pledged for landscape restoration under the Bonn and New York initiatives (IRENA, 2016a).

Degraded lands have also been identified in the United States, for example, with up to 121 Mha (Niblick and Landis, 2016). Extensive planting of switchgrass on these lands could reduce soil erosion in the United States by more than 10 percent (USDA, 2017) and provide a large volume of biomass with positive environmental impact (USDOE, 2017). Analysis of highly saline lands in Spain demonstrates that perennials, such as giant reed, could yield up to 5 (Sanchez, Curt and Fernández, 2017).

Marginal lands may be suitable either to grow SRC or perennial grasses native to these lands, which are better adapted to poor soil. Energy crops grown on marginal lands will not only provide cellulosic biomass without competing with food crops; they will assist in reclaiming those lands and in their mitigation potential without posing food security risks.⁴⁰ A recent overview of bioenergy crops suitable for marginal and degraded lands and their respective energy potentials clearly indicates that these present a valid option in many parts of the world (Mehmood et al., 2017).

39 See for example FAO 2014b; Fritsche and Iriarte, 2014; German et al, 2016; Thrän and Fritsche, 2016; USDOE, 2017; WBGU, 2009). 40 Perennial biomass crops improve soil carbon stock (Berhongaray, 2017; Chimento, Almagro and Amaducci, 2016; Dhyani, 2016; Ferchaud, Vitte and Mary, 2016; Georgiadis et al., 2017; Harris et al., 2017; Jungers et al., 2017), thus sequestering carbon. It also enhances biodiversity in agricultural landscapes (Carlsson et al., 2017; Haughton et al., 2016; Verheyen et al., 2014) and improves ecosystem services (Blanco-Canqui, 2016). Perennials on marginal land have been tested successfully,⁴¹ especially *miscanthus* (Barth et al., 2016) in various countries, including China (Liu et al., 2016; Xue et al., 2016), the European Union (EU) (Lewandowski, 2016), Serbia (Djordjevic, Milosevic and Milosevic, 2016) and the United Kingdom (McCalmont et al., 2017). Furthermore, not only grasses (e.g., switchgrass) and SRC (e.g., poplar, willow) but also forbs, such as *Sida hermaphrodita*, are suitable for cultivation on marginal land (Nabel et al., 2016). While soil quality can be improved with SRC or perennial grasses (thus increasing soil organic matter, soil structure and biodiversity), scientific research contributes to the improvement of soil productivity, as it does in Brazil (Langeveld and Quist-Wessel, 2014).

Total global potential energy production on degraded lands, outside of crop, forest or pastoral land, is around 25 EJ (grassy biomass) and 32 EJ (woody biomass), with lightly degraded soils excluded, since these soils are potentially suitable for subsistence production (Nijsen et al., 2012).⁴² This agrees with other studies (Pogson, Hastings, Astley and Smith, 2013). The technical potential for bioenergy from salt-affected land is estimated at 56 EJ, and 32 EJ of bioenergy could come from degraded land (i.e., a total of 90 EJ (Wicke, 2011)). The global **economic** potential of bioenergy from salt-affected soil is 21 EJ at a cost of 2 \in /GJ, increasing to 53 EJ at a cost of 5 \in /GJ (Wicke, 2011).

Besides SRC and perennial grasses, bamboo grows on marginal land in India for biomaterials, with processing residues used for bioenergy (Patel, Gami and Patel, 2017). In Indonesia, intercropping of castor beans has shown great potential to improve agriculture land productivity and biodiversity (Jaya et al., 2014). There is significant potential to harness an alternative form of photosynthesis, crassulacean acid metabolism to produce bioenergy in arid and semi-arid areas. For example, *Opuntia ficus-indica*, *Euphorbia tirucalli, agave* and *prickly pear* (a fast-growing cactus native to Mexico) are judged to be potential bioenergy feedstocks (Mason et al., 2015; Davis et al., 2017; Santos et al., 2016).

41 There are also various plants for sustainable **phytoremediation** of contaminated land (Abhilash, 2016; Pandey, 2016), of which especially perennials such as miscanthus, reed canary grass and switchgrass have been analyzed in many countries, as in India (Sinha, 2013), Indonesia (Borchard et al., 2017), Italy (Pulighe et al., 2016), Latvia (Rubezius, Venslauskas and Kidikas, 2016), Poland (Radwanska et al., 2016), Ukraine (Pidlisnyuk et al., 2016), the United Kingdom (Jiang et al., 2015), and the United States (Niblick and Landis, 2016; USDA, 2017).

42 Most of the degraded land with potential for energy crops is located in developing countries. Part of this land may be in use for rural livelihood or pastoral activities. Thus, not all lands should be regarded as idle resources (Nijsen, 2012). Nevertheless, this sort of land may benefit most from bioenergy-driven investments and provide transitional pathways for the farmers who are under pressure to over-use their land, as highlighted above. Findings from recent research indicate that marginal and degraded land offer a significant potential for sustainable bioenergy production in many parts of the world.⁴³ Cultivation on poor soil, however, typically leads to low productivity and **higher feedstock costs** compared to cultivation on more fertile soil (GEF and STAP, 2015), with local markets likely to be restrictive. Thus, bioenergy from marginal and degraded land is not only subject to sustainability safeguards but also to regulatory land use restrictions or economic incentives.⁴⁴

3.4 Land-sparing approaches: substantial bioenergy potential

In view of concerns that bioenergy production may compete with food production and lead to GHG emissions from land use change, IRENA (2016) has explored the potential to expand bioenergy production *without competing with food production or causing land use change*, by

- more thorough collection of agricultural residues, as well as freeing of land for bioenergy crops (especially high yielding wood or grass species) through sustainable intensification (higher food crop yields and more efficient livestock husbandry),
- landscape restoration (pursuant to Bonn Initiative and New York Declaration pledges to restore 350 Mha of degraded land), and
- reduction of waste and losses in food chains (which amount to roughly one-third of all food produced for human consumption).

IRENA has found that this could "free" over 2,000 Mha of land (550 Mha from higher crop yields, 950 Mha from more intensive use of pastureland, 270 Mha by reducing food waste).

43 There is extensive ongoing research on biomass from degraded land, for instance in the EU, including INTENSE (intensify production, transform biomass to energy and novel goods and protect soils), Phyto2Energy (phytoremediation-driven energy crop production on heavy metal degraded areas as local energy carrier) and SEEMLA (sustainable exploitation of biomass for bioenergy from marginal lands in Europe). For EU global activities on sustainable land, see EC (2016a).

44 For example, Jatropha is a perennial plant that grows on marginal/ degraded land with low water requirements, promising low-ILUC biofuel. Much Jatropha cultivation, however, has taken place on arable land as, without regulatory restrictions or subsidies, the economic logic of "producing most on best land available" will not deliver on implementing crops on marginal/ degraded land but on more fertile land, with respective implications for food security and GHG emissions. Assuming yields of 10 t/ha and energy content of 15 GJ/t, some 300 EJ of primary bioenergy could be provided. Converted to 240 EJ of electricity and heat at 80% efficiency, or 120 EJ liquid transport fuel at 40% efficiency, this bioenergy could greatly expand energy access in developing countries or meet a large share of the world's transport fuel needs (IRENA, 2016).

3.5 Non-biomass renewable energy and the food-landwater nexus

Besides bioenergy, other RE sources play a key role in agricultural and food production systems (Box 8). One example relevant for many semi-arid and arid areas of the world is the improved use of scarce water resources by using PV and small wind systems for small-scale irrigation (Rockström et al., 2017). Solar-powered drip irrigation significantly augments household income and enhances food security by conserving water, improving power reliability, and conserves land and space (Burney et al., 2010). The Indian project, Solar Power as a Remunerative Crop (SPaRC), offers farmers a guaranteed buy-back of surplus solar power they produce, provided they are connected to the electricity grid. SPaRC is in pilot operation in the sun-rich state of Gujarat.⁴⁵ In addition, the Smart Villages initiative (http://e4sv.org) demonstrates best practices for integrating RE into production landscapes while being economically attractive.

RE systems for rural electrification are not only relevant for residential uses (e.g., lighting); they also benefit food processing (e.g., solar cooling and refrigeration), which can reduce food loss in value chains and, thus, improve land use efficiency. Similarly, RE can play a role in desalinizing water to improve food and water security, as well as generate sustainable energy.⁴⁶

45 See https://csa.guide/csa/solar-power-as-a-remunerativecrop-sparc

Box 8: Energizing agriculture

Expanding access to clean energy in low-income countries is a key component of global development efforts to address energy poverty and food insecurity, and it contributes to achieving several of the SDGs (Table 1). Nevertheless, there are significant barriers that hinder the integration of clean energy technology in agriculture development. Powering Agriculture (https://poweringag.org) is a joint initiative of donors and private enterprises that utilizes a cross-sectoral nexus approach to concurrently focus on the energy and agriculture sectors while providing technical, business acceleration, financing and policy support to its innovators and other stakeholders.

On a broader scale, RE systems are proposed for deserts in the energy landscape, combining wind and solar electricity to serve national and international demands.⁴⁷ As these proposals face challenges in terms of infrastructure cost and transboundary cooperation, their near-term implementation appears unrealistic, although the deployment of large-scale CSP plants, for instance in Morocco, is well under way. This dynamic, together with the grand scale of the renewable resources in African and Asian deserts indicates that RE systems play a massive role in decarbonizing the global energy system while using un-productive land.⁴⁸

47 The DESERTEC consortium aims at producing renewable electricity in the Sahara to serve Northern Africa and export markets in Europe (http://www.desertec.org), and the GOBITEC Initiative, which aims to make use of the Gobi desert to generate renewable electricity for Asia (https://gobitecdotorg.wordpress. com).

48 On a small scale, the Sahara Forest Project combines the rehabilitation of land with renewable energy, food and water (from salt water) production (http://saharaforestproject.com).

⁴⁶ In the short term, however, the largest impacts of RE on water resources should be expected from displacing water-intensive coal mining, fracking and oil sands production.

4. LAND USE PLANNING AND MANAGEMENT FOR RENEWABLE ENERGY SCALE-UP

4.1 Land use conflict and renewable energy development

The previous section indicates that RE can, in some cases, make landscapes more resilient to climate change, especially through agroforestry that combines wood and food crops (Section 3.2) and solar irrigation, drying and refrigeration to reduce food loss (Section 3.4).

Increasing RE deployment also creates conflict over the use of land for energy production.⁴⁹ Recent analyses indicate that bioenergy production may severely harm biodiversity, as half of its global potential is concentrated **within** the top biodiversity areas (Santangeli et al., 2016). The potential biodiversity impacts from wind and solar are generally less than those from bioenergy in that two-thirds of the energy generation potential from solar and wind falls **outside** of the top biodiversity areas (Santangeli et al., 2016).

There are many strategies **to avoid or mitigate** potential conflict over solar deployment and lands productively used for other purposes, especially **co-locating** renewable energy systems with food production (e.g., agroforestry, intercropping, among others (Section 3.2)). There also is a large stock of contaminated land unsuitable for agriculture, allowing the application of solar and wind without negative land use effects (Hartmann et al., 2016).⁵⁰ For biodiversity-compatible solar development, California implemented its Desert Renewable Energy Conservation Plan,⁵¹ which is under way for large-scale CSP plants in Kenya (Gathu, Odera and Waithaka, 2017).

With regard to conflicts between bioenergy and other land uses that impact biodiversity and local communities, the concept of Agro-Ecological Zoning (AEZ) is one way to resolve tradeoffs through appropriate land use planning (Box 9). This approach has been pioneered in Brazil and is now used in other countries such as Mozambique.⁵²

49 Risks to global biodiversity from fossil-fuel production, however, exceed those from biofuel production (Dale, Parish and Kline, 2014). Much of the petroleum exploration activities are projected to occur in remote, fragile terrestrial ecosystems that would remain relatively undisturbed if not for interest in fossil fuel production. In contrast, future biomass production for biofuels is located in areas already substantively impacted by human activity (Dale, Parish and Kline, 2014).

50 See Footnote 19.

51 See http://www.drecp.org/documents

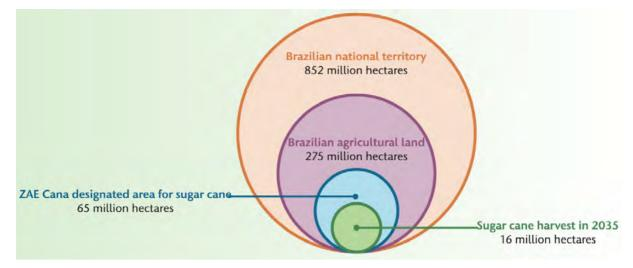
52 The AEZ approach originates from having considered land assessments to determine suitable areas for crops by applying spatially-explicit models, such as geographic information systems (FAO, 1978). It was further developed in collaboration with the International Institute for Applied Systems Analysis (Fischer et al., 2006).

Box 9: Agro-Ecological Zoning (AEZ) in Brazil

In response to concerns that increased biofuel production could displace other agricultural activities and contribute to deforestation, Brazil adopted the Agro-Ecological Zoning (AEZ) approach to identify suitable areas for bioenergy feedstock expansion, taking into account economic, environmental and social aspects and constraints.

In 2007, the Government of Brazil commissioned an AEZ of sugarcane (Zoneamento Agroecológico da Cana, or ZAE Cana (EMPRAPA, 2010a)), followed by palm (EMPRAPA, 2010b), to keep it from encroaching on the Amazon forest region. AEZ work was led by the Ministry of Agriculture (through its research agency, EMBRAPA) and the Ministry of the Environment, and is supported by several other federal agencies and universities. These programs were translated into law through presidential decree (GoB, 2009, 2010) - which exclude the Amazon and the Pantanal and Paraguay River Basin - for sugarcane plantations by barring farm loans for sugarcane and denying environmental permits for new sugar or ethanol plants in these regions.

ZAE Cana has identified underutilized pasturelands where sugarcane production could be sustainably expanded, for instance by increasing cattle densities on other pastures (Andrade and Miccolis, 2011). Under its guiding criteria, 7.5 percent of Brazil's national territory is suitable for sugarcane production (Figure 4) and only 25 percent of this potential area is expected to be utilized for sugarcane in the next 20 years (IEA and FAO, 2017). Meanwhile, the AEZ approaches in Brazil also address eucalyptus, which may serve as a feedstock for woody bioenergy export (IINAS and CENBIO, 2014). Figure 4: Agro-ecological zoning: designation of land suitable for sugarcane production in Brazil



Source: IEA and FAO (2017).

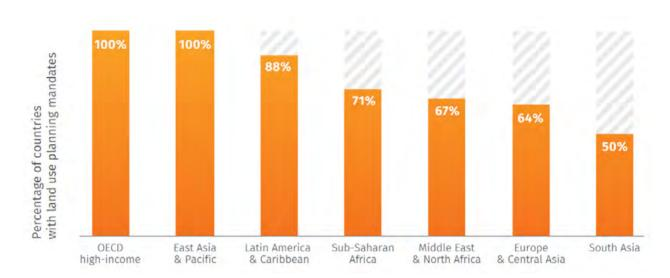
FAO has produced and refined guidelines and tools to assess the local, regional and national impact of bioenergy feedstock production projects, to be used before and after project implementation.⁵³ Another key tool to ensure that land rights are respected and enforced is the *Voluntary Guidelines on the Responsible Governance of Tenure of Land, Fisheries and Forests in the Context of National Food Security* (CFS, 2012), which encourage the periodic review of agreements, ensuring that they are properly understood and that indigenous people and other vulnerable groups are provided with information and support so they can participate effectively.

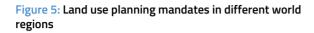
53 See, for example, Fritsche et al. (2010b); FAO and UNEP (2011); Beall, Cadoni and Rossi (2012), Rossi (2012) and FAO (2014b). Certification schemes (Section 6.2) often refer to best practices in management. Such best management practices assist farmers to achieve higher yields as well as higher incomes, both of which contribute to an improved food security status.

For onshore wind development, many countries use zoning strategies to avoid conflict with avifauna and biodiversity in general, aesthetic considerations in landscapes, and regulations for noise pollution (e.g., distance to settlements, see IEA, 2014). Similar approaches have been developed for offshore wind siting, e.g., in the North Sea (EEA, 2009).

4.2 Land use planning and renewable energy development

These approaches to harmonize large-scale and decentralize RE deployment with land use require planning. Current practices in that regard are regionally and significantly different (Figure 5).





Source: World Bank (2017).

Land use planning encourages the assessment of current and potential land uses in a territory and the adoption of those that best meet people's needs, while safeguarding valuable resources for future generations. Soil quality data provide useful information for governments, farmers and other stakeholders to monitor the impact of agricultural activities and inform land management decision-making and farming practices. While land use planning is mandated in all high-income member countries of the Organisation for Economic Co-operation and Development, as well as in East Asian and Pacific countries, it is less common in other regions such as Africa and South Asia, except Nepal and India (World Bank, 2017). In India, where land use planning is regulated by state-level governments, two states (i.e., Odisha and Maharashtra) mandate developing land use plans. India is also implementing a national soil monitoring program that aims to provide farmers with relevant data (World Bank, 2017). With regard to energy and land use, it is important to differentiate between the centralized (non-renewable) technologies that require fuel and other resources to be delivered to the production facility and distributed RE technologies that rely on either on-site fuel and/or use the energy locally, significantly reducing the need for transportation and transmission infrastructure. Land use planning should consider the implications of the entire life cycle of different technologies and fuels (Kaza and Curtis, 2014). An important example combining land use planning with bottom-up activities to rehabilitate degraded land and to provide more ecosystem services is the Great Green Wall in Northern Africa (Box 10).

Box 10: The Great Green Wall for the Sahara and the Sahel Initiative

In 2007, 11 African countries adopted the Great Green Wall for the Sahara and the Sahel Initiative (GGWSSI), and in 2012, a harmonized strategy for the GGWSSI was adopted (AU, 2012).⁵⁴ Today, many Sahelian and Saharan countries (Algeria, Burkina Faso, Chad, Djibouti, Egypt, Eritrea, Ethiopia, the Gambia, Mali, Mauritania, Niger, Nigeria, Senegal, Sudan), as well as various international partners, United Nations entities, non-government organizations and the scientific community are involved in the GGWSSI, including the EU Delegation to the African Union Commission (FAO, 2016b).

The GGWSSI's aims do not relate to "a wall of trees" crossing the Sahara; rather, it provides multisector initiatives and interventions to ensure natural resource conservation and protection with the aim of fighting poverty. Its goal is an integrated development of economically valuable plant species adapted to drought conditions, as well as basic social infrastructures managed by local inhabitants (individually or in groups), private producers, local authorities or forestry services (Bellefontaine et al., 2011). It reflects a policy vision about a "green, fertile and prosperous Africa rid of famine and images of malnourished children" (AU, 2012), aiming at reversing land degradation trends by 2025 and transforming the Sahara and the Sahel into rural production and development hubs by 2050 (UNCCD, 2016).

Today, approximately 15 percent of the targeted 7,000 kilometers of trees has been planted (Palmer, 2016). Senegal has reclaimed more than four Mha of land along the Great Green Wall. They have planted more than 27,000 ha of indigenous trees that do not require watering. Many animals that had disappeared from those regions are reappearing — animals such as antelopes, hares and birds which, for the past 50 years, were not seen.



Figure 6: Participating countries and focus areas of the Great Green Wall

Source: UNCCD (2016).

54 For details, see http://www.greatgreenwallinitiative.org

The GGWSSI also has raised interest in Southern Africa for a Great Green Wall for Southern Africa (World Bank, 2016).⁵⁵ Earlier activities on a Great Green Wall for China (Bellefontaine e al., 2011) indicate that the concept is not only an African one, and that much learning on appropriate and sustainable implementation which, like Africa, will be required in China (Jian, 2016).

55 See also http://clubofmozambique.com/news/southern-africajoin-great-green-wall-august-30-2016/

5. LAND DEGRADATION NEUTRALITY AND SUSTAINABLE ENERGY FOR ALL

The previous sections indicate that the linkages between RE development and land use are substantial, and that activities such as agroforestry, phytoremediation and use of degraded land for bioenergy are instrumental to improve land use in the future. These activities appear as potential contributions to achieve land degradation neutrality (LDN), reflecting SDG target 15.3 and contributing to SDG 7 and the United Nation's goal of Sustainable Energy for All. Producing sustainable bioenergy while **restoring degraded land** offers significant potential (Section 3.2), although it may face economic challenges due to high investments for preparing initial cultivation and developing infrastructure. Thus, it is worth taking into account how SDG target 15.3 on LDN may drive other SDGs (Figure 7).

Figure 7: Sustainable Development Goal target 15.3 as a catalyst to achieve other goals and targets



Source: Akhtar-Schuster et al. (2017)

The **centrality of land** in addressing a number of sustainable development challenges has now been politically recognized (including challenges relating to poverty, food, water and energy security, human health, migration, climate change mitigation, biodiversity loss and so on (Akhtar-Schuster 2017). It matches the core role of (bio)energy and its linkages to land (Table 1). Thus, the implementation of the LDN target may help to realize the sustainable bioenergy potentials from degraded land, and vice versa.

Box 11: What is land degradation neutrality?

Sustainable Development Goal target 15.3 ("By 2030, combat desertification, restore degraded land and soil, including land affected by desertification, drought and floods, and strive to achieve a land degradation-neutral world") introduces the land degradation neutrality (LDN) concept. LDN strives to maintain or enhance the land resource base and the ecosystem services that flow from it. LDN encourages a dual-pronged effort in sustainable land management to reduce the risk of land degradation, combined with effort in land restoration and rehabilitation to counteract the impacts of land degradation. The Conceptual Framework of the United Nations Convention to Combat Desertification for LDN (Orr et al., 2017) intends to provide a scientifically sound basis for planning, implementing and monitoring LDN. The conceptual framework presents principles to govern implementation of LDN, summarized as follows:

- Maintain or enhance land-based natural capital, protect the rights of land users, and respect national sovereignty.
- For neutrality, the LDN target equals (is the same as) the baseline. Neutrality is the minimum objective: countries may elect to set a more ambitious target.
- Integrate planning and implementation of LDN into existing land use planning processes, and counterbalance
 anticipated losses in land-based natural capital with interventions to reverse degradation to achieve neutrality.
- Manage counterbalancing at the same scale as land use planning, with "like for like" (counterbalance within the same land type).
- Balance economic, social and environmental sustainability, and base land use decisions on multi-variable assessments, considering land potential, land condition, resilience, social, cultural and economic factors.
- Apply the response hierarchy in devising interventions for LDN: Avoid > Reduce > Reverse land degradation.
- Apply a participatory process: include stakeholders, especially land users, in designing, implementing and monitoring interventions to achieve LDN.
- Reinforce responsible governance: protect human rights, including tenure rights; develop a review mechanism; and ensure accountability and transparency.
- Monitor using the three UNCCD's land-based global indicators: land cover, land productivity and carbon stocks, and use the "one-out, all-out" approach to interpret the result of these three global indicators.
- Use additional national and sub-national indicators to aid interpretation and to fill gaps for ecosystem services not
 covered by the three global indicators, and apply local knowledge and data to validate and interpret monitoring data.
- Apply a continuous learning approach: anticipate, plan, track, interpret, review, adjust, and create the next plan.

Fundamental to the LDN conceptual framework is the integration of planning for LDN into existing planning processes, as well as the "like for like" approach that requires counterbalancing gains and losses to occur within the same land type. Both have high relevance for energy, as decarbonization will require a massive expansion of RE systems (and respective planning (Section 4.2)). There is much opportunity to restore degraded land through biomass development (Section 3.2.1 and Section 3.3) and to avoid degradation (Section 3.2.2). In the further implementation of the LDN approach (Kust, Andreeva and Cowie, 2016), such options should be taken up.

The ambition of SDG 15.3 (LDN), together with SDG 7 (sustainable energy for all) is to achieve targets by 2030. Now is the time to consider integrated planning for the LDN-supportive development of renewable energy and to reflect on and implement appropriate policies. The following section addresses policies and related governance issues.

6. POLICIES AND GOVERNANCE ADDRESSING LAND-ENERGY LINKS

SDGs, with their targets for sustainable land use and sustainable energy for all, provide the **normative base** for all countries to consider, formulate and implement policies that will achieve these targets. On the road to 2030, the prospective SDG review process by the United Nations High-Level Political Forum intends to convey the extent to which national governments have been successful and where further action may be needed.

There are already examples of how countries should deal with linking land and energy under a sustainability perspective (Section 6.4), and where some private sector activities now exist (Section 6.5), as well as the critical role of civil society (Section 6.6). Before presenting these examples, the issues of measurement (Section 6.1), standards (Section 6.2) and policy coherence (Section 6.3) are addressed.

6.1 Measuring success: land-energy policy indicators

With the SDGs and their 169 targets, the question of how to measure their achievement is important. For the SDGs and targets that relate to energy and land (Table 1), separate indicators are being proposed by the Inter-Agency and Expert Group on SDG Indicators (UNSD, 2016, 2017); that is, the interlinkages of energy and land are not yet reflected.

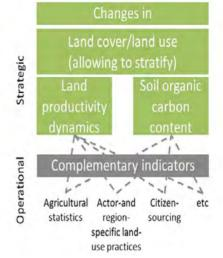
The land indicators for Target 15.3 (LDN) will require **complementary** measurements on the country/regional level (Figure 8). These activities should be combined with, for instance, the country-level sustainability indicators of the Global Bioenergy Partnership (GBEP, 2011) that encompass LUC and soil organic carbon, providing data on the energy mix, including renewable energy sources and their employment numbers. Furthermore, the role of GHG reporting to the United Nations Framework Convention on Climate Change with regard to the revised requirements under the Paris Agreement on GHG emissions from land use and land use change should be explored.

To facilitate an integrative approach, countries should select respective indicators for the **national implementation** of SDGs, and for this, multi-stakeholder participation is essential, as the value-based character of sustainability requires the full participation of all affected.

In combining the metrics for energy (SDG 7) and land (SDG 15), decision-makers, policy-makers and civil society active in monitoring the SDG implementation should explicitly **identify potential trade-offs between energy and land** and report on synergistic implementation, for instance by using bioenergy as a driver for restoring degraded land. This could allow for additional indicators for food (SDG 2), water (SDG 6), sustainable consumption and production (SDG 12) and climate change mitigation (SDG 13). An integrated

approach would be in the spirit of the "energy- food- landwater nexus" (Fingerman et al., 2011; IRENA, 2015b; Mirzabaev et al., 2014; OECD, 2015; UNCCD, 2015), and support the aspiration of SDGs to avoid the silo approach (Weigelt and Müller, 2016).

Figure 8: Land indicators for Sustainable Development Goal 15.



Source: EEA, GLTN, GLII and IASS (2015)

6.2 Standards and certification for sustainable land use

To avoid negative tradeoffs between energy development and land use, sustainability requirements for projects (and their finance) in the form of standards and respective certification are discussed (UNFSS, 2014a, 2014b), and they are already being implemented for biofuels in some countries (Section 6.4). This is especially so for bioenergy.⁵⁶

With regard to biofuels, it has been suggested that guidelines for sustainable biofuel development be adopted by countries and used to evaluate the impact and viability of biofuel policy (HLPE, 2013), and that applying sustainability guidelines to bioenergy will help to achieve near- and long-term goals to eradicate hunger (Kline et al., 2017).

There is a significant variety of approaches taken by governments, business, civil society and researchers, and these are partially implemented at different levels (UNFSS, 2014a+b), some of them mandatory although most voluntary (Figure 9). This has raised concerns of the proliferation of standards and schemes that may lead to uncertainty and confusion among market actors.

56 An overview of biomass-related sustainability standards is provided in the literature (Fritsche. 2005-2014; Hunt et al., 2006; Meyer et al., 2016; Robledo-Abad et al., 2017; Thrän and Fritsche, 2016; UN-Energy, 2007; van Dam, 2008-2015; WBGU, 2009) In sustainable schemes for bioenergy, land aspects are highly relevant (Iriarte et al., 2015), as there is a close relationship to GHG emissions (Box 1), biodiversity, livelihoods and soil. Still, the consideration of land use is not a standard component of "green electricity" and certification systems, and land issues are generally omitted in standards for renewable energy financing, except for bioenergy.

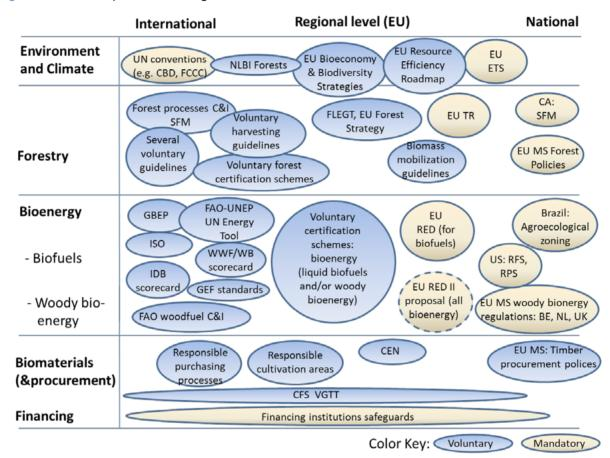


Figure 9: Sustainability schemes relating to biomass and land

Source: Iriarte et al. (2015).

Notes: CBD = Convention on Biological Diversity; FCCC = United Nations Framework Convention on Climate Change; NLBI = Non-Legally Binding Instrument on All Types of Forests; EU = European Union; ETS = EU Emissions Trading System; C&I = criteria and indicators; SFM = sustainable forest management; FLEGT = Forest Law Enforcement, Governance and Trade; EUTR = EU Timber Regulation; CA SFM = Canadian Sustainable Forest Management; MS = member states; GBEP = Global Bioenergy Partnership; FAO = Food and Agriculture Organization of the United Nations; UNEP – United Nations Environment Programme; UN = United Nations; ISO = International Organization for Standardization; WWF = World Wildlife Fund; WB = World Bank; RED = Renewable Energy Directive; US = United States; RFS = United States Renewable Fuel Standard; RPS = Renewable Portfolio Standards; IDB = Inter-American Development Bank; GEF = Global Environment Facility; BE = Belgium; NL = Netherlands; UK = United Kingdom; CEN = European Committee for Standardization; CFS = Committee on World Food Security; VGGT = Voluntary Guidelines on the Responsible Governance of Tenure of Land, Fisheries and Forests. This may change, however. For instance, private sector representatives at the annual World Bank Land and Poverty Conference 2015 called for the creation of a Roundtable on Sustainable Land as a platform to develop a certification standard on Good Land Governance (Myers, 2015). There is growing awareness of land-related problems in bio-based value chains (Section 6.5), and the implementation of SDG 15 could be a key driver to broaden such awareness beyond the biomass community into the larger renewable energy sphere, as well as agriculture. To what extent a global standard for sustainable land use could be conceived and implemented has been the issue of a research project (Box 12), concluding that this should be viewed as an evolving issue, and contributions to that evolution should be part of a broader international process in which research and agenda-setting would be key short-term activities.

To mainstream land use into the energy realm, the UN Rio Conventions (CBD, UNCCD and UNFCCC) should intensify collaboration and seek synergies in joint communication, especially at the level of UN-related scientific bodies (CBD's Intergovernmental Science-Policy Platform on Biodiversity and Ecosystem Services, UNCCD's Science-Policy Interface, FAO's Intergovernmental Technical Panel on Soils, UNEP's International Resource Panel, among others).

This may help to substantiate the scientific base for a more coherent, global standard on the use of sustainable land and its respective certification.

Box 12: Land use and (global) governance: Results from GLOBALANDS

GLOBALANDS¹ has identified three key approaches to improve governance of global sustainable land use:

- Activities to strengthen sustainable land use aspects within existing global governance systems, such as UN [United Nations] conventions and their respective protocols and implementation programs.
- Better **safeguarding** of sustainable land use for projectlevel financing of bi- and multilateral development agencies and bodies, with corresponding action for private banks.
- Developing and implementing socially inclusive and actor-oriented systemic indicators for sustainable land use to support negotiating the SDGs [Sustainable Development Goals], and to improve safeguarding.

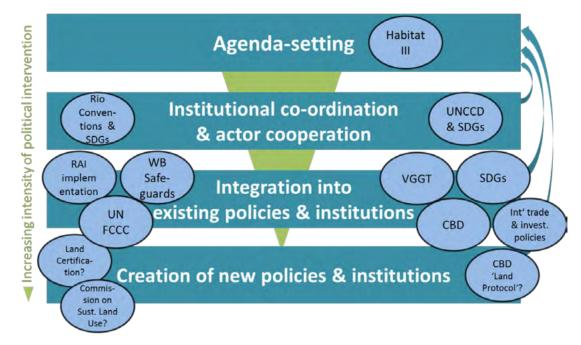
GLOBALANDS has further elaborated **pathways** to strengthen the governance of sustainable land use (Figure 10).

Another key finding of GLOBALANDS is that environmental and social issues of land use should not be viewed as competing but rather as **mutually reinforcing** dimensions of sustainable land use; that is, a focus of future policies should be on integrating these pillars, as well as on collaboration between respective bodies and organizations. To operationalize land tenure and land right aspects in indicators, GLOBALANDS assumes that the Voluntary Guidelines on the Responsible Governance of Tenure of Land, Fisheries and Forests in the Context of National Food Security (CFS, 2012) serve as a framework.

1 This transdisciplinary, three-and-a-half-year project was sponsored by the Government of Germany, and benefits from many international contributions; see www.globalands.org

The GLOBALANDS pathways to strengthen international sustainable land use policy (Figure 10) can overlap and most pathways implicitly involve agenda-setting (Pathway 1). For instance, integrating sustainable land use concerns into pre-existing regulations (Pathway 3) may result in the creation of a new, self-standing standard (Pathway 4). The four pathways can be pursued by governments as well as by non-governmental actors and by public-private networks, either voluntarily or mandatorily as legally non-binding or binding.

Figure 10: Pathways for strengthening international sustainable land use



Source: Fritsche et al. (2015).

Notes: SDG = Sustainable Development Goals; UNCCD = United Nations Convention to Combat Desertification; RAI = Responsible Agricultural Investments; WB = World Bank; VGGT = Voluntary Guidelines on the Responsible Governance of Tenure of Land, Fisheries and Forests; UNFCCC = United Nations Framework Convention on Climate Change.

6.3 Policy coherence as a prerequisite

The policy landscape for land use is, as indicated, quite complex at the local, regional, national and international levels, and the energy landscape is a similar multi-level and multi-actor realm. To incorporate these various landscapes into a unified and coherent structure, it will require a Herculean task that is beyond the capacity of current institutions. Sectoral cooperation, nevertheless, is feasible, as demonstrated in the numerous examples documented in this paper.

The implementation of SDGs and their targets requires every country to "enhance policy coherence for sustainable development" – integral to implementation (SDG target 17.14). "Policy coherence is critical to capitalise on synergies among SDGs and targets, between different sectoral policies, and between diverse actions at the local, regional, national and international levels" (OECD, 2016:3).

With that in mind, the short-term objective of policies that address energy-land linkages should be viewed as a matter of raising awareness of those links and substantiating respective scientific knowledge. Furthermore, governance through "loose" arrangements should be taken into account, such as the intersectoral cooperation of national ministries, joint projects with UN entities, and the development and implementation of voluntary guidelines and agreements between governments, businesses and civil society (IASS, 2015).

6.4 Examples of government policy

Most countries have licensing and siting regulations in place to consider the **local** direct land use effect of a coal power plant, solar PV panels or wind farm. Many have implemented energy policies that foster RE systems, although few have linked them with land regulations, with fewer having considered the indirect and wider impacts of energy systems. The one exception is **biofuels**. Several EU member states – including the EU in its entirety – Switzerland and the United States have introduced comprehensive requirements on the sustainability of biofuel feedstock and its conversion, with the core elements of GHG emission reduction and appropriate land use. Developing countries, such as China and South Africa, have biofuel mandates that exclude food crops, such as maize, due to food security considerations.

The EU's 2009 Renewable Energy Directive (RED), which requires all member states to achieve a 10 percent renewable transport fuel share by 2020 (EU, 2009), failed to consider indirect land use changes at inception (Box 1), instead banning biofuel feedstock that originated from land converted to feedstock cultivation subsequent to 1 January 2008, and from biodiversity-rich grassland and primary forests. In the 2015 RED revision, the EU introduced a cap of 7 percent on biofuels from food crops for the 2020 renewable transport fuel target of 10 percent to reflect possible ILUC risks (EU, 2015).⁵⁷ The European Commission's 2016 proposal for a RED recast further reduces this cap to 3.7 percent by 2030 (EC, 2016b, 2016c), and is significant as it extends the scope of sustainability requirements to include **all** bioenergy.⁵⁸

Several European countries, as well as many bilateral and multilateral development programs, have regulations designed to promote sustainable sourcing of bioenergy feedstock. Germany's renewable electricity law had originally promoted land-intense biogas electricity derived from crops such as maize, although this was changed in 2012: Biogas from residues and waste is now the focus. Belgium, Denmark, the Netherlands and the United Kingdom also have sustainability requirements for bioenergy which, to some extent, reflect land use issues albeit not explicitly.

A similar pattern exists for government policies regarding the financing of renewable energy in broad terms, domestic and internationally. Bilateral and multilateral development banks⁵⁹ and specific funds, such as the Global Environment Facility and the Green Climate Fund have safeguarding policies for RE investments. These include the requirement of an environmental impact assessment at the project level. The assessments consider direct land use effects as part of the environmental analysis, excluding the off-site impacts of project life cycles.

57 Much of this quota, however, comes from imported soybean and palm oil, resulting in possible food security impacts (Section 3.1.3). Crop calories used for biofuels increased from 1 percent to 4 percent between 2000 and 2010 (Cassidy et al., 2013). In Argentina, soybean biodiesel production reached 2.7 million tons in 2016, 50 percent more than the previous year. Argentina is expected to resume soybean exports to Europe following a court ruling that ended anti-dumping duties (Sapp, 2016), and soybean oil is projected to supply approximately 10 percent of the EU's biofuel production by 2020 (Laborde, 2011).

58 Note that the 2016 RED recast proposal is still being negotiated between the European Parliament, Council (representing member states) and European Commission. A final decision is expected in late 2017.

59 Most notable are the World Bank and its private sector investment arm, the International Finance Corporation, as well as the multilateral regional development banks, including the Asian Development Bank, African Development Bank, European Bank for Reconstruction and Development, European Investment Bank and Inter-American Development Bank. Furthermore, most bilateral banks and a multitude of national agencies and aid development programs are active in supporting RE projects, with many having environmental and social safeguard policies similar to those of the World Bank/International Finance Corporation.

6.5 Private sector initiatives

Given the lack of awareness and governance in terms of the land-energy nexus, there are few private sector activities that explicitly address these links (Klink and Wolff, 2015). One is the promising dynamic in biomass-related value chains, such as deforestation-free policies and sustainable biomass sourcing.⁶⁰

Given that RE systems are growing at a global scale (IEA, 2016; REN21, 2016), land-related issues will gain prominence, civil society (Section 6.6) and the scientific community will continue to highlight tradeoffs. On the road to becoming more mainstream, RE businesses will need to consider and balance stakeholder and shareholder interests, as occurs in the biomass-related value chains and in the divestment campaigns that target fossil-fuel industries.

In general, there remains a disassociation between private sector sustainable energy activities and those relating to land.⁶¹ Interestingly, the Finance Initiative "principles for positive impacts finance" under the United Nations Environment Programme (UNEP-FI, 2017) omit reference to land, and the work program of the World Business Council for Sustainable Development continues to isolate energy activities from those of agriculture, food and land.⁶² This clearly demonstrates that the interlinkages of energy and land are yet to be mainstreamed into private sector activities.

60 A large variety of biomass-related voluntary sustainability standards and certification schemes are in place, most of which were initiated and governed by a mix of civil society and private sector stakeholders (van Dam, 2008-2015; Iriarte et al., 2015). The Roundtable on Sustainable Biomaterials currently provides the most comprehensive standards with a rather elaborate concept in terms of dealing with land-related issues (www.rsb. org). With regard to the private sector, the Sustainable Biomass Program primarily represents large electric utilities in Europe, having developed a comprehensive certification system for woody material used for co-firing (https://sbp-cert.org).

61 There is growing interest in and evidence of private sector involvement in protecting biodiversity and achieving reforestation, as well as ensuring land restoration and LDN. The linkages to and integration of energy, however, are absent in most cases, although there is significant potential to include them (Section 3.2.1 and Section 3.3).

62 See the World Business Council for Sustainable Development's presentation of work on energy (www.wbcsd.org/Overview/Our-approach/Energy), agriculture, food and land (http://www.wbcsd. org/Overview/Our-approach/Food-and-land-use).

6.6 The role of civil society

Undoubtedly, energy and land are crucial sustainability components, and civil society – including civil rights movements, consumer organizations, faith-based groups, labor unions and environmental and development NGOs – is at the forefront. While this may be the case in terms of biofuel and bioenergy in general, civil society is exceptionally active at local and regional levels in terms of participating in siting, design and implementation of geothermal and larger solar plants, as well as wind farms, and especially large hydropower schemes.

The SDG ambition to "leave no one behind" and the inclusive approach required for implementation provides a key role for civil society in the energy transition going forward. It is essential that land-related tradeoffs and relevant synergies are intrinsic. Given that bioenergy is the major component of RE, not only today but also in the near future, and the fact that bioenergy is land-intensive, it is crucial that there is interaction and discussion with civil society on these linkages. Ongoing efforts of IEA, IEA Bioenergy and IRENA to reach out to civil society should be strengthened in their attempts to define sustainable pathways for biomass development. These efforts must be collaboratively supported by other land-related processes and, not least, in terms of raising awareness.

7. SUMMARY AND CONCLUSIONS

This paper synthesizes the current knowledge on the landenergy nexus in terms of land-based ecosystem services, while applying the SDGs as a **normative framework** for analysis. Energy's current land footprint is a result of non-renewable (primarily fossil fuel) energy, representing around 90 percent of global primary energy use. Land impacts originate mainly from exploration, extraction and conversion (e.g., coal mining, oil refineries, power plants) and, to a smaller extent, from infrastructure (e.g., pipelines, storage, transmission). Compared to other land uses of agriculture, forestry, mining and urban settlements, direct land use for energy production is small, at approximately 2 percent of total global land area. Fossil fuel impacts the land for a longer period compared to sources of renewable energy. It is expected that with the projected growth in global energy demand and enhanced fossil fuel recovery technologies, the intensity of **non**-renewable energy sources on land use will increase. The exploitation of fossil fuel resources located in fragile environments (e.g., the Arctic) and highly biodiverse areas (e.g., rainforests) will then increase land impacts.

Given the call for global decarbonization by the Paris Agreement, **renewable** energy will continue to expand at a faster rate, resulting in significant land use impacts in the future. While fossil fuel use is only restricted by the size of and access to the resource (including cost and the $\rm CO_2$ budget), renewable energy is mostly **restricted by land use allocation**. This paper compares land intensity and the impact of **all** terrestrial energy forms.⁶³ With regard to renewables, the following are the key points:

- **Bioenergy**, including biofuels, is a significant landintensive option, although its actual land use - including its environmental and social impact - is more site- and context-specific compared to other energy types, as well being less long term. Bioenergy from crops has a direct land footprint of up to several hundred m2/MWh, while that relating to biogenic residues and waste is close to zero.
- Marginal and degraded land can deliver bioenergy, with benefits to biodiversity, carbon sequestration and rural livelihood. This, however, is subject to environmental and social safeguards. Furthermore, feedstock from such land tends to be more costly than that grown on arable land.
- When improperly planned and implemented, rapid large-scale bioenergy expansion potentially increases GHG emissions and poses the risk of food insecurity. If adequately designed, bioenergy will contribute to a reduction of GHG and promote land rehabilitation, market resilience, infrastructure and rural development. Perennial crops, such as grasses and SRC that are integrated into the agricultural landscape (e.g., agroforestry, intercropping) will benefit biodiversity, carbon sequestration and water availability.
- Hydropower is a key RE source, although it tends to flood the land when water is stored behind dams. Changes river flows impact on up- and down-stream ecosystems. While Its land use intensity may be limited (5-10 m2/MWhel), especially with regard to large systems, it has the potential to increase to well above 500 m2/MWhel in smaller plants, being a similar order of magnitude as the bioenergy from crops.
- **Solar energy** for hot water and small-scale PV for electricity typically rely on rooftop systems without the need for land use. Large-scale PV and CSP have land footprints in the order of 1-10 m2/MWhel.
- Wind energy, with a land footprint in the order of 1 m2/ MWhel, is the lowest land use RE option.

To what extent the overall land use of RE is more favorable than that of non-renewable sources depends on the mix of renewables, their siting, method of deployment and maintenance/management. Innovative deployment of renewables (e.g., co-location) will reduce the use of land and avoid landscape disturbances caused by fossil and nuclear energies.

63 This paper excludes geothermal energy, based on its high site-specificity. Marine energy, aquatic and land-based algae and non-biomass renewable fuels are also excluded due to their early stage of development (Footnote 9).

The conclusions and recommendations that emerge from the above summary are as follows:

- The impact on land use of renewable energy technologies is potentially significant. Adequate planning and integrative strategies are essential to avoid negative land tradeoffs. In assessing these tradeoffs, avoidance of land use from non-renewable energy, especially coal, should be taken into account.
- Mini- and micro-grids based on RE will foster rural electrification, improve agriculture and food processing, and benefit rural land use and livelihoods. These options, therefore, should be vigorously promoted, particularly in the presence of clear regulations and incentives that take into account the benefits in an effort to develop markets and create a vibrant business environment.
- Bioenergy requires integration into the landscape (e.g., agroforestry, intercropping) to ensure land use efficiency, particularly in terms of land-intense biomass, at the same time taking into account the positive water impacts of biomass systems and biogenic residues and waste.
- Bioenergy from marginal and degraded land should be recognized as a key to achieving LDN when combined with sustainability safeguards. Since feedstock production on these lands is more costly than fertile land crops, implementation will depend on economic incentives and regulations.
- Until recently, there has been little deliberation on the . implementation of SDGs and the energy-land synergy in terms of solar/wind co-location, agriculture and bioenergy integration, as well as the significant potential of marginal and degraded land. This applies also to agroforestry, intercropping and biogenic residues and waste. It is recommended, therefore, that this analysis be extended to include the SDG perspective so as to reflect the complexity and interdependencies between the various energy supply options and technologies, avoiding at the same time the ranking of options that are based on simple metrics, such as land use per unit of output. It is essential that the integration of systems be considered, especially in terms of the high allocation of variable RE systems and the beneficial role of bioenergy.
- Governance of sustainable land use remains fragmented in terms of public and private sector policies, and the integration of energy is inadequate. The benefits of bioenergy with sustainability standards need showcasing in an effort to mainstream them with other renewable energy sources. In this instance, the role of civil society as a catalyst and promoter is essential.
- Given the 2030 timeframe for the SDGs, and 2050 for decarbonizing the global energy system, it is imperative that knowledge and research of land-energy links be improved. The collaboration of sectors and stakeholders at global level should include not only the Rio conventions and their scientific bodies and secretariats,

but also agencies such as FAO, IEA, IRENA, UNDP and UNEP.

- The private sector is in need of clear signals and guidance in order to extend national and international low-carbon roadmaps to include the land issues in the new IEA Bioenergy Roadmap intends (IEA, 2017). Future roadmaps and guidance documents for e.g., solar and wind from international entities (e.g., IEA, IRENA) should provide practical approaches and highlight zoning strategies for RE development, as well as the benefits of landscape integration and co-location.
- Finally, bilateral and multilateral financing institutions that promote the use of renewable energy (e.g., World Bank and regional development banks, Global Environment Facility, Green Climate Fund, LDN fund and bilateral donors) should spearhead projects and programs that integrate land and energy and develop and implement the most appropriate sustainability standards that reflect the potentials of sustainable bioenergy and other renewable energy sources.

The implementation of the SDGs in an integrative and inclusive approach is a valuable opportunity for governments to take into account these conclusions and recommendations. For this, governments must collaborate with civil society, the private sector and the scientific community to deliver a sustainable global energy system in all countries – kiloWatt by kiloWatt and hectare by hectare.

8. REFERENCES

- Abhilash, P. et al. (2016) "Sustainability of crop production from polluted lands". Energy, Ecology and Environment. 1 (1): 54-65.
- ACE (2016) "Levelised Cost of Electricity of Selected Renewable Technologies in the ASEAN Member States". ASEAN Centre for Energy. Jakarta. http://cloud. aseanenergy.org/s/1AK7OzwGCHn5iAM#pdfviewer
- Ackermann, Klaus et al. (2014) "The 'Green charcoal chain'". The International Journal for Rural Development (Rural 21) – 01/201: 36-38.
- Akhtar-Schuster, Mariam et al. (2017) "Unpacking the concept of land degradation neutrality and addressing its operation through the Rio Conventions". Journal of Environmental Management (in print) http://dx.doi. org/10.1016/j.jenvman.2016.09.044
- Alexandratos, Nikos and Bruinsma, Jelle (2012) World agriculture towards 2030/2050: the 2012 revision. Food and Agricultural Organization of the United Nations. Rome www.fao.org/fileadmin/templates/esa/Global_ persepctives/world_ag_2030_50_2012_rev.pdf
- Allred, Brady et al. (2015) "Ecosystem services lost to oil and gas in North America". Science 348 (6233): 401-402
- Andrade, Renata and Miccolis, Andrew (2011) Policies and institutional and legal frameworks in the expansion of Brazilian biofuels. Working Paper 71. Bogor, Indonesia: Center for International Forestry Research. http://www. cifor.org/publications/pdf_files/WPapers/WP71CIFOR. pdf
- Andrews, Clinton (2011) "Does the Fukushima Accident Significantly Increase the Nuclear Footprint?" The Electricity Journal 24 (6): 36-39.
- Andrews, Clinton et al. (2011) "Alternative Energy Sources and Land Use". In: Ingram, Gregory and Hong, Yu-Hung (eds.) Climate Change and Land Policies. Lincoln Institute of Land Policy: 91-115.
- Arasto, Antti et al. (2017) Bioenergy's role in balancing the electricity grid and providing storage options – an EU perspective. IEA Bioenergy Task 41 P6: 2017:01 http:// www.ieabioenergy.com/wp-content/uploads/2017/02/ IEA-Bioenergy-Bioenergy-in-balancing-the-grid_ master_FINAL-Revised-16.02.17.pdf
- Arranz, Alfonso (2015) "Carbon capture and storage: Frames and blind spots". Energy Policy 82: 249-259.
- AU (2012) Stratégie Régionale harmonisée de mise en oeuvre de l'initiative "Grande muraille verte pour le Sahara et le Sahel". African Union, Panafrican Agency of the Great Green Wall http://www.fao.org/fileadmin/ templates/great_green_wall/docs/Strate%CC%81gie_ harmonise%CC%81e_GGWSSI.pdf
- Azar, Christian and Berndes, Göran (1999) "The implication of CO2-abatement policies on food prices". In: Dragun, A. and Tisdell, C. (eds.) Sustainable Agriculture and

Environment: Globalisation and trade liberalisation impacts. Cheltenham, UK.

- Bailis, Robert et al. (2015) "The Global Footprint of Traditional Woodfuels". Nature Climate Change 5: 266-272.
- Baral, Himlal and Lee, Soo (2016) "Sustainable bioenergy systems to restore and valorize degraded land". CIFOR Brief 37. Bogor, Indonesia: Center for International Forestry Research. http://www.cifor.org/ publications/pdf_files/Brief/6062-brief.pdf
- Barth, Susanne et al. eds. (2016) Perennial Biomass Crops for a Resource-Constrained World. Cham, Switzerland: Springer International Publishing.
- Baumgartner, Philipp & Cherlet, Jan (2016) Institutional Framework of (In)Action Against Land Degradation. In: Nkonya, Ephraim; Mirzabaev, Alisher & von Braun, Joachim (eds.) Economics of Land Degradation and Improvement – A Global Assessment for Sustainable Development. Heidelberg etc.: 33-54
- Beall, Elizabeth; Cadoni, Paola and Rossi, Andrea (2012) A compilation of tools and methodologies to assess the sustainability of modern bioenergy. Environment and Natural Resources Working Paper No.51. Bioenergy and Food Security Criteria and Indicators project (BEFSCI). Rome: Food and Agriculture Organization of the United Nations. http://www.fao.org/3/a-i2598e.pdf
- Biesheuvel, Arie et al. (2016) Modelling global water demand for coal based power generation: Methods and results report. Amsterdam: Greenpeace. http:// www.greenpeace.org/international/Global/international/ briefings/climate/2016/Coal-Water/Technical-Report-Coal-Water-Methods-Results.pdf
- Bellefontaine, Ronald et al. (2011) "The African Great Green Wall project: What advice can scientists provide?" CSFD Topical issue. Montpellier: Agropolis International. http:// www.csf-desertification.eu/library/item/the-africangreat-green-wall-project-2
- Bentsen, Niclas and Møller, Ian (2017) "Solar energy conserved in biomass: Sustainable bioenergy use and reduction of land use change". Renewable and Sustainable Energy Reviews 71: 954-958.
- Berhongaray, Gonzalo et al. (2017) "Soil carbon and belowground carbon balance of a short-rotation coppice: assessments from three different approaches". Global Change Biology Bioenergy 9: 299-313.
- Beringer, Tim; Lucht, Wolfgang and Schaphoff, Sibyll (2011) "Bioenergy production potential of global biomass plantations under environmental and agricultural constraints". Global Change Biology Bioenergy 3 (4): 299-312.

- Berndes, Göran (2008) Water demand for global bioenergy production: trends, risks and opportunities. Berlin: German Advisory on Global Change (WBGU) for Chalmers University of Technology (Sweden). http://www.wbgu. de/fileadmin/user_upload/wbgu.de/templates/dateien/ veroeffentlichungen/hauptgutachten/jg2008/wbgu_ jg2008_ex02.pdf
- Berndes, Göran (2011) Bioenergy, Land Use Change and Climate Change Mitigation: Background Technical Report. ExCo:2011:04. IEA Bioenergy. www.ieabioenergy.com/ wp-content/uploads/2013/10/Bioenergy-Land-Use-Change-and-Climate-Change-Mitigation-Background-Technical-Report.pdf
- Berndes, Göran et al. (2015) "Soils and Water". In: Souza, Glaucia et al. (eds.) Bioenergy and Sustainability: Bridging the Gaps. SCOPE et al. Sao Paulo: 618-659. http:// bioenfapesp.org/scopebioenergy/index.php
- Berndes, Göran and Fritsche, Uwe (2016) "May we have some more land use change, please?" Biofuels Bioproducts and Biorefining 10: 195-197.
- Berrill, Peter et al. (2016) "Environmental impacts of high penetration renewable energy scenarios for Europe". Environmental Research Letters 11: 014012.
- Best, Gustavo et al. (2008) "A sustainable biofuels consensus". Outcome of a meeting, hosted by the Rockefeller Foundation Bellagio Conference Center, Lago di Como, 24-28 March. www.globalbioenergy.org/ uploads/media/0803_SBC_Bellagio.pdf
- Bilgili, Faik et al. (2017) "Can biomass energy be an efficient policy tool for sustainable development?" Renewable and Sustainable Energy Reviews 71: 830-845
- Binam, Joachim et al. (2017) "Effects of local institutions on the adoption of agroforestry innovations: evidence of farmer managed natural regeneration and its implications for rural livelihoods in the Sahel". Agricultural and Food Economics 5: 2.
- Björnsson, Lovisa; Prade, Thomas and Lantz, Mikael (2016) Grass for biogas: Arable land as a carbon sink. Report 2016:280. Lund: Energiforsk.
- https://energiforskmedia.blob.core.windows. net/media/21293/grass-for-biogasenergiforskrapport-2016-280.pdf
- Blanco-Canqui, Humberto (2016) "Growing Dedicated Energy Crops on Marginal Lands and Ecosystem Services". Soil Science Society of America. 80:845–858.
- Bohra, Babita et al. (2016) "Socio-economic impact of Biofuel Agroforestry Systems on Smallholder and Largeholder Farmers in Karnataka, India". Agroforestry Systems DOI: 10.1007/s10457-016-0046-5.
- Bonsch, Markus et al. (2016) "Trade-offs between land and water requirements for large-scale bioenergy production". Global Change Biology: Bioenergy 8: 11-24.
- Borchard, Nils et al. (2017) Sustainable forest management for land rehabilitation and provision of biomass-energy.

CIFOR Brief 41. Bongor: Center for International Forestry Research. http://www.cifor.org/publications/pdf_ files/Brief/6384-brief.pdf

Boysen, L et al. (2016) "Impacts devalue the potential of large-scale terrestrial CO2 removal through biomass plantations". Environmental Research Letters 11: 095010.

- Bringezu, Stefan et al. (2009) Assessing biofuels: towards sustainable production and use of resources. Paris: United Nations Environment Programme http://www. resourcepanel.org/file/183/download?token=IV4QPJV_
- Bringezu, Stefan et al. (2014) Assessing Global Land Use: Balancing Consumption with Sustainable Supply. A Report of the Working Group on Land and Soils of the United Nations Environment Programme International Resource Panel. Paris: United Nations Environment Programme. https://wedocs.unep.org/bitstream/ handle/20.500.11822/9546/-Assessing%20global%20 land%20use_%20balancing%20consumption%20with%20 sustainable%20supply-2014LAND%20REPORT.pdf
- Brook, Barry and Bradshaw, Corey (2015) "Key role for nuclear energy in global biodiversity conservation". Conservation Biology 29 (3): 702-712.
- Brown, L (1980) Food or fuel: new competition for the world's cropland. Paper No. 35. Washington, DC: Worldwatch Institute.
- Buckwell, Allan et al. (2014) The Sustainable Intensification of European Agriculture. Brussels: RISE Foundation. http:// www.risefoundation.eu/images/files/2014/2014_%20 SI_RISE_FULL_EN.pdf
- Burney, Jennifer et al. (2010) "Solar-powered drip irrigation enhances food security in the Sudano–Sahel". Proceedings of the National Academy of Sciences 107 (5): 1848-1853.
- Cameron, Richard; Cohen, Brian and Morrison, Scott (2012) "An Approach to Enhance the Conservation-Compatibility of Solar Energy Development". PLoS ONE 7 (6): e38437.
- Carlsson, Georg et al. (2017) "Perennial species mixtures for multifunctional production of biomass on marginal land". Global Change Biology Bioenergy 9: 191-201.
- Caspari, Thomas; van Lynden, Godert & Bai, Zhanguo (2015) Land Degradation Neutrality: An Evaluation of Methods. ISRIC study for BMUB/UBA. UBA-Texte 62/2915. Dessau: Umweltbundesamt. https:// www.umweltbundesamt.de/sites/default/files/ medien/378/publikationen/texte_62_2015_land_ degradation_neutrality_0.pdf
- Cassidy, Emily et al. (2013) "Redefining agricultural yields: from tonnes to people nourished per hectare". Environmental Research Letters 8 (3): 034015.
- Chavan, S. et al. (2015) "National Agroforestry Policy in India: a low hanging fruit". Current Science 108 (10): 1826-1834.

Chimento, Carlo; Almagro, Maria and Amaducci, Stefano (2016) "Carbon sequestration potential in perennial bioenergy crops: the importance of organic matter inputs and its physical protection". Global Change Biology Bioenergy 8: 111-121.

Cibin, Raj et al. (2016) "Watershed-scale impacts of bioenergy crops on hydrology and water quality using improved SWAT model". Global Change Biology: Bioenergy 8: 837-848.

McCaldon, Jon et al. (2017) "Environmental costs and benefits of growing Miscanthus for bioenergy in the UK". Global Change Biology: Bioenergy 9: 489-507.

Cook, Seth et al. (2015) Sustainable intensification revisited. Issue Paper. London: International Institute for Environmental and Development. http://pubs.iied.org/ pdfs/14651IIED.pdf

Corona, Blanca; Ruiz, Diego and San Miguel, Guillermo (2016) "Life Cycle Assessment of a HYSOL Concentrated Solar Power Plant: Analyzing the Effect of Geographic Location". Energy 9: 413.

Corré, W. et al. (2016) "Accounting for co-products in energy use, greenhouse gas emission savings and land use of biodiesel production from vegetable oils". Industrial Crops and Products 80: 220-227.

Cowie, Annette et al. (2015) "Biochar, carbon accounting and climate change". In: Lehmann, Johannes and Joseph, Stephen (eds.) Biochar for Environmental Management: Science, Technology and Implementation. Routledge: 763-794.

Creutzig, Felix (2016) "Economic and ecological views on climate change mitigation with bioenergy and negative emissions". Global Change Biology: Bioenergy 8: 4-10.

Daily Monitor (2016) "Cassava production rises as farmers benefit from ethanol plant". 25 May http://www.monitor. co.ug/Magazines/Farming/Cassava-productionrises-as-farmers-benefit-from-ethanol-plant/-/689860/3217248/-/53uye9z/-/index.html.

Dale, Virginia; Parish, Esther and Kline, Keith (2014) "Risks to global biodiversity from fossil-fuel production exceed those from biofuel production". Biofuels, Bioproducts and Biorefining 9 (2): 177-189.

Dale, Virginia et al. (2017) "Status and prospects for renewable energy using wood pellets from the southeastern United States". Global Change Biology: Bioenergy doi: 10.1111/gcbb.12445.

Dannwolf, Uwe et al. (2014) Environmental Impacts of Hydraulic Fracturing Related to the Exploration and Exploitation of Unconventional Natural Gas, in Particular of Shale Gas. Part 2: Summary. Dessau: Umweltbundesamt. https://www. umweltbundesamt.de/sites/default/files/medien/378/ publikationen/texte_53_2014_summary.pdf

Davis, Sarah et al. (2017) "Productivity and water use efficiency of Agave americana in the first field trial as bioenergy feedstock on arid lands". Global Change Biology Bioenergy 9: 314-325.

de Fraiture, Charlotte (2008) "Water implications of biofuel crops: understanding tradeoffs and identifying options". Water Policy Brief Issue 30. Colombo, Sri Lanka: International Water Management Institute. http://www. iwmi.cgiar.org/Publications/Water_Policy_Briefs/PDF/ WPB30.pdf

de Fraiture, Charlotte; Giordano, Mark and Liao, Yongsong (2008) "Biofuels and implications for agricultural water use: blue impacts of green energy". Water Policy 10 Supplement 1: 67-81.

Delzeit, Ruth; Klepper, Gernot and Söder, Mareike (2016) "An evaluation of approaches for quantifying emissions from indirect land use change". Working Paper No. 2035. Kiel. http://hdl.handle.net/10419/130757

Deemer, Bridget et al. (2016) "Greenhouse Gas Emissions from Reservoir Water Surfaces: A New Global Synthesis". BioScience 66 (11): 949-964.

Denholm, Paul et al. (2009) Land-use requirements of modern wind power plants in the United States. Technical Report NREL/TP-6A2-4 5834. Golden, Colorado: National Renewable Energy Laboratory. http://www.nrel.gov/docs/ fy09osti/45834.pdf

De Rosa, Michele; Knudsen, Marie and Hermansen, John (2016) "A comparison of Land Use Change models: challenges and future developments". Journal of Cleaner Production 113: 183-193.

Dhyani, S; Ram, Ashra and Dev, Inder (2016) "Potential of agroforestry systems in carbon sequestration in India". Indian Journal of Agricultural Sciences 86 (9): 1103–1112.

Dinesh, Harshavardhan and Pearce, Joshua (2016) "The potential of agrivoltaic systems". Renewable and Sustainable Energy Reviews 54: 299-308.

Ditsele, Ofentse and Awuah-Offei, Kwame (2012) "Effect of mine characteristics on life cycle impacts of US surface coal mining". The International Journal of Life Cycle Assessment 17: 287-294.

Djordjevic, Sladjana; Milosevic, Suzana and Milosevic, Slobodan (2016) "Assessment of Conditions and Experience for Plantation of Agro-Energy Crops on Degraded Agricultural Land in Serbia". International Scholarly and Scientific Research and Innovation 10 (7): 393-396.

Dobie, Philip and Sharma, Navin (2014) Trees as a global source of energy: from fuelwood and charcoal to pyrolysis-driven electricity generation and biofuels. Nairobi: World Agroforestry Centre. http://www. worldagroforestry.org/sites/default/files/Dobie%20&%20 Sharma%202014%20-%20Trees%20as%20a%20Global%20 Source%20of%20Energy,%20WCA%202014.pdf Dolan, Stacey and Heath, Garvin (2015) "Life Cycle Greenhouse Gas Emissions of Utility-Scale Wind Power: Systematic Review and Harmonization". Journal of Industrial Ecology 16 (S1): S136-S154.

Donato, Daniel et al. (2011) "Mangroves among the most carbon-rich forests in the tropics". Nature Geoscience (4): 293-297.

Donnison, lain and Fraser, Mariecia (2016) "Diversification and use of bioenergy to maintain future grasslands". Food and Energy Security 5 (2): 67-75.

Duguma, Lalisa et al. (2014) "System wide impacts of fuel usage patterns in the Ethiopian highlands: Potentials for breaking the negative reinforcing feedback cycles". Energy for Sustainable Development 20: 77-85.

Duncan, I and Wang, H (2014) "Estimating the likelihood of pipeline failure in CO2 transmission pipelines: New insights on risks of carbon capture and storage". International Journal of Greenhouse Gas Control 21: 49-60.

Ebenhard, Torbjörn et al. (2017) "Environmental effects of brushwood harvesting for bioenergy". Forest Ecology and Management (2017) 383: 85-98.

EC (2011) Wind Energy Developments and Natura 2000: EU Guidance Document. Brussels: European Commission. http://ec.europa.eu/environment/nature/natura2000/ management/docs/Wind_farms.pdf

_____ (2016a) EU global action on sustainable land management. Directorate-General for International Cooperation and Development. Brussels: European Commission. https://ec.europa.eu/europeaid/ file/50914/download_en?token=Z6q6wBQE

_____ (2016b) "Proposal for a Directive of the European Parliament an of the Council on the promotion of the use of energy from renewable sources (recast)". Corrigendum. COM(2016) 767 final. Brussels: European Commission.

http://ec.europa.eu/energy/sites/ener/files/ documents/1_en_act_part1_v7_1.pdf +

_____ (2016c) "Impact Assessment: Sustainability of Bioenergy". Commission Staff Working Document SWD(2016) 418 final PART 4/4. Brussels: European Commission. https://ec.europa.eu/energy/sites/ener/ files/documents/1_en_impact_assessment_part4_ v4_418.pdf

Ecofys (2016a) Assessing the land use change effects of using EU grassland for biofuel production. Task 4b of tender ENER/C1/2013-412. Utrecht: Ecofys. https://ec.europa.eu/energy/sites/ener/files/documents/ Annex%20l%20case%20study%20%201.pdf

_____ (2016b) Decomposing biofuel feedstock crops and estimating their ILUC effects. Task 1-3 of tender ENER/C1/2013-412. Utrecht: Ecofys.

https://ec.europa.eu/energy/sites/ener/files/documents/ Report.pdf fats used for biodiesel. Final report Task 4a of ENER/ C1/2013-412. Utrecht: Ecofys.

https://ec.europa.eu/energy/sites/ener/files/documents/ Annex%20II%20Case%20study%202.pdf

Edrisi, Adil and Abhilash, P. (2016) "Exploring marginal and degraded lands for biomass and bioenergy production: An Indian scenario". Renewable and Sustainable Energy Reviews 54: 1537-1551.

EEA (2009) Europe's onshore and offshore wind energy potential: An assessment of environmental and economic constraints. EEA Technical Report No. 6/2009. Luxembourg: European Energy Agency. http://www.eea. europa.eu/publications/europes-onshore-and-offshorewind-energy-potential/at_download/file

EEA, GLTN, GLII and IASS (2015) "Proposal for land and soil indicators to monitor the achievement of the Sustainable Development Goals (SDGs). European Environment Agency, Global Land Tenure Network, Global Land Indictor Initiative and Institute for Advanced Sustainability Studies. http://www.iass-potsdam.de/sites/default/files/ files/land_and_soil_indicators_proposal.pdf

EEP (2016) BetterWorld Energy – first company to establish a nursery of Elite Pongamia pinnata in subsaharan Africa. Energy and Environment Partnership. http://eepafrica.org/about-us/success-stories/ betterworld-energy/

EEP (2017) "O&L generates 4 MW of energy from the Invader Bush in Namibia. Energy and Environment Partnership". Accessed 10 May 2017. http://eepafrica.org/ about-us/success-stories/success-story-nam7097/

EFA (2017) Green Charcoal. Eco-Fuel Africa. http://eepafrica. org

Ellis, Erle et al. (2013) "Used planet: A global history", Proceedings of the National Academy of Sciences, Washington, DC. Proceedings of the National Academy of Science 110 (20): 7978-7985.

Ellison, David et al. (2017) "Trees, forests and water: Cool insights for a hot world". Global Environmental Change 43: 51-61.

El Takriti, Sammy; Malins, Chris and Searl, Stephanie (2016) "Understanding options for ILUC mitigation". International Council on Clean Transportation Working Paper 2016-23. Washington, DC. http://www.theicct.org/sites/ default/files/publications/ILUC-Mitigation-Options_ ICCT_nov2016.pdf

El Takriti, Sammy; Pavlenko, Nikita and Searle, Stephanie (2017) Mitigating international aviation emissions: Risks and opportunities for alternative jet fuels. White Paper. Washington, DC: International Council on Clean Transportation. http://theicct.org/sites/default/files/ publications/Aviation-Alt-Jet-Fuels_ICCT_White-Paper_22032017_vF.pdf

- EMPRAPA (2010a) Zoneamento agroecológico da canade-açúcar. Rio de Janeiro: Empresa Brasileira de Pesquisa Agropecuária. https://ainfo.cnptia.embrapa.br/digital/ bitstream/CNPS-2010/14408/1/ZonCana.pdf
- _____ (2010b) Zoneamento Agroecológico, Produção e Manejo para a Cultura da Palma de Óleo na Amazônia. Rio de Janeiro: Empresa Brasileira de Pesquisa Agropecuária. http://www.abrapalma.org/pt/wp-content/ uploads/2015/01/ABRAPALMA-Tudo-Sobre-Palma.pdf
- Englund, Oskar; Berndes, Göran and Cederberg, Christel (2017) "How to Analyse Ecosystem Services in Landscapes - a systematic review". Ecological Indicators 73: 492-504.
- EU (2009) "Directive 2009/28/EC of the European Parliament and of the Council of 23 April 2009 on the promotion of the use of energy from renewable sources and amending and subsequently repealing Directives 2001/77/EC and 2003/30/EC". Official Journal of the European Union L 140/16, 5.6.2009 http://eur-lex.europa.eu/LexUriServ/LexUriServ. do?uri=0J:L:2009:140:0016:0062:EN:PDF
- _____ (2015) "Directive (EU) 2015/1513 of the European Parliament and of the Council of 9 September 2015 amending Directive 98/70/EC relating to the quality of petrol and diesel fuels and amending Directive 2009/28/EC on the promotion of the use of energy from renewable sources". Official Journal of the European Union L 239/1, 15.9.2015.
- http://eur-lex.europa.eu/legal-content/EN/TXT/ PDF/?uri=CELEX:32015L1513&from=EN
- Ewen, Christoph et al. (2012) Hydrofracking Risk Assessment: Executive Summary. Study carried out by a panel of experts in conjunction with ExxonMobil's hydrofracking dialogue and information dissemination process.
- http://dialog-erdgasundfrac.de/sites/dialog-erdgasundfrac. de/files/Ex_HydrofrackingRiskAssessment_120611.pdf
- FAO (1978) Report on the Agro-Ecological Zones Project. Vol 1: Methodologies and results for Africa. Rome: Food and Agriculture Organization of the United Nations.
- FAO (1995a) Woodfuel productivity of agroforestry systems in Asia - a review of current knowledge. Food and Agriculture Organization of the United Nations Field Document No.45. Bangkok http://ces.iisc.ernet. in/energy/HC270799/RWEDP/acrobat/fd45.pdf
- _____ (1995b) Integrating woodfuel production into agroforestry extension programmes in Southeast Asia. Summary Report of Training Workshop 23-30 April 1995, West Java, Indonesia. APAN Report No.19. Bangkok http://wgbis.ces.iisc.ernet.in/energy/HC270799/RWEDP/ acrobat/rm21.pdf
- _____ (1996) Agro-Ecological Zoning Guidelines. Food and Agriculture Organization of the United Nations Soils

Bulletin 73. Rome http://www.fao.org/docrep/w2962e/ w2962e00.htm

- _____ (2008) "An Introduction to the basic concepts of food security. Rome: Food and Agriculture Organization of the United Nations. http://www.fao.org/docrep/013/ al936e/al936e00.pdf
- _____ (2009) How to feed the world in 2050. Issue brief prepared for High-level expert forum held in Rome, 12-13 October 2009. Food and Agriculture Organization of the United Nations. Rome http://www.fao.org/ fileadmin/templates/wsfs/docs/expert_paper/How_to_ Feed_the_World_in_2050.pdf
- _____ (2010a) Household level impacts of increasing food prices in Cambodia. Environment and Natural Resources Management Working Paper 37. Rome: Food and Agriculture Organization of the United Nations. http:// www.fao.org/docrep/012/i1664e/i1664e.pdf
- _____ (2010b) Bioenergy and food security: The BEFS Analysis for Peru. Environment and Natural Resources Management Working Paper 40. Rome: Food and Agriculture Organization of the United Nations. http:// www.fao.org/docrep/013/i1713e/i1713e00.pdf
- _____ (2010c) Bioenergy and Food Security: The BEFS Analysis for Tanzania. Environment and Natural Resources Management Working Paper 35. Rome: Food and Agriculture Organization of the United Nations. http:// www.fao.org/docrep/012/i1544e/i1544e.pdf
- _____ (2010d) Bioenergy and food security: The analysis of BEFS for Thailand. Environment and Natural Resources Management Working Paper 42. Rome: Food and Agriculture Organization of the United Nations. http:// www.fao.org/docrep/013/i1739e/i1739e.pdf
- _____ (2010e) Bioenergy and food security: BEFS Thailand - Key results and policy recommendations for future bioenergy development. Environment and Natural Resources Management Working Paper 43. Rome: Food and Agriculture Organization of the United Nations. http://www.fao.org/docrep/013/i1745e/i1745e.pdf
- _____ (2010f) Technical Compendium: Description of Agricultural Trade Policies in Peru, Tanzania and Thailand. Environment and Natural Resources Management Working Paper 36. Rome: Food and Agriculture Organization of the United Nations. http://www.fao.org/ docrep/013/al668e/al668e00.pdf
- _____ (2012) Impacts of Bioenergy on Food Security: Guidance for Assessment and Response at National and Project Levels. Rome: Food and Agriculture Organization of the United Nations. http://www.fao.org/ docrep/015/i2599e/i2599e00.pdf
- FAO (2013) Advancing Agroforestry on the Policy Agenda: A guide for decision-makers. Agroforestry Working Paper. Rome: Food and Agriculture Organization of the United Nations. http://www.fao.org/docrep/017/ i3182e/i3182e00.pdf

_____ (2014a) Building a common vision for sustainable food and agriculture - Principles and Approaches. Rome: Food and Agriculture Organization of the United Nations. http://www.fao.org/3/a-i3940e.pdf

_____ (2014b) "Sustainability of bioenergy: From theory to practice - Overview of concepts, policies and case studies. Presentation at the Expert workshop for the How2Guide for Bioenergy, held in Bangkok on 23-24 July. Food and Agriculture Organization of the United Nations. http://www.fao.org/fileadmin/templates/rap/files/ meetings/2014/140723-d1s4.theory.pdf

- _____ (2014c) Evidence-based assessment of the sustainability and replicability of integrated food-energy systems. Rome: Food and Agriculture Organization of the United Nations Guidance Document No. 57. http://www. fao.org/docrep/019/i3669e/i3669e.pdf
- _____ (2016a) Managing climate risk using climatesmart agriculture. Rome: Food and Agriculture Organization of the United Nations. www.fao.org/3/ai5402e.pdf
- _____ (2016b) Building Africa's Great Green Wall: Restoring degraded drylands for stronger and more resilient communities. Rome: Food and Agriculture Organization of the United Nations. http://www.fao. org/3/a-i6476e.pdf

(2017) The future of food and agriculture: Trends and challenges. Rome: Food and Agriculture Organization of the United Nations. www.fao.org/3/a-i6583e.pdf

FAO and ITPS (2015) Status of the World's Soil Resources: Main Report. Rome: Food and Agriculture Organization of the United Nations and Intergovernmental Technical Panel on Soils. http://www.fao.org/3/a-i5199e.pdf

FAO and OECD (2011) "Price Volatility in Food and Agricultural Markets: Policy Responses". Policy Report including contributions by various non-governmental organizations. Rome/Paris : Food and Agriculture Organization of the United Nations and Organisation for Economic Co-operation and Development. http://www.fao.org/fileadmin/templates/est/Volatility/ Interagency_Report_to_the_G20_on_Food_Price_ Volatility.pdf

FAO and UNEP (2011) "Bioenergy decision support tool". Online. Rome: Food and Agriculture Organization of the United Nations and United Nations Environment Programme. http://www.bioenergydecisiontool.org

Favero, Alice and Mendelsohn, Robert (2017) "The Land-Use Consequences of Woody Biomass with More Stringent Climate Mitigation Scenarios". Journal of Environmental Protection 8: 61-73.

Fearnside, Philip (2016) Greenhouse gas emissions from Brazil's Amazonian hydroelectric dams. Environmental Research Letters 11: 011002.

Ferchaud, Fabien; Vitte, Guillaume and Mary, Bruno (2016) "Changes in soil carbon stocks under perennial and annual bioenergy crops". Global Change Biology Bioenergy 8: 290-306.

Ferguson, Grant (2013) "Subsurface energy footprints". Environmental Research Letters 8: 014037.

Ferrarini, Andrea et al. (2017) "Multiple ecosystem services provision and biomass logistics management in bioenergy buffers: A state-of-the-art review". Renewable and Sustainable Energy Reviews 73: 277-290.

Fingerman, Kevin et al. (2011) 'Impact assessment at the bioenergy-water nexus". Biofuels Bioproducts and Biorefining 5: 375-386.

Fischer, Günther et al. (2006) Agro-Ecological Zones Assessment. RP-06-003. International Institute for Applied Systems Analysis. Reprint. Oxford, UK: EOLSS Publishers. http://pure.iiasa.ac.at/8099/1/RP-06-003.pdf

Forsell, Nicklas et al. (2016) Study on impacts on resource efficiency of future EU demand for bioenergy (ReceBio): Final report. Project ENV.F.1/ETU/2013/0033. Luxembourg: Publications Office of the European Union. http://ec.europa.eu/environment/enveco/ resource_efficiency/pdf/bioenergy/KH-02-16-505-EN-N%20-%20final%20report.pdf

Fortier, Julien et al. (2016) "Potential for Hybrid Poplar Riparian Buffers to Provide Ecosystem Services in Three Watersheds with Contrasting Agricultural Land Use". Forests 7 (2): 37.

Franke, Bernd et al. (2012) Global Assessment Guidelines for Sustainable Liquid Biofuels Production in Developing Countries. GEF Targeted Research Project executed by UNEP, FAO & UNIDO. Heidelberg, Utrecht, Darmstadt. http://www.unep.org/bioenergy/Portals/48107/doc/ activities/GEF%20Liquid%20Biofuel%20Project.pdf

Frischknecht, Rolf et al. (2015) Life Cycle Inventories and Life Cycle Assessment of Photovoltaic Systems. International Energy Agency (IEA) PVPS Task 12 Subtask 2.0. LCA Report T12-04:2015 www.iea-pvps.org/index. php?id=315&eID=dam_frontend_push&docID=2395

Fritsche, Uwe; Hünecke, Katja and Wiegmann, Kirsten (2005) Criteria for Assessing Environmental, Economic, and Social Aspects of Biofuels in Developing Countries. Darmstadt: Oeko-Institut for BMZ. http://www.iinas. org/tl_files/iinas/downloads/bio/oeko/2005_Criteria_ biofuel_imports_DC-BMZ.pdf

Fritsche, Uwe et al. (2010a) Sustainable Bioenergy: Summarizing Final Report of the research project "Development of strategies and sustainability standards for the certification of biomass for international trade". Sponsored by the German Federal Ministry for Environment (BMU) through the German Federal Environment Agency (UBA). Darmstadt/Heidelberg. http:// www.umweltdaten.de/publikationen/fpdf-I/3961.pdf Fritsche, Uwe et al. (2010b) Bioenergy environmental impact analysis (BIAS): Analytical framework. Environmental and Natural Resources Service Series No. 46. Rome: Food and Agriculture Organization of the United Nations. http://www.fao.org/3/a-am303e.pdf

Fritsche, Uwe et al. (2014) "Extending the EU Renewable Energy Directive sustainability criteria to solid bioenergy from forests". Natural Resources Forum 38: 129–140.

Fritsche, Uwe and Iriarte, Leire (2014) "Sustainability Criteria and Indicators for the Bio-Based Economy in Europe: State of Discussion and Way Forward". Energy 7 (11): 6825-6836.

Fritsche, Uwe et al. (2015) Resource-Efficient Land Use: Towards a Global Sustainable Land Use Standard (GLOBALANDS) - Synthesis Report. IINAS in collaboration with Ecologic Institute, Oeko-Institut and Leuphana University Lueneburg. UBA Texte 82/2015. Dessau. https://www.umweltbundesamt.de/sites/default/files/ medien/378/publikationen/texte_82_2015_resource_ efficient_land_use.pdf

Fthenakis, Vasilis and Kim, Hyung (2009) "Land use and electricity generation: A life-cycle analysis". Renewable and Sustainable Energy Reviews 13 (6-7): 1465-1474.

Fujimori, Shinichiro et al. (2016) "Implication of Paris Agreement in the context of long-term climate mitigation goals". SpringerPlus 5: 1620. https://www.ncbi.nlm.nih. gov/pmc/articles/PMC5028350/

Gadanakis, Y. et al. (2015) "Evaluating the Sustainable Intensification of arable farms". Journal of Environmental Management 150: 288-298.

Garnett, Tara et al. (2013) "Sustainable Intensification in Agriculture: Premises and Policies". Science 341 (6141): 33-34.

Garnett, Tara and Godfray, Charles (2012) Sustainable intensification in agriculture: Navigating a course through competing food system priorities. Oxford, UK: Food Climate Research Network and the Oxford Martin Programme on the Future of Food. http://www.fcrn.org. uk/sites/default/files/SI_report_final.pdf

Gasparatos, Alexandros et al. (2017) "Renewable energy and biodiversity: Implications for transitioning to a Green Economy". Renewable and Sustainable Energy Reviews 70: 161–184

Gathu, Joan; Odera, Patroba and Waithaka, Edward (2017) "Determination of Suitable Sites for Establishment of Large-Scale Concentrated Solar Power Plants in Kenya". Natural Resources 8: 1-23.

GBEP (2011) The GBEP Sustainability Indicators for Bioenergy. Rome: Global Bio-Energy Partnership. http:// www.globalbioenergy.org/fileadmin/user_upload/gbep/ docs/Indicators/The_GBEP_Sustainability_Indicators_ for_Bioenergy_FINAL.pdf

GEF (2016) Sustainable Land Management and its Relationship to Global Environmental Benefits and Food Security - A Synthesis Report for the GEF. GEF/ STAP/C.50/Inf.03. Washington, DC: Global Environment Facility. https://www.thegef.org/sites/default/files/ council-meeting-documents/EN_GEF.STAP_.C.50. Inf_.03_SLM_GEBs_and_Food_Security_0.pdf

Georgiadis, Petros et al. (2017) "Accumulation of soil organic carbon after cropland conversion to shortrotation willow and poplar". Global Change Biology: Bioenergy (early view) DOI: 10.1111/gcbb.12416.

Gerbens-Leenes, Winnie; Hoekstra, Arjen and van der Meer, Theo (2008a) Water footprint of bio-energy and other primary energy carriers. Value of Water Research Report Series No. 29. Delft: UNESCO-IHE Institute for Water Education. http://waterfootprint.org/media/downloads/ Report29-WaterFootprintBioenergy.pdf

_____ (2008b) The water footprint of bio-energy: Global water use for bio-ethanol, bio-diesel, heat and electricity. Value of Water Research Report Series No. 34. Delft: UNESCO-IHE Institute for Water Education. http:// www.ayhoekstra.nl/pubs/Report34.pdf

_____ (2009) "The water footprint of energy from biomass: A quantitative assessment and consequences of an increasing share of bio-energy in energy supply". Ecological Economics 68: 1052-1060

Gerbens-Leenes, Winnie et al. (2012) Biofuel scenarios in a water perspective: The global blue and green water footprint of road transport in 2030. Global Environmental Change 22: 764-775.

German, Laura et al. (2016) Sine Qua Nons of Sustainable Bioenergy: Distilling Implications of Under-Performance for National Biofuel Programmes. Working Paper. Potsdam: Institute for Advanced Sustainability Studies.

http://www.iass-potsdam.de/sites/default/files/files/wp_ oct_2016_sine_qua_nons_of_sustainable_bioenergy. pdf

Gerssen-Gondelach, Sarah (2016) "Yielding a fruitful harvest. Advanced methods and analysis of regional potentials for sustainable biomass value chains interlinked with environmental and land use impacts of agricultural intensification". PhD dissertation. Utrecht University http://dspace.library.uu.nl/bitstream/ handle/1874/325582/Gondelach.pdf

Gerssen-Gondelach, Sarah et al. (2017) "Intensification pathways for beef and dairy cattle production systems: Impacts on GHG emissions, land occupation and land use change". Agriculture Ecosystems and Environment 240: 135-147.

Gerssen-Gondelach, Sarah; Wicke, Birka and Faaij, Andre (2017) "GHG emissions and other environmental impacts of ILUC mitigation". Global Change Biology: Bioenergy 9 (4): 725-742. Gibbs, Holly et al. (2010) "Tropical forests were the primary sources of new agricultural land in the 1980s and 1990s". Proceedings of the National Academy of Sciences 107 (38): 16732-16737.

Gibon, Thomas & Hertwich, Edgar (2014) "A global environmental assessment of electricity generation technologies with low greenhouse gas emissions". Procedia CIRP 15: 3-7.

Gibbs, Holly & Salmon, Meghan (2015) "Mapping the world's degraded lands". Applied Geography 57: 12-21.

Gielen, Dolf et al. (2001) "Biomass for energy or materials? A western European systems engineering perspective". Energy Policy 29: 291-302.

GIZ (2014) Towards sustainable modern wood energy development. Bonn/Eschborn: Deutsche Gesellschaft für internationale Zusammenarbeit.

http://agriwaterpedia.info/images/9/93/Report_Woodenergy_aktuell_26-03-15.pdf

GoB (2009) "Presidential declaration No. 6961". Government of Brazil . https://presrepublica.jusbrasil. com.br/legislacao/819128/decreto-6961-09

GoB (2010) "Presidential declaration No. 7172". Government of Brazil . https://presrepublica.jusbrasil. com.br/legislacao/822896/decreto-7172-10

Godfray, Charles and Garnett, Tara (2014) "Food security and sustainable intensification". Philosophical Transactions of Royal Society B 369: 20120273.

Goetzberger, A. and Zastrow, A. (1981) On the coexistence of solar-energy conversion and plant cultivation". International Journal of Solar Energy 1: 55-69. http://www.agrophotovoltaik.de/documents/14/A._ Goetzberger_A._Zastrow_On_the_Coexistence_1982. pdf

Gol (2011) "Wasteland atlas". New Delhi: Government of India Department of Land Resources.

http://dolr.nic.in/dolr/wasteland_atlas.asp

_____ (2014) "National agroforestry policy". New Delhi: Ministry of Agriculture, Government of India, Ministry of Agriculture. http://www.indiaenvironmentportal.org. in/files/file/Agroforestry%20policy%202014.pdf

Golkowska, Katarzyna et al. (2016) "Environmental and economic assessment of biomass sourcing from extensively cultivated buffer strips along water bodies". Environmental Science & Policy 57: 31-39.

Gracey, E and Verones, F (2016) Impacts from hydropower production on biodiversity in an LCA framework – review and recommendations. International Journal of Life Cycle Assessment 21 (3): 412–428.

Hall, D; Rosillo-Calle, F and Woods, J (1992) "Biomass for energy: supply prospects". In: Johansson, Thomas et al. (eds.) Renewable energy: Sources for fuels and electricity. USA: Island Press. Hammar, Linus; Perry, Diana and Gullström, Martin (2016) "Offshore wind power for marine conservation". Open Journal of Marine Science 6: 66-78.

Harris, Zoe et al. (2017) "Land-use change to bioenergy: grassland to short rotation coppice willow has an improved carbon balance". Global Change Biology Bioenergy 9 (2): 469–484.

Hartmann, Heide et al. (2016) "Understanding emerging impacts and requirements related to utility-scale solar development". Argonne, Ilinois: Argonne National Laboratory ANL/EVS-16/9.

Haughton, Alison et al. (2016) "Dedicated biomass crops can enhance biodiversity in the arable landscape". Global Change Biology Bioenergy 8: 1071-1081.

Heck, Vera et al. (2016) "Is extensive terrestrial carbon dioxide removal a 'green' form of geoengineering? A global modelling study". Global and Planetary Change 137: 123-130.

Hegde, S. et al. (2016) "Prospect of non-edible de-oiled cakes as a valuable source of plant nutrients on tomato". Research Journal of Agricultural Sciences 7 (2): 442-445.

Henle, Klaus et al. (2016) "Promoting nuclear energy to sustain biodiversity conservation in the face of climate change: response to Brook and Bradshaw 2015". Conservation Biology 30 (3): 663-665.

Hennenberg, Klaus et al. (2010) "The power of bioenergyrelated standards to protect biodiversity". Conservation Biology 24 (2): 412-423.

Hennenberg, Klaus; Fritsche, Uwe and Herrera, Rocio (2010) "Sustainable Biomass Production from Degraded Lands – Summary of Country Studies". Working paper of the research project "Development of strategies and sustainability standards for the certification of biomass for international trade". Darmstadt: Oeko-Institut. http:// iinas.org/tl_files/iinas/downloads/bio/oeko/2010_ Degraded_Land-Summary.pdf

Hernandez, Rebecca (2016) "Land-Energy-Ecology Nexus - Solar energy impacts, nexus issues, and the future solar energy landscape". Presented at the ENV-EPRI Conference 10 May 2016. http://www.epri.com/ Documents/ENV-Vision/EMERGING%20AND%20CROSS-CUTTING%20ISSUES/Environmental%20Impacts%20 of%20Renewables/Rebecca%20Hernandez_UC%20Davis. pdf

Hernandez, Rebecca; Hoffacker, Madison & Field, Christopher (2016) "Efficient use of land to meet sustainable energy needs". Nature Climate Change 5: 353-358.

Herrick, J. et al. (2016) Unlocking the sustainable potential of land resources: Evaluation systems, strategies and tools. A Report of the Working Group on Land and Soils, Inernational Resource Panel of the United Nations Environment Programme. Paris: UNESCO. http:// apps.unep.org/publications/ index.php?option=com_ pub&task=download&file=012176_en Hertwich, Edgar et al. (2015) "Integrated life-cycle assessment of electricity-supply scenarios confirms global environmental benefit of low-carbon technologies".
Proceedings of the National Academy of Sciences 112 (20): 6277-6282.

Hertwich, Edgar et al. (2016) Green Energy Choices: the Benefits, Risks and Trade-Offs of Low-Carbon Technologies for Electricity Production. Report of the UNEP International Resource Panel. Paris: UNEP. http:// apps.unep.org/publications/index.php?option=com_ pub&task=download&file=012131_en

HLPE (2013) Biofuels and food security. High Level Panel of Experts on Food Security and Nutrition. Rome: UN Committee on World Food Security. http://www.fao.org/ fileadmin/user_upload/hlpe/hlpe_documents/HLPE_ Reports/HLPE-Report-5_Biofuels_and_food_security. pdf

Huber, Nica et al. (2017) "Renewable energy sources: conflicts and opportunities in a changing landscape". Regional Environmental Change DOI: 10.1007/s10113-016-1098-9.

Hunt, Suzanne et al. (2006) Biofuels for transportation: Global potential and implications for sustainable agriculture and energy in the 21st century. Washington, DC: Worldwatch Institute. http://www.iinas.org/tl_files/ iinas/downloads/bio/oeko/2006_Biofuels_for_ Transportation-WWI.pdf

IASS (2015) The role of biomass in the sustainable development goals: A reality check and governance implications. Potsdam: Institute for Advanced Sustainability Studies.

http://globalsoilweek.org/wp-content/uploads/2015/04/ Working_Paper_150416_TB_digital.pdf

ICRAF & SEI (2014a) Sustainable firewood access and utilization - Achieving cross-sectoral integration in Kenya. Technical Brief. Kenya/Stockholm: World Agroforestry Centre and Stockholm Environment Institute. http:// www.sei-international.org/mediamanager/documents/ Publications/ICRAF-SEI-2014-techbrief-Sustainablefirewood.pdf

_____ (2014) Achieving sustainable charcoal in Kenya: Harnessing the opportunities for cross-sectoral integration. Technical Brief. Kenya/Stockholm: World Agroforestry Centre and Stockholm Environment Institute. http://www.sei-international.org/ mediamanager/documents/Publications/ICRAF-SEI-2014-techbrief-Sustainable-charcoal.pdf

IEA (2014) How2Guide for wind energy: Roadmap development and implementation. Paris: International Energy Agency.

http://www.iea.org/publications/freepublications/ publication/How2GuideforWindEnergyRoadmap DevelopementandImplementation.pdf database". Paris: International Energy Agency. www. worldenergyoutlook.org/resources/energydevelopment/ energyaccessdatabase/

_____ (2016) *International energy outlook 2016*. Paris: International Energy Agency.

https://www.eia.gov/outlooks/ieo/pdf/0484(2016).pdf

_____ (2017) Bioenergy Roadmap. Paris: International Energy Agency (forthcoming)

IEA and FAO (2017) How2Guide for bioenergy: Roadmap development and implementation. Paris: International Energy Agency and Food and Agriculture Organisation of the United Nations. https://www.iea.org/publications/freepublications/ publication/How2GuideforBioenergyRoadmap DevelopmentandImplementation.pdf

IEA Bio (2015) Bioenergy: Land-use and mitigating iLUC. Summary and Conclusions from the IEA Bioenergy ExCo74 Workshop Brussels, 23 October 2014. IEA Bioenergy ExCo: 2015:03. www.ieabioenergy. com/wp-content/uploads/2014/10/ExCo74-Bioenergy-Land-use-and-mitigating-iLUC-Summary-and-Conclusions-01.10.15.pdf

_____ (2016) Mobilising sustainable bioenergy supply chains: Opportunities for agriculture. Summary and Conclusions from the IEA Bioenergy ExCo77 Workshop. IEA Bioenergy ExCo: 2016:02. http://www.ieabioenergy. com/wp-content/uploads/2016/08/ExCo77-Mobilisingsustainable-bioenergy-supply-chains-Summary-andconclusions-23.08.16.pdf

[_____ (2017) Mobilisation of agricultural residues for bioenergy and higher value bio-products: resources, barriers and sustainability. Task 43: 2017:0. IEA Bioenergy. http://www.ieabioenergytask43.org/wpcontent/uploads/2017/03/TR2017-01-F.pdf

IEA Bio and GBEP (2016) Examples of positive bioenergy and water relationships. Task 43 IEA Bioenergy and Global Bioenergy Patnership. http://www.globalbioenergy. org/fileadmin/user_upload/gbep/docs/2015_events/ AG6_workshop_25-26_August_2015/AG6_Examples_ of_Positive_Bioenergy_and_Water_Relationships_ Final.pdf

IFPRI (2015) "Workshop on biofuels and food security interactions". Report of the Scientific Committee, 19-20 November 2014. Washington, DC: International Food Policy Research Institute. http://ebrary.ifpri. org/utils/getfile/collection/p15738coll2/id/129175/ filename/129386.pdf

IINAS (2017) "Selected results from GEMIS 4.95: Electricity generation". Excel file online. International Institute for Sustainability Analysis and Strategy. http://iinas.org/tl_files/iinas/downloads/GEMIS/2017_GEMIS-results.xlsx

IINAS and CENBIO (2014) Possibilities of sustainable woody energy trade and impacts on developing countries. Study commissioned by GIZ. Darmstadt/Madrid/Sao Paulo: International Institute for Sustainability Analysis and Strategy and Brazilian Reference Centre for Biomass. http://www.iinas.org/tl_files/iinas/downloads/IINAS_ CENBIO_2014_Sust_Woody_Bioenergy_GIZ_full.pdf

liyama, Miyuki et al.(2014) "The potential of agroforestry in the provision of sustainable woodfuel in sub-Saharan Africa". Current Opinion in Environmental Sustainability 6: 138-147.

IPCC (2011) Renewable energy sources and climate change mitigation: Summary for Policymakers and Technical Summary. Edenhofer, Ottmar et al. (eds.) Special Report. Cambridge, Massachussets: Intergovernmental Panel on Climate Change. www.ipcc.ch/pdf/special-reports/srren/ SRREN_FD_SPM_final.pdf

_____ (2013) Climate change 2013: The physical science basis. Contribution of Working Group I to the 5th Assessment Report of the IPCC. Cambridge, New York: Intergovernmental Panel on Climate Change. www. climatechange2013.org/images/report/WG1AR5_ALL_ FINAL.pdf

_____ (2014) Climate change 2014: Mitigation of climate change. Edenhofer, Ottmar et al. (eds.) Contribution of Working Group III to the Fifth Assessment Report of the IPCC. Cambridge, Massachussetts. http://report.mitigation2014.org/report/ipcc_wg3_ar5_ full.pdf

IRENA (2015a) Renewable power generation costs in 2014. Bonn: International Renewable Energy Agency. www. irena.org/DocumentDownloads/Publications/IRENA_RE_ Power_Costs_2014_report.pdf

_____ (2015b) Renewable energy in the water, energy and food nexus. Abu Dhabi: International Renewable Energy Agency. http://www.irena. org/DocumentDownloads/Publications/IRENA_Water_ Energy_Food_Nexus_2015.pdf

_____ (2016a) Boosting biofuels: Sustainable paths to greater energy security. Abu Dhabi: International Renewable Energy Agency. http://www.irena. org/DocumentDownloads/Publications/IRENA_Boosting Biofuels_2016.pdf

_____ (2016b) Renewable Energy Benefits: Measuring the Economics. Abu Dhabi: International Renewable Energy Agency. http://www.irena.org/ DocumentDownloads/Publications/IRENA_Measuringthe-Economics_2016.pdf

_____ (2016c) Innovation Outlook: Renewable Minigrids. Abu Dhabi: International Renewable Energy Agency. http://www.irena.org/DocumentDownloads/Publications/ IRENA_Innovation_Outlook_Minigrids_2016.pdf

_____ (2017) Planning for the renewable future: Longterm modelling and tools to expand variable renewable power in emerging economies. Abu Dhabi: International Renewable Energy Agency. http://www.irena.org/ DocumentDownloads/Publications/IRENA_Planning_ for_the_Renewable_Future_2017.pdf

Iriarte, Leire et al. (2015) Consistent cross-sectoral sustainability criteria and indicators. Deliverable D5.4 of the S2Biom project. Darmstadt, Madrid http://www. s2biom.eu/images/Publications/IINAS_2015_S2Biom_ D5_4_Sustainability_C_I_proposal_Main_report_30_ Mar.pdf

ISE et al. (2017) Agrophotovoltaics - Ressource-Efficient Land Use (APV-RESOLA). Freiburg: Fraunhofer-Institute for Solar Energy. http://www.agrophotovoltaik.de/ english/agrophotovoltaics/

ISO (2014) "Environmental management: Water footprint - Principles, requirements and guidelines". Online. (ISO 14046).Geneva: International Organization for Standardization.

https://www.iso.org/obp/ui/#iso:std:43263:en

Jaya, I. et al. (2014) "The potential of intercropping food crops and energy crop to improve productivity of a degraded agriculture land in arid tropics". Journal of Degraded and Mining Lands Management 1 (3): 111-116.

Jiang, Hong (2016) Taking Down the "Great Green Wall": The Science and Policy Discourse of Desertification and Its Control in China. In: Behnke, Roy & Mortimore, Michael (eds.) The End of Desertification? Berlin, Heidelberg: Springer Earth System Sciences: 513-536.

Jiang, Ying et al. (2015) "Integrating phytoremediation with biomass valorisation and critical element recovery: A UK contaminated land perspective". Biomass and Bioenergy 83: 328-339.

Jones, Nathan; Pejchar, Liba and Kiesecker, Joseph (2015) "The energy footprint: How oil, natural gas, and wind energy affect land for biodiversity and the flow of ecosystem services". BioScience 65 (3): 290-301.

JRC (2013) bioenergy and water. Report EUR 26160 EN. Luxembourg: Joint Research Centre, European Commission. http://waterfootprint.org/media/downloads/ Leenes-et-al-2013_1.pdf

JRC (2015a) Solid and gaseous bioenergy pathways: input values and GHG emissions. Version 1a. Report EUR 27215 EN. Brussels : Joint Research Institute, European Commission. http://dx.doi.org/10.2790/299090

JRC (2015b) Global food security 2030: Assessing trends with a view to guiding future EU policies. JRC Science and Policy Report JRC94867. Brussels: Joint Research Centre, European Commission. http://publications.jrc.ec.europa. eu/repository/bitstream/JRC94867/lbna27252enn.pdf

Jungers, Jacob et al. (2017) "Plant roots and GHG mitigation in native perennial bioenergy cropping systems". Global Change Biology Bioenergy 9: 326-338. Kadiyala, Akhil; Kommalapati, Raghava and Huque, Ziaul (2016a) "Characterization of the life cycle greenhouse gas emissions from wind electricity generation systems". International Journal of Energy and Environmental Engineering DOI 10.1007/s40095-016-0221-5.

_____ (2016b) "Quantification of the lifecycle greenhouse gas emissions from nuclear power generation systems". Energy 9: 863.

Kang, Shujiang et al. (2013) "Marginal Lands: Concept, Assessment and Management". Journal of Agricultural Science 5 (5): 129-139.

- Kartha, Sivan and Dooley, Kate (2016) "The risks of relying on tomorrow's 'negative emissions' to guide today's mitigation action". Working Paper 2016-08. Stockholm: Stockholm Environment Institute. www.sei-international. org/mediamanager/documents/Publications/Climate/ SEI-WP-2016-08-Negative-emissions.pdf
- Kato, Etsushi & Yamagata, Yoshiki (2014) BECCS capability of dedicated bioenergy crops under a future land-use scenario targeting net negative carbon emissions. Earth's Future 2: 421-439.
- Kaza, Nikhil and Curtis, Marie (2014) "The land use energy connection". Journal of Planning Literature 29 (4): 1–16.
- Kline, Keith et al. (2017) "Reconciling food security and bioenergy: priorities for action". Global Change Biology Bioenergy 9: 557-576.
- Klink, Dennis and Wolff, Franziska (2015) Sustainable land use and the private sector: recent trends. GLOBALANDS Issue Paper. Berlin: Oeko-Institut. http://globalands. ecologic.eu/sites/default/files/O%CC%88ko-Institut_ GLOBALANDS_Private%20sector%20CSR%20and%20 sust%20land%20use.pdf
- Kluts, Ingeborg et al. (2017) Sustainability constraints in determining European bioenergy potential: A review of existing studies and steps forward. Renewable and Sustainable Energy Reviews 69: 719-734.
- Koizumi, Tatsuji (2015) "Biofuels and food security". Renewable and Sustainable Energy Reviews 52: 829-841.
- Kreidenweis, Ulrich et al. (2016) Afforestation to mitigate climate change: impacts on food prices under consideration of albedo effects. Environmental Research Letters 11: 085001.
- Kreitler, Jason et al. (2015) Conservation Planning for Offsetting the Impacts of Development: A Case Study of Biodiversity and Renewable Energy in the Mojave Desert. PLoS ONE 10 (11): e0140226.
- Kust, German; Andreeva, Olga and Cowie, Annette (2016) :Land degradation neutrality: Concept development, practical applications and assessment". Journal of Environmental Management. http://dx.doi.org/10.1016/j. jenvman.2016.10.043
- Laborde, David (2011) "Assessing the Land Use Change Consequences of European Biofuel Policies: Final Report".

Washington, DC: International Food Policy Research Institute. http://trade.ec.europa.eu/doclib/ docs/2011/october/tradoc_148289.pdf

Lacey, Forrest et al. (2017) "Transient climate and ambient health impacts due to national solid fuel cookstove emissions". Proceedings of the National Academy of Sciences (early edition). Washington, DC. www.pnas.org/ cgi/doi/10.1073/pnas.1612430114

Lal, Rattan (2016) "Feeding 11 billion on 0.5 billion hectare of area under cereal crops". Food and Energy Security 5 (4): 239-251.

- Langeveld, Johannes et al. (2014) "Analysing the effect of biofuel expansion on land use in major producing countries: Evidence of increased multiple cropping". Biofuels Bioproducts and Biorefining. 8: 49-58.
- Langeveld, Johannes and Quist-Wessel, Foluke (2014) "Biofuel production in Brazil". In: Langeveld, H et al. (eds.) Biofuel cropping systems: Carbon, land and food. Routledge.
- Langholtz, Matthew et al. (2016) "Potential land competition between open-pond microalgae production and terrestrial dedicated feedstock supply systems in the U.S". Renewable Energy 93: 201-214.
- Lauren, Lieve et al. (2017) State of technology review: Algae bioenergy. Task 39. Bioenergy. http://www.ieabioenergy. com/wp-content/uploads/2017/02/IEA-Bioenergy-Algae-report-update-Final-template-20170131.pdf
- Leach, K.; Brooks, S. and Blyth, S. (2016) Potential threat to areas of biodiversity importance from current and emerging oil and gas activities in Africa. Cambridge, UK: UNEP World Conservation Monitoring Centre.
- https://www.unep-wcmc.org/system/dataset_file_ fields/files/000/000/394/original/African_threat_ mapping_270716.pdf?1470046140
- Ledec, George; Rapp, Kennan and Aiello, Roberto (2011) Greening the Wind: Environmental and Social Considerations for Wind Power Development. World Bank Studies. Washington, DC; World Bank. https:// openknowledge.worldbank.org/handle/10986/2388
- Lewandowski, Iris (2016) The Role of Perennial Biomass Crops in a Growing Bioeconomy. In: Barth, Susanne et al. (eds.) Perennial Biomass Crops for a Resource-Constrained World. Cham, Switzerland: Springer International: 3-14.
- Li, Kewen et al. (2015) Comparison of geothermal with solar and wind power generation systems. Renewable and Sustainable Energy Reviews 42: 1464–1474.
- Li, Zhihui et al. (2017) "An outlook on the biomass energy development out to 2100 in China". Computational Economics doi:10.1007/s10614-016-9644-6.
- Liu, Wei et al. (2016) "Sustainable bioenergy production with little carbon debt in the Loess Plateau of China". Biotechnol Biofuels 9: 161.

Louwen, Atse et al. (2016) "Re-assessment of net energy production and greenhouse gas emissions avoidance after 40 years of photovoltaics development". Nature Communications 7: 13728.

_____ (2017) "Comprehensive characterisation and analysis of PV module performance under real operating conditions". Progress in Photovoltaics 25 (3): 218–232.

Loos, Jaqueline et al. (2014) "Putting meaning back into 'sustainable intensification'. Frontiers in Ecology and the Environment 12 (6): 356-361.

Lo Piano, Samuele & Mayumi, Kozo (2017) "Toward an integrated assessment of the performance of photovoltaic power stations for electricity generation". Applied Energy (186) Part 2: 167–174.

Lovins, Amory (2011) "Renewable energy's 'footprint' myth". The Electricity Journal 24 (6): 40-47.

Lund, Peter et al. - eds. (2016) Advances in bioenergy: The sustainability challenge. Wiley.

Lynd, Lee et al. (2015) "Bioenergy and African transformation". Biotechnology for Biofuels 8: 18.

MacKay, David (2009) Sustainable energy - without the hot air. Cambridge, UK: UIT. http://www.inference.eng.cam. ac.uk/sustainable/book/tex/sewtha.pdf

Maltsoglou, Irini et al. (2015) "Combining bioenergy and food security: An approach and rapid appraisal to guide bioenergy policy formulation". Biomass and Bioenergy 79: 80-95.

Mao, Li-li et al. (2015) "Resource use efficiency, ecological intensification and sustainability of intercropping systems". Journal of Integrative Agriculture 14 (8): 1542-1550.

Martin, Fabio et al. (2016) "Prospects for Increasing Sugarcane and Bioethanol Production on Existing Crop Area in Brazil". BioScience 66 (4): 307-316.

Martín-Chivelet, Nuria (2016) "Photovoltaic potential and land-use estimation methodology". Energy 94: 233-242.

Mason, Michael et al (2015) "The Potential of CAM crops as a globally significant bioenergy resource: Moving from fuel or food to fuel and more food". Energy and Environmental Science 8: 2320-2329.

Mathioudakis, V. et al. (2017) "The water footprint of second-generation bioenergy: A comparison of biomass feedstocks and conversion techniques". Journal of Cleaner Production 148: 571-582.

Mbow, Cheikh et al. (2014a) Agroforestry solutions to address food security and climate change challenges in Africa. Current Opinion in Environmental Sustainability 6: 61-67.

Mbow, Cheikh et al. (2014b) "Achieving mitigation and adaptation to climate change through sustainable agroforestry practices in Africa". Current Opinion in Environmental Sustainability 6: 8-14. McCarl, B. and Schneider, U. (2001) "Greenhouse gas mitigation in U.S. agriculture and forestry". Science 294: 2481-2482.

McDonald, Robert et al. (2009) "Energy sprawl or energy efficiency: climate policy impacts on natural habitat for the United States of America. PLoS ONE 4 (8): e6802.

Meekhof, R; Tyner, W and Holland, F (1980) "United States agricultural policy and gasohol – a policy simulation. American Journal of Agricultural Economics 62: 408-415.

Mehmood, Muhammad et al. (2017) "Biomass production for bioenergy using marginal lands". Sustainable Production and Consumption 9: 3-21.

Meyer, Markus et al. (2016) "Making environmental assessments of biomass production systems comparable worldwide". Environmental Research Letters 11: 034005.

Mganga, K, Musimba, N and Nyariki, D (2015) "Combining Sustainable Land Management Technologies to Combat Land Degradation and Improve Rural Livelihoods in Semiarid Lands in Kenya". Environmental Management 56 (6): 1538-1548.

Midgley, Guy (2017) Synergies between combating climate change, and the conservation and sustainable use of biodiversity. Presentation at the 5th session of the Platform's Plenary (IPBES-5), March 7 -10, 2017, Bonn. http://www.ipbes.net/sites/default/files/downloads/pdf/ ipbes_5_midgley_final.pdf

Miller, Shelie (2010) "Minimizing Land Use and Nitrogen Intensity of Bioenergy". Environmental Science and Technolology 44: 3932-3939.

Minang, Peter et al. - eds. (2015) Climate-Smart Landscapes: Multifunctionality In Practice. Nairobi: World Agroforestry Centre. http://www.worldagroforestry.org/ sea/Publications/files/book/BK0179-14.pdf

Mirzabaev, Alisher et al. (2014) Bioenergy, food security and poverty reduction: Mitigating tradeoffs and promoting synergies along the Water-Energy-Food Security Nexus. Working Paper 135. Bonn: Center for Development Research. http://www.zef.de/uploads/ tx_zefportal/Publications/ZEF_WP_135_complete.pdf

Mirzabaev, Alisher et al. (2016) Global Drivers of Land Degradation and Improvement. In: Nkonya, Ephraim; Mirzabaev, Alisher & von Braun, Joachim (eds.) Economics of Land Degradation and Improvement – A Global Assessment for Sustainable Development. Heidelberg etc.: 167-195.

MIT (2015) The future of solar energy. Cambridge, MA: Massachusetts Institute of Technology. http:// energy.mit.edu/wp-content/uploads/2015/05/MITEI-The-Future-of-Solar-Energy.pdf

Mohammed, Y.; Bashir, N. and Mustafa, M. (2015) "Overuse of wood-based bioenergy in selected sub-Saharan Africa countries: review of unconstructive challenges and suggestions". Journal of Cleaner Production 96: 501-519. Monbiot, George (2004) "Feeding Cars, Not People". The Guardian. 22 November. http://www.monbiot. com/2004/11/23/feeding-cars-not-people/

Muratori, Matteo et al. (2016) "Global economic consequences of deploying bioenergy with carbon capture and storage (BECCS)". Environmental Research Letters 11: 095004.

Myers, Gregory (2015) "Next steps for the VGGT: Mandatory compliance or self-regulation. Paper for the World Bank 2015 Land and Poverty Conference, 23-26 March. Washington, DC. https://www.conftool.com/ landandpoverty2015/index.php/Myers-771-771_paper. docx?page=downloadPaper&filename=Myers-771-771_ paper.docx&form_id=771

Nabel, Moritz et al. (2016) "Energizing marginal soils - The establishment of the energy crop Sida hermaphrodita as dependent on digestate fertilization, NPK, and legume intercropping". Biomass and Bioenergy 87: 9-16.

Natarajan, Karthikeyan et al. (2015) "Biomass Resource Assessment and Existing Biomass Use in the Madhya Pradesh, Maharashtra, and Tamil Nadu States of India". Challenges 6 (1): 158-172.

Natarajan, Karthikeyan et al. (2016) "New methodological approach for biomass resource assessment in India using GIS application and land use/land cover (LULC) maps". Renewable and Sustainable Energy Reviews 63: 256-268.

Ni, Yuanming et al. (2016) "The global potential for carbon capture and storage from forestry". Carbon Balance Management 11: 3.

Niblick, Briana and Landis, Amy (2016) "Assessing renewable energy potential on United States marginal and contaminated sites". Renewable and Sustainable Energy Reviews 60: 489-497.

Nijsen, Michiel et al. (2012) "An evaluation of the global potential of bioenergy production on degraded lands". Global Change Biology Bioenergy 4: 130-147.

Nkonya, Ephraim; Mirzabaev, Alisher & von Braun, Joachim - eds. (2016) Economics of Land Degradation and Improvement – A Global Assessment for Sustainable Development. Heidelberg etc.: Springer http://link.springer.com/content/ pdf/10.1007%2F978-3-319-19168-3.pdf

NRC (2012) Induced Seismicity Potential in Energy Technologies. Washington, DC: National Research Council of the National Academies.

Obermeyer, Brian et al. (2011) "Development by design: Mitigating wind development's impacts on wildlife in Kansas. PLoS ONE 6 (10): e26698.

OECD (2015) "The water-energy-food-nexus: The imperative of policy coherence for sustainable development". Coherence for Development Issue 6. Paris: Organisation for Economic Co-operation and Development. https://www.oecd.org/pcd/Coherence%20 for%20Development_December_2015_WEB.pdf

_____ (2016) Better Policies for sustainable development 2016: A new framework for policy coherence. Paris: Organisation for Economic Cooperation and Development. http://dx.doi. org/10.1787/9789264256996-en

Olsson, Olle et al. (2016) Cascading of woody biomass: Definitions, policies and effects on international trade. Task 40. IEA Bioenergy. http://task40.ieabioenergy.com/ wp-content/uploads/2013/09/t40-cascading-2016.pdf

Ong, Sean et al. (2013) Land-use requirements for solar power plants in the United States. Technical Report NREL/TP-6A20-56290. Golden, Colorado: National Renewable Energy Laboratory. www.nrel.gov/docs/ fy13osti/56290.pdf

Orr, Barron et al. (2017) Scientific Conceptual Framework for Land Degradation Neutrality (LDN). A Report of the Science-Policy Interface. Bonn: United Nations Convention to Combat Desertification. Bonn http:// www2.unccd.int/sites/default/files/documents/LDN%20 Scientific%20Conceptual%20Framework_FINAL.pdf

Osseweijer, Patricia et al. (2015) "Bioenergy and food security". In: Souza, Glaucia et al. (eds.) Bioenergy and Sustainability: Bridging the Gaps. Sao Paolo: Scientific Committee on Problems of the Environment (SCOPE): 90-136.

OTA (1980) Energy from biological processes. Washington, DC: Office of Technology Assessment, United States Congress. www.princeton.edu/~ota/ disk3/1980/8008/8008.PDF

OTA (1993) Potential Environmental Impacts of Bioenergy Crop Production. Washington, DC: Office of Technology Assessment, US Congress. http://www.princeton. edu/~ota/disk1/1993/9337/9337.PDF

Otto, Martina; Berndes, Göran and Fritsche, Uwe (2011) "The bioenergy and water nexus". Biofuels Bioproducts and Biorefining 5 (4): 343-346.

Palmer, Helen (2016) "Africa's Great Green Wall is making progress on two fronts". Science, Tech and Environment. 2 May. https://www.pri.org/stories/2016-05-02/africasgreat-green-wall-making-progress-two-fronts

Pandey, Vimal; Pandey, Deep and Singh, Nandita (2016) "Sustainable phytoremediation based on naturally colonizing and economically valuable plants". Journal of Cleaner Production 86: 37-39.

Pang, Mingyue et al. (2017) Trade-off between carbon reduction benefits and ecological costs of biomass-based power plants with carbon capture and storage (CCS) in China. Journal of Cleaner Production 144: 279-286

Parish, Esther et al. (2013) "A multi-scale comparison of environmental effects from gasoline and ethanol production". Environmental Management 51 (2): 307-338. Patel, Beena; Gami, Bharat & Patel, Pankaj (2017) Carbon Sequestration by Bamboo Farming on Marginal Land and Sustainable Use of Wood Waste for Bioenergy: Case Studies from Abellon Clean Energy. In: Pandey, K. et al. (eds.) Wood is Good. Singapore: Springer Nature: 451-467.

Persson, Martin (2015) "The impact of biofuel demand on agricultural commodity prices: a systematic review". WIREs Energy Environ. 4 (5): 410-428.

Pidlisnyuk, Valentina et al. (2016) "Preliminary results on growing second generation biofuel crop Miscanthus X Giganteus at the polluted military site in Ukraine". Nova Biotechnologica et Chimica 15-1: 77-84.

Pogson, Mark; Hastings, Astley and Smith, Pete (2013) "How does bioenergy compare with other land-based renewable energy sources globally?" Global Change Biology Bioenergy 5: 513-524.

Popp, Alexander et al. (2011) "The economic potential of bioenergy for climate change mitigation with special attention given to implications for the land system". Environmental Research Letters. 6: 034017.

Pulighe, Giuseppe et al. (2016) "Assessment of the Agronomic Feasibility of Bioenergy Crop Cultivation on Marginal and Polluted Land: A GIS-Based Suitability Study from the Sulcis Area, Italy". Energy 9: 895.

Putti, Venkata et al. (2015) The state of the global clean and improved cooking sector. ESMAP Technical Report 007/15. Energy Sector Management Assistance Program (ESMAP), World Bank, and Global Alliance for Clean Cookstoves. Washington, DC: World Bank. https://openknowledge.worldbank.org/bitstream/ handle/10986/21878/96499.pdf

Radwanska, Katarzyna et al. (2016) "Possibilities of using perennial energy crops in reclamation of degraded land". Economic and Regional Studies 9 (4): 70-85.

Rahman, Syed et al. (2017) "Finding alternatives to swidden agriculture: does agroforestry improve livelihood options and reduce pressure on existing forest?" Agroforestry Systems 91: 185.

Rajagopal, Deepak (2016) "On mitigating emissions leakage under biofuel policies". Global Change Biology: Bioenergy 8: 471-480.

Ramirez, Andrea et al. (2014) "Sustainability assessment of the large implementation of Carbon Capture and Storage in OECD Europe". Energy Procedia 63: 7421-7428.

Rauner, Sebastian; Eichhorn, Marcus and Thrän, Daniela (2016) "The spatial dimension of the power system: Investigating hot spots of Smart Renewable Power Provision. Applied Energy 184: 1038–1050.

Ravi, Sujith et al. (2016) "Colocation opportunities for large solar infrastructures and agriculture in drylands". Applied Energy 165: 383-392.

REN21 (2016) Renewables 2016: Global status report. Paris: Renewable Energy Network for the 21st Century. www.ren21.net/wp-content/uploads/2016/10/REN21_ GSR2016_FullReport_en_11.pdf

Rockström, Johan et al. (2017) "Sustainable intensification of agriculture for human prosperity and global sustainability". Ambio 46: 4-17.

Robledo-Abad, Carmenza et al. (2017) "Bioenergy production and sustainable development: science base for policymaking remains limited". Global Change Biology: Bioenergy 9: 541-556.

Rosillo-Calle, Frank and Johnson, Francis (2010) Food versus fuel: an informed introduction to biofuels. London: ZED Books Ltd.

Rossi, Andrea - ed. (2012) Good environmental practices in bioenergy feedstock production - making bioenergy work for climate and food security. Working Paper No. 49. Environment and Natural Resources Management. Rome: Food and Agriculture Organization of the United Nations. http://www.fao.org/3/a-i2596e.pdf

Rubežius, Mantas; Venslauskas, Kestutis and Kidikas, Žygimantas (2016) "Herbaceous energy crops for cleaning of soils contaminated by petroleum hydrocarbons". Agricultural Engineering, Research Papers 48: 1-5.

Rulli, Maria et al. (2016) "The water-land-food nexus of first-generation biofuels". Nature Scientific Reports 6: 22521.

Syahrinudin (2005) The potential of oil palm and forest plantations for carbon sequestration on degraded land in Indonesia. Ecology and Development Series No. 28. Göttingen. http://www.zef.de/fileadmin/webfiles/ downloads/zefc_ecology_development/ecol_dev_28_ text.pdf

Sapp. M. (2016) "Argentine biodiesel production to hot record 2.7 million tons in 2016". Biofuels Digest.
28 December. http://www.biofuelsdigest.com/ bdigest/2016/12/28/argentine-biodiesel-production-tohit-record-2-7-million-tons-in-2016/

Sanchez, Javier; Curt, Dolores and Fernández, Jesus (2017) "Approach to the potential production of giant reed in surplus saline lands of Spain". Global Change Biology: Bioenergy 9: 105-118.

Sanches-Pereira, Alessandro; Tudeschini, Luís & Coelho, Suani (2016) "Evolution of the Brazilian residential carbon footprint based on direct energy consumption". Renewable and Sustainable Energy Reviews 54: 184-201.

Sands, Ronald and Leimbach, Marian (2003) "Modeling agriculture and land use in an integrated assessment framework". Climatic Change 56 (1): 185-210.

Santangeli, Andrea et al. (2016) "Synergies and trade-offs between renewable energy expansion and biodiversity conservation - a cross-national multi-factor analysis". Global Change Biology Bioenergy 8: 1191-1200. Santos, Taciana et al. (2016) "Potential for biofuels from the biomass of prickly pear cladodes: Challenges for bioethanol and biogas production in dry areas". Biomass and Bioenergy 85: 215-222.

Schebek, Liselotte et al. (2016) "Governance options for mitigation of indirect land use change: iLUC (GoViLa)". Synthesis Report. Darmstadt: Technical University Darmstadt.

www.govila.tu-darmstadt.de/media/govila/ publikationen_4/Synthesis_Report_GoViLa.pdf

Scherer, Laura and Pfister, Stephan (2016) "Global water footprint assessment of hydropower". Renewable Energy 99: 711-720.

Schweers, Wilko et al. (2011) "Identification of potential areas for biomass production in China: Discussion of a recent approach and future challenges". Biomass and Bioenergy 35 (5): 2268-2279.

Sedano, F et al. (2016) "The impact of charcoal production on forest degradation: a case study in Tete, Mozambique". Environmental Research Letters 11: 094020.

Sharma, Navin et al. (2016) "Bioenergy from agroforestry can lead to improved food security, climate change, soil quality, and rural development". Food and Energy Security 5 (3): 165-183.

Sims, Ralph et al. (2011) "Integration of Renewable Energy into Present and Future Energy Systems". In: Edenhofer, Ottmar et al. (eds.) IPCC Special Report on Renewable Energy Sources and Climate Change Mitigation.
Cambridge, United Kingdom and New York, NY: Cambridge University Press: 609 – 705.

Sims, Ralph et al. (2015) Opportunities For Agri-Food Chains To Become Energy-Smart. Rome: FAO, USAID etc. http://www.fao.org/3/a-i5125e.pdf

Sinha, Anjan (2013) "Reclamation of mining degraded land by introduction of some under exploited plants in Raniganj and Barjora coal field of West Bengal, India". Plant Sciences Feed 3 (10): 109-116.

Singh, Bhawna et al. (2015) "Material use for electricity generation with carbon dioxide capture and storage: Extending life cycle analysis indices for material accounting". Resources, Conservation and Recycling 100: 49–57.

Sioshansi, Ramteen and Denholm, Paul (2012) Transmission benefits of co-locating concentrating solar power and wind. NREL/TP-6A20-53291. Golden, Colorado: National Renewable Energy Laboratory. http:// www.nrel.gov/docs/fy12osti/53291.pdf

Sioshansi, Ramteen and Denholm, Paul (2013) "Benefits of co-locating concentrating solar power and wind". IEEE Transactions on Sustainable Energy 4 (4): 877-885.

Skeer, Jeffrey and Nakada, Shunichi (2016) "Potential for biomass and biofuel through sustainable intensification of agriculture and reduction of food losses and waste". Natural Resources 7: 23-27. Skousen, Jeff and Zipper, Carl (2014) "Post-mining policies and practices in the Eastern USA coal region". International Journal of Coal Science and Technology 1 (2): 135-151.

Smil. Vaclav (2008) Energy in Nature and Society: General Energetics of Complex Systems. Cambridge, MA: MIT Press.

Smith, Pete et al. (2016) "Biophysical and economic limits to negative CO2 emissions". Nature Climate Change 6 (1): 42-50.

Smith, Alex et al. (2017) "Measuring sustainable intensification in smallholder agroecosystems: A review". Global Food Security 12: 127-138.

Sola, Phosiso et al. (2016) "Links between energy access and food security in sub Saharan Africa: an exploratory review". Food Security 8 (3): 635-642.

Sola, Phosiso et al. (2017) "The environmental, socioeconomic, and health impacts of woodfuel value chains in Sub-Saharan Africa: a systematic map". Environmental Evidence 6: 4.

Souza, Glaucia et al. - eds. (2015) Bioenergy and Sustainability: Bridging the Gaps. Report. Sao Paolo: Scientific Committee on Problems of the Environment (SCOPE).

http://bioenfapesp.org/scopebioenergy/images/chapters/ bioenergy_sustainability_scope.pdf

Stafford, William et al. (2017) The economics of landscape restoration: Benefits of controlling bush encroachment and invasive plant species in South Africa and Namibia. Ecosystem Services (in press - available online 6 Jan 2017) http://dx.doi.org/10.1016/j.ecoser.2016.11.021

STAP (2015) Optimizing the global environmental benefits of transport biofuels. A STAP Advisory Document. Washington, DC.: Scientific and Technical Advisory Panel of the Global Environment Facility. http://www.stapgef. org/sites/default/files/publications/Biofuels_March13_ final.pdf

Stavi, Igor & Lal, Rattan (2015) Achieving Zero Net Land Degradation: Challenges and opportunities. Journal of Arid Environments 112: 44-51

Steinbuks, Jevgenijs and Hertel, Thomas (2013) "Energy prices will play an important role in determining global land use in the twenty first century". Environmental Research Letters 8 (1): 014014.

Strapasson, Alexandre (2015) "The limits of bioenergy: A complex systems approach to land use dynamics and constraints". PhD Thesis. Faculty of Natural Sciences, Centre for Environmental Policy. London: Imperial College London. https://spiral.imperial.ac.uk:8443/ bitstream/10044/1/19269/3/Strapasson-AB-2015-PhD-Thesis.pdf

- Strengers, Bart et al. (2016) Greenhouse gas impact of bioenergy pathways. PBL Netherlands Environmental Assessment Agency study for International Renewable Energy Agency. The Hague: PBL Publishers. www. pbl.nl/sites/default/files/cms/publicaties/pbl-2016greenhousegas-impact-of-bioenergy-pathways-1907. pdf
- Syahrinudin (2005) "The potential of oil palm and forest plantations for carbon sequestration on degraded land in Indonesia". Ecology and Development Series No. 28. Göttingen: Cuvillier Verlag. http://www.zef.de/fileadmin/ webfiles/downloads/zefc_ecology_development/ecol_ dev_28_text.pdf
- Thiffault, Evelyne et al. eds. (2016) Mobilisation of forest bioenergy in the boreal and temperate biomes. Academic Press.
- Thonemann, Nils and Schumann, Matthias (2017) "Environmental impacts of wood-based products under consideration of cascade utilization: A systematic literature review". Journal of Cleaner Production doi: 10.1016/j.jclepro.2016.12.069.
- Thrän, Daniela and Fritsche, Uwe (2016) "Standards for biobased fuels and resources: Status and need". In: IEA Bioenergy Conference 2015 Proceedings: 148–158.
- Tidåker, Pernilla et al. (2014) "Rotational grass/clover for biogas integrated with grain production: A life cycle perspective". Agricultural Systems 129: 133-14.
- Tomei, Julia and Helliwell, Richard (2016) "Food versus fuel? Going beyond biofuels". Land Use Policy 56: 320-326.
- Trainor, Anne; McDonald, Robert and Fargione, Joseph (2016) "Energy sprawl is the largest driver of land use change in United States". PLOS One. http://dx.doi. org/10.1371/journal.pone.0162269
- Tuller, Harry (2017) "Solar to fuels conversion technologies: a perspective". Materials for Renewable and Sustainable Energy 6: 3.
- Uihlein, Andreas (2016) Life cycle assessment of ocean energy technologies". International Journal of Life Cycle Assessment 21 (10): 1425-1437.
- UN (2015) Transforming Our World: The 2030 Agenda for Sustainable Development. Resolution A/RES/70/1: Resolution adopted by the UN General Assembly on 25 September 2015, 17th Session. New York: United Nations. http://www.un.org/ga/search/view_doc. asp?symbol=A/RES/70/1&Lang=E
- UNCCD (2015) Fuel for Life: Securing the land-energy nexus. Bonn: United Nations Convention to Combat Desertification. http://www2.unccd.int/sites/default/files/ documents/2015_Energy2_ENG_1.pdf
- _____ (2016) The Great Green Wall: Hope for the Sahara and the Sahel. Bonn: United Nations Convention to Combat Desertification. http://www2.unccd. int/sites/default/files/documents/26042016_GGW_ ENG.pdf

- UNCTAD (2014) Least developed countries report 2014: Growth with structural transformation. A post-2015 development agenda. UNCTAD/LDC/2014. Geneva: United Nations Conference on Trade and Development. http://unctad.org/en/PublicationsLibrary/ldc2014_en.pdf
- _____ (2016) Second-Generation Biofuel Markets: State of Play, Trade and Developing Country Perspectives. Geneva: United Nations Conference on Trade and Development. http://unctad.org/en/ PublicationsLibrary/ditcted2015d8_en.pdf
- UN-Energy (2007) Sustainable bioenergy: A Framework for decision makers. New York: UN-Energy. ftp://ftp.fao. org/docrep/fao/010/a1094e/a1094e00.pdf
- UNEP (2011) Environmental assessment of Ogoniland. Nairobi: United Nations Environment Programme. http:// postconflict.unep.ch/publications/OEA/UNEP_OEA.pdf
- _____ (2014) Bioenergy and Water: Developing strategic priorities for sustainable outcomes. International Bioenergy and Water Workshop February 20-21, 2014. United Nations Environment Programme. Paris http://www.ieabioenergytask43.org/workshopdocuments/
- _____ (2016) The Emissions Gap Report 2016: A UNEP synthesis report. Nairobi: United Nations Environment Programme. http://wedocs.unep.org/ bitstream/handle/20.500.11822/10016/emission_gap_ report_2016.pdf
- _____ (2016) Green energy choices: The benefits, risks and trade-offs of low-carbon technologies for electricity production". Paris: United Nations Environment Programme.
- http://apps.unep.org/publications/index.php?option=com_ pub&task=download&file=012131_en
- UNEP-FI (2017) The principles for positive impacts finance - A common framework to finance the Sustainable Development Goals. Geneva: United Nations Environment Finance Initiative. http://www.unepfi.org/wordpress/ wp-content/uploads/2017/01/POSITIVE-IMPACT-PRINCIPLES-AW-WEB.pdf
- UNEP, OEKO & IEA Bio (2011) The Bioenergy and Water Nexus - Full Report. Paris: United Nations Environment Programme, Oeko-Institut & IEA Bioenergy Task 43. http://www.iinas.org/tl_files/iinas/downloads/bio/ oeko/2011_bio-water_report.pdf
- UNFSS (2014a) Voluntary sustainability standards: Today's landscape of issues and initiatives to achieve public policy objectives. Part 1: Issues. Geneva: United Nations Forum on Sustainability Standards. https://unfss.files.wordpress. com/2012/05/unfss-report-issues-1_draft_lores.pdf
- _____ (2014b) Voluntary sustainability standards today's landscape of issues and initiatives to achieve public policy objectives. Part 2: Initiatives. Geneva: United Nations Forum on Sustainability Standards. http:// unfss.files.wordpress.com/2012/05/unfss-reportinitiatives-2_draft_lores.pdf

- UNSD (2016) "Report of the Inter-agency and Expert Group on Sustainable Development Goal Indicators". Fortyeighth session, Economic and Social Council. New York: United Nations Statistical Division. https://unstats.un.org/ unsd/statcom/48th-session/documents/2017-2-IAEG-SDGs-E.pdf
- 2017) "Work plans for Tier III Indicators". New York: United Nations Statistical Division. https://unstats. un.org/unsd/statcom/48th-session/documents/BG-2017-3a-Tier-III-Work-Plans-E.pdf
- USDA (2017) dedicated energy crops and competition for agricultural land. Economic Research Report No. ERR-223. Washington, DC: United States Department of Agriculture. https://www.ers.usda.gov/webdocs/ publications/81903/err-223.pdf?v=42738
- USDOE (2017) 2016 billion-ton report: Advancing domestic resources for a thriving bioeconomy Volume 2: Environmental Sustainability Effects of Select Scenarios from Volume 1. Washington, DC: United States Department of Energy. https://energy.gov/eere/ bioenergy/downloads/2016-billion-ton-report-volume-2-environmental-sustainability-effects
- USEPA (2016) Hydraulic fracturing for oil and gas: Impacts from the hydraulic fracturing water cycle on drinking water resources in the United States (Final Report). EPA/600/R-16/236F. Washington, DC: U.S. Environmental Protection Agency.
- Valin, Hugo et al. (2015) "The land use change impact of biofuels consumed in the EU: Quantification of area and greenhouse gas impacts". Study of Ecofys, IIASA and E4tech for EC DG ENER. Utrech.t . https://ec.europa. eu/energy/sites/ener/files/documents/Final%20Report_ GLOBIOM_publication.pdf
- van Dam, Jinke et al. (2008) "Overview of recent developments in sustainable biomass certification". Biomass and Bioenergy 32 (8): 749–780.
- van Dam, Jinke (2009) "Sustainability of bioenergy chains: the result is in the details". PhD Thesis, Utrecht University. http://igitur-archive.library.uu.nl/ dissertations/2009-0504-200337/dam.pdf
- van Dam, Jinke; Junginger, Martin and Faaij, Andre (2010) "From the global efforts on certification of bioenergy towards an integrated approach based on sustainable land use planning". Renewable and Sustainable Energy Reviews 14 (9): 2445-2472
- van Dam, Jinke (2015) "Inventory trends sustainability of biomass for various end-uses". Study commissioned by the Dutch Commission Corbey. www.corbey. nl/includes/ download.asp?mediald=338&md 5=1F6AB8AABBC73AEA6149A0648AE59E34
- van Dam, Jinke (2017) The charcoal transition: greening the charcoal value chain to mitigate climate change and improve local livelihoods. Rome: Food and Agriculture Organization of the United Nations. www.fao.org/3/ai6935e.pdf

- van Loon, Tijmen (2017) "Restoring degraded land on the bioenergy potential from the Bonn Challenge pledges in Sub-Saharan Africa". Thesis prepared in collaboration with International Renewable Energy Agency, Utrecht University.
- Vaughan, Naomi & Gough, Clair (2016) "Expert assessment concludes negative emissions scenarios may not deliver". Environmental Research Letters 11: 095003.
- Verheyen, K et al. (2014) "Potential of short rotation coppice plantations to reinforce functional biodiversity in agricultural landscapes". Biomass and Bioenergy 67: 435-442.
- Verstegen, Judith et al. (2016) "What can and can't we say about indirect land-use change in Brazil using an integrated economic – land-use change model?" Global Change Biology: Bioenergy 8: 561-578.
- Walsh, Michael et al. (2016) "Algal food and fuel coproduction can mitigate greenhouse gas emissions while improving land and water-use efficiency". Environmental Research Letters 11: 114006.
- Wang, Chao, and Mu, Dong (2014) "An LCA study of an electrical coal supply chain". Journal of Industrial Engineering and Management 7: 311-335.
- Wang, Shifeng and Wang, Sicong (2015) "Impacts of wind energy on environment: A review". Renewable and Sustainable Energy Reviews 49: 437-443.
- Wani, Suhas et al. (2012) "Carbon sequestration and land rehabilitation through Jatropha curcas (L.) plantation in degraded lands". Agriculture, Ecosystems and Environment 161: 112– 120.
- Watkins, David et al. (2015) "Bioenergy development policy and practice must recognize potential hydrologic impacts: Lessons from the Americas". Environmental Management 56 (6): 1295–1314.
- WBGU (2009) World in transition: Future bioenergy and sustainable land use. London and Sterling, Virginia: German Advisory Council on Global Change. http://www. wbgu.de/fileadmin/user_upload/wbgu.de/ templates/ dateien/veroeffentlichungen/ hauptgutachten/jg2008/ wbgu_jg2008_en.pdf
- Weidema, Bo (2017) "In Search of a Consistent Solution to Allocation of Joint Production". Journal of Industrial Ecology (published online 8 March 2017) DOI: 10.1111/ jiec.12571.
- Weigelt, Jes and Müller, Alexander (2016) "Governing land restoration: Four hypotheses. In: Chabay, Ilan; Frick, Martin and Helgeson, Jennifer (eds.) Land restoration: reclaiming landscapes for a sustainable future. Academic Press: xix–xxii.

Wicke, Birka (2011) "Bioenergy production on degraded and marginal land - Assessing its potentials, economic performance and environmental impacts for different settings and geographical scales". PhD Thesis. Utrecht University. http://igitur-archive.library.uu.nl/ dissertations/2011-0412-200703/wicke.pdf

Wicke, Birka et al. (2012) "Indirect land use change: review of existing models and strategies for mitigation". Biofuels 3 (1): 87-100.

Wicke, Birka et al. (2015) "ILUC Prevention Strategies for Sustainable Biofuels: Synthesis report from the ILUC Prevention project". Faculty of Geosciences, Utrecht University. www.pannoniaethanol.com/Uploads/ Studies/utrecht-synthesis-report_iluc-preventionpublished-13-1-15.pdf

Wiegmann, Kirsten; Hennenberg, Klaus and Fritsche, Uwe (2008) "Degraded Land and Sustainable Bioenergy Feedstock Production". Issue Paper for the Joint International Workshop on High Nature Value Criteria and Potential for Sustainable Use of Degraded Lands, 30 June to 1 July 1 at UNEP, Paris. Darmstadt: Oeko-Institut. http://www.bioenergywiki.net/images/4/43/ OEKO_%282008%29_Issue_Paper_Degraded_Land_ Paris_Workshop_final.pdf

Williamson, Phil (2016) "Scrutinize CO2 removal methods". Nature 530: 153-155.

Wollenberg, Eva et al. (2016) "Reducing emissions from agriculture to meet the 2°C target". Global Change Biology 22 (12): 3859-3864.

Woods, Jeremy et al. (2015) Land and Bioenergy. In: Souza, Glaucia et al. (eds.) Bioenergy & Sustainability: Bridging the Gaps. SCOPE report. Sao Paulo http://bioenfapesp. org/scopebioenergy/ images/chapters/bioenergy_ sustainability_scope.pdf

World Bank (2015) "Environmental, health and safety guidelines for wind energy". Washington, DC: World Bank Group. http://documents.worldbank.org/ curated/ en/498831479463882556 / pdf/110346-WP-FINAL-Aug-2015- Wind-Energy- EHS-Guideline-PUBLIC.pdf

_____ (2016) "Environmental, health and safety guidelines: Annual crop production". Washington, DC: World Bank Group. http://www.ifc.org/wps/ wcm/connect/c6f002 804c3c4596bb44bfd8bd2c3114/ Annual+Crop+Production+EHS+G uidelines_2016+FINAL. pdf?MOD=AJPERES

_____ (2017) Enabling the business of agriculture 2017. Washington, DC: World Bank. http://eba.worldbank. org/~/media/WBG/AgriBusiness/Documents/ Reports/2017/EBA2017-Report.pdf?la=en

Wu, Grace; Torn, Margaret and Williams, James (2015) "incorporating land-use requirements and environmental constraints in low-carbon electricity planning for California. Environmental Science & Technology 49: 2013-2021. WWF-UK (2015) A global assessment of extractive activity within natural World Heritage Sites. London: World Wide Fund for Nature. http://assets.wwf.org.uk/downloads/a_ global_assessment_of_extractives_activity_within_ natural_whsfinal_.pdf

Xiao, Wu; Hu, Zhenqi and Fu, Yanhua (2014) "Zoning of land reclamation in coal mining area and new progresses for the past 10 years". International Journal of Coal Science and Technology 1 (2): 177-183.

Xue, Shuai et al. (2016) "Assessment of the production potentials of Miscanthus on marginal land in China". Renewable and Sustainable Energy Reviews 54: 932-943.

Zhang, Xun et al. (2017) "Switchgrass-based bioethanol productivity and potential environmental impact from marginal lands in China". Energy 10: 260.

Additional reference:

Creutzig, Felix et al. (2015) "Bioenergy and climate change mitigation: an assessment". Global Change Biology: Bioenergy 7 (5): 916-944

GLOBAL LAND OUTLOOK WORKING PAPER



United Nations Convention to Combat Desertification

